Dey, Somdip ORCID:

https://orcid.org/0000-0001-6161-4637, Saha, Suman, Singh, Amit Kumar and McDonald-Maier, Klaus (2022) SmartNoshWaste: Using Blockchain, Machine Learning, Cloud Computing and QR Code to Reduce Food Waste in Decentralized Web 3.0 Enabled Smart Cities. Smart Cities.

Downloaded from: http://ray.yorksj.ac.uk/id/eprint/8587/

The version presented here may differ from the published version or version of record. If you intend to cite from the work you are advised to consult the publisher's version: https://doi.org/10.3390/smartcities5010011

Research at York St John (RaY) is an institutional repository. It supports the principles of open access by making the research outputs of the University available in digital form. Copyright of the items stored in RaY reside with the authors and/or other copyright owners. Users may access full text items free of charge, and may download a copy for private study or non-commercial research. For further reuse terms, see licence terms governing individual outputs. Institutional Repository Policy Statement

# RaY

Research at the University of York St John

For more information please contact RaY at <a href="mailto:ray@yorksj.ac.uk">ray@yorksj.ac.uk</a>





Article

# SmartNoshWaste: Using Blockchain, Machine Learning, Cloud Computing and QR Code to Reduce Food Waste in Decentralized Web 3.0 Enabled Smart Cities

Somdip Dey 1,2,\*,† , Suman Saha 2, Amit Kumar Singh 1 and Klaus McDonald-Maier 10

- School of Computer Science and Electronic Engineering, University of Essex, Colchester CO4 3SQ, UK; a.k.singh@essex.ac.uk (A.K.S.); kdm@essex.ac.uk (K.M.-M.)
- <sup>2</sup> Nosh Technologies, Colchester CO4 3SL, UK; suman.saha@nosh.tech
- Correspondence: somdip.dey@essex.ac.uk or dey@nosh.tech
- † Current address: Wivenhoe Park, University of Essex, Colchester CO4 3SQ, UK.

**Abstract:** Food waste is an important social and environmental issue that the current society faces, where one third of the total food produced is wasted or lost every year while more than 820 million people around the world do not have access to adequate food. However, as we move towards a decentralized Web 3.0 enabled smart city, we can utilize cutting edge technologies such as blockchain, artificial intelligence, cloud computing and many more to reduce food waste in different phases of the supply chain. In this paper, we propose SmartNoshWaste—a blockchain based multi-layered framework utilizing cloud computing, QR code and reinforcement learning to reduce food waste. We also evaluate SmartNoshWaste on real world food data collected from the nosh app to show the efficacy of the proposed framework and we are able to reduce food waste by 9.46% in comparison to the originally collected food data based on the experimental evaluation.

**Keywords:** food production; supply chain; blockchain; qr code; machine learning; food security; food waste; sustainability; reinforcement learning; agriculture



Citation: Dey, S.; Saha, S.; Singh, A.K.; McDonald-Maier, K. SmartNoshWaste: Using Blockchain, Machine Learning, Cloud Computing and QR Code to Reduce Food Waste in Decentralized Web 3.0 Enabled Smart Cities. Smart Cities 2022, 5, 162–176. https://doi.org/10.3390/ smartcities5010011

Academic Editor: Renita Murimi

Received: 25 December 2021 Accepted: 12 February 2022 Published: 14 February 2022

**Publisher's Note:** MDPI stays neutral with regard to jurisdictional claims in published maps and institutional affiliations



Copyright: © 2022 by the authors. Licensee MDPI, Basel, Switzerland. This article is an open access article distributed under the terms and conditions of the Creative Commons Attribution (CC BY) license (https://creativecommons.org/licenses/by/4.0/).

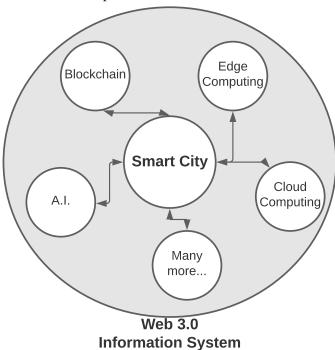
# 1. Introduction

Smart cities are often visualized as consortium of technologies including sensors, computing systems and services, across many scales that are connected through multiple networks which provide continuous data regarding the activities of people and objects including devices, buildings, and assets in terms of the flow of decisions about the physical, operational, and social form of the city [1]. On the other hand, as we move towards Web 3.0 with focus on decentralized semantic web [2,3], it is unavoidable to imagine smart cities of the future without decentralized Web 3.0 as the underlying information system.

Figure 1 shows the diagrammatic representation of a smart city utilizing Web 3.0 information system along with other technologies such as Blockchain, Artificial Intelligence (A.I. or simply, AI) Cloud Computing, Edge Computing, and many more, to feed information from each other to optimize the efficiency of city operations and services and connect to the citizens [4]. The key goals of information flow within the smart cities could include a plethora of activities including managing traffic and transportation systems, power plants, utilities, water supply networks, waste, crime detection, information systems, schools, libraries, hospitals, and other community services.

On the other hand, one of the most important issues that the modern society faces today is food wastage, which is both a social issue and an environmental one [5–7]. Every year one third of total food produced, which weighs approximately 1.3 billion tonnes and is equivalent to \$2.6 trillion, is lost or wasted. However, more than 820 million people around the globe doesn't have access to proper nutritious meal [6]. Moreover, food waste and loss contributes to almost 6% of the total greenhouse gas emissions around the globe, leading to

detriment of the environment as well [7]. That being said, the supporting technologies of a Web 3.0 enabled smart city could be the enabler of reducing food waste and to build a more sustainable planet.



**Figure 1.** Representational diagram of a smart city using technologies such as Blockchain, Artificial Intelligence (A.I.), Cloud and Edge Computing and many more within the Web 3.0 information system.

Several studies [8–12] have been proposed over the years to utilize blockchain and other technologies such as QR code in conjunction to digitize food supply chain data. Moreover, studies [13,14] using blockchain to raise awareness of food waste are also being proposed. However, none of the published studies use blockchain, QR code, cloud computing, and machine learning in conjunction to develop a framework that could reduce food waste.

To reduce food waste, we propose *SmartNoshWaste*—a Blockchain based multi-layered framework utilizing machine learning (more specifically reinforcement learning), cloud computing and QR code in a decentralized Web 3.0 enabled smart city. Blockchain is an excellent technology to digitize and decentralize food supply chain data, whereas, QR code [15,16] could be utilized in concurrence to make the digitized data more accessible to consumers, especially via smartphones. We have chosen cloud computing [17,18] for the framework to improve the speed of computation to provide a seamless user experience in validating and accessing the data. Also, cloud computing improves maintainability of software development as the changes in the software could be easily pushed on to the server for it to effect. On the other hand, machine learning being a sub field of AI, where the computing machine improves automatically through experience and by the use of data [19], such a mechanism can be utilized to learn from the data and henceforth, optimize food waste.

SmartNoshWaste has two layers: (1) Data System Architecture and (2) Machine Learning Module. The goal of the Data System Architecture is to digitize and store food data on the Blockchain using QR code and cloud computing to improve traceability and accessibility of such data and such that intelligence could be used by agents (machines) to reduce waste in Machine Learning Module. To the best of our knowledge this is the first framework to be proposed using Blockchain, cloud computing, QR code and machine learning in

conjunction in a Web 3.0 enabled smart city to reduce food waste. To this extent the main contributions of this paper are as follows:

- 1. Propose SmartNoshWaste, a Blockchain based framework using machine learning, cloud computing and QR code to reduce food waste in a Web 3.0 enabled smart city;
- 2. Propose a metric to quantify food production and waste data;
- 3. Experimental evaluation of SmartNoshWaste on real world food data collected from the nosh food management app [20] and show the efficacy of the proposed framework.

The rest of the paper is organized as follows. Section 2 briefly mentions some of the key concepts and technologies used in this paper, whereas, Section 3 mentions the related studies, which are already performed on the topic. In Section 4 we propose the SmartNoshWaste framework to reduce food waste and Section 5 shows the experimental evaluation of SmartNoshWaste on real world food data collected from the nosh app. Finally, we discuss the limitations and related future works as part of the proposed framework in Section 6 and conclude the paper in Section 7.

#### 2. Preliminaries

#### 2.1. Blockchain Technology

With the advent of Bitcoin as proposed by Satoshi Nakamoto [21] we observed the introduction of a new currency system, which does not require the intervention of institutional mediator while transferring money from one entity to another. At the same time, we also noticed the emergence of one of the most disruptive technologies that we know as Blockchain (also refereed as BT), which is a digital ledger where all transactions are recorded chronologically and publicly. However, the application of BT is not just limited to crypto-currencies [22,23] such as Bitcoin, Ethereum, etc. It has proved to be useful in provenance of documents, tracking ownership, digital assets, physical assets, voting rights, among many other applications. Traditionally, BT network is of three types: *Public, Private* and *Consortium* [12]. BT is especially popular in the industry because of its design features, which comprise of six key elements including *Decentralization, Transparency, Open Source, Autonomy, Immutability, and Anonymity*.

## 2.2. QR Code

QR code [15,15,16,24,25] is an effective information transmission medium, which is widely used today in various applications including product traceability, mobile payment, advertising, degree, and transcript generation, passport verification and in many other fields. QR code is defined into 40 symbol versions (to carry various data payloads) and 4 user-selectable error correction level (ECL): L, M, Q and H, which can correct up to 7%, 15%, 25%, and 30% error, respectively, when attacked by using defacement. QR code uses the Reed-Solomon error correction algorithm to recognize this fault tolerance, where the error correction codewords would be created by the Reed-Solomon algorithm and then added in the tail of QR code data codewords [25–28]. The larger is the version of QR code and the error correction level, then it can offer a higher data payload and reliability in terms of data retrieval. Figure 2 represents an exemplar QR code, where a simple message like "Hello, World!" is embedded in it.



Figure 2. Representational QR code with "Hello, World!" message embedded in it.

#### 2.3. Reinforcement Learning

Reinforcement learning (RL) [29] is a type of machine learning algorithm, where an intelligent agent, which is a computing system that perceives its environment to take actions autonomously in order to achieve cumulative rewards based on the knowledge gathered from the environment. Figure 3 shows a representative diagram of an intelligent agent. Here, reward could be optimizing performance or power consumption or thermal efficiency or combination of these together.

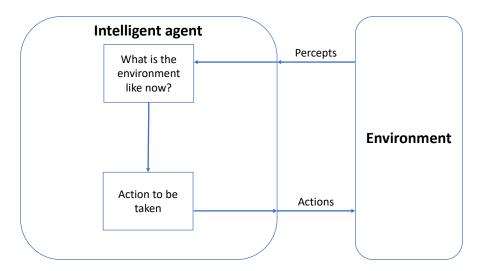


Figure 3. Representative diagram of intelligent agent.

#### 2.4. Cloud Computing

Cloud computing (cloud) [17,18] is a computing model to enable ubiquitous, convenient, on-demand network access to a shared pool of configurable computing resources such as networks, servers, storage, applications, and services, which can be rapidly provisioned and released with minimal management effort or service provider interaction [30]. The essential features of cloud computing includes *Broad network access*, *On-demand self-service*, *Rapid elasticity*, *Resource pooling*, and *Measured service* [12].

Cloud services can be provided to consumers in numerous ways, and one such service is Software as a service (also called SaaS) [31], where the software and its related data are hosted in the cloud computing environment such that the software could be provided to numerous consumers.

#### 3. Related Works

Several studies [8-12,14,32,33] have been published on Agri-food production and supply chains over the years. The study in [34] as proposed by Li et al. developed a dynamic planning mechanism for food supply chain. This mechanism minimizes the losses of food products while simultaneously maximizing the profits for the members of food supply chain. In 2015, the study [35] provided by Foroglou et al. highlights the applications of blockchain including electronic cash system. In the same study, Foroglou et al. also showed applications of blockchain in different industrial domains such as contracts, voting, intellectual property rights, smart property, and finance. In 2016, the study in [8] by Tian proposed a food blockchain framework using RFID technology to implement data acquisition, circulation, and sharing in different phases of supply chain including production, processing, warehousing, distribution, and sales links of food supply chain. In the study by Zhao et al. [9], they foresaw the storage capacity of blockchain being one of the biggest issues for applying BT in food supply chain. Another key challenge on implementing blockchain in supply chain, mentioned in [9], was the demanding computational power of using such framework. In the study [36], Singh et al. proposed a secured framework of using BT and Fog-based Architecture Network for Internet of Everything applications

in the smart cities. In a different study by Astill et al. [10], they proposed the use of Internet-of-Things (IoT) at different stages of food production in the supply chain to acquire data of production and supply chain, and henceforth, using BT to create transparency of such data. Another study [32] uses blockchain in enabling a secure IoT based smart city. Also, Gayialis et al. [33] proposed a platform to minimize counterfeit labeling and improve traceability of wines and spirits by using a combination of blockchain, anti-counterfeit labels, and sensors. Though these works [8–10,33–35] are focused on using blockchain as one of the key technologies for purposes such as food data traceability, they do not focus on minimizing food waste nor deal specifically with waste related data.

On the other hand, BT can also affect sustainable business models in the agri-food industry by being a source of innovation [37,38]. In [39], it is also pointed out that diffusion of technological innovations such as BT could attribute to initial lack of knowledge and expertise of the innovation and to scalability issues as well. Henceforth, this calls for a BT based framework in the agri-food industry for traceability, accessibility, and verification of produce to empower sustainable business models and encourage diffusion of such technology.

In the study by Bogner et al. [40], they proposed a decentralized application to share everyday objects based on a smart contract utilizing Ethereum blockchain and QR code. In this application [40], smart contract hosted on the blockchain, the local Ethereum client, and a web app is used to identify each object or device based on QR code, which is unique to each object. Despite this approach is utilizing QR code and blockchain together to share objects in a decentralized fashion, the logistics of supply chain, especially in context of food production, is far more complex and hierarchical, which requires a more holistic approach specific to agricultural industry. In [41], Kumar et al. proposed an approach to prohibit counterfeit of medicine in supply chain using BT and encrypted QR code such that the consumer is able to trace each active ingredients in the medicine. In this approach each ingredient is traced using blockchain mechanism and then embedded as encrypted data in the QR code for further verification by the consumer. The approach in this method [41] is complex in terms of implementation in the agricultural industry, especially given the distributed nature of the food supply chain. Moreover, tracking each ingredient in the food product also means that additional storage memory is required to trace the ingredients. On the other hand, in the study by Baralla et al. [42], they proposed an approach to trace European food supply chain data by using BT and QR code. However, the approach uses the Hyperledger Sawtooth, which is a BT suitable for institutes like enterprises while discouraging individual and small farmers with small production capacity to utilize such a technology. Additionally, this approach also do not encourage recovery and verification of data such as expiry date of the food product during the shopping phase of the food supply chain. This multi-level system architecture as proposed in [42] also generates the QR code at every step of the food supply chain, which makes the QR codes abundant and henceforth, unnecessary. To make it more convenient to access food data in the supply chain by the end-user (consumer) for traceability purposes, in [12] Dey et al. proposed a method utilizing BT along with QR code and cloud computing.

None of the aforementioned methodologies and studies actually deal with a specific solution dedicated to reducing food waste. In [14], Marin et al. proposed a learning platform based on BT which tracks food waste in the supply chain and henceforth, contributing to the awareness in food waste reduction utilizing blockchain. However, this study also did not focus on minimizing waste directly.

In [43], Abdullah et al. proposed an IoT based waste management system in smart cities, focusing on collection, disposal, and utilization of waste in relevant facilities. In [44], Dubey et al. proposed IoT and machine learning based waste management system, where produced waste is managed at the household and society level of the city. In this study, the authors also focus on managing the different process of waste such as collection, disposal, and utilization. However, these studies [43,44] focus on managing waste rather than reducing it.

Given the importance of food waste towards building a more sustainable planet, this calls for a solution that could utilize the key technological infrastructure of Web 3.0 smart cities to reduce food waste happening at different phases in the supply chain.

#### 4. Proposed Framework: SmartNoshWaste

SmartNoshWaste is an extension of our previously published work—FoodSQRBlock [12] framework. FoodSQRBlock framework digitizes the food supply chain data such that data at the consumer end in a Farm-to-Fork supply chain model is easily accessible by the consumer for traceability. However, the FoodSQRBlock framework lacked two key components to reduce food waste as follows: (1) it did not focus on making the data from all the phases in the supply chain (such as production, processing, distribution, retailing, and consumption) easily accessible to the consumer; (2) it did not focus on reducing food wastage based on the data from the supply chain. SmartNoshWaste is built as an extension of FoodSQRBlock to resolve these.

Our SmartNoshWaste framework has two distinct layers: (1) Data System Architecture and (2) Machine Learning Module. In the Data System Architecture we utilize BT, QR code, and cloud computing to digitize and store the food data such that it can be used in the Machine Learning Module to minimize food wastage.

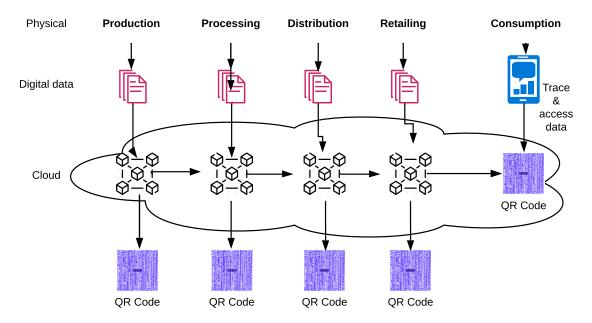
#### 4.1. Assumptions and Data System Architecture of SmartNoshWaste

In order to design blockchain based framework to minimize food waste, first, we have to digitize food production data such that it is more traceable and accessible at all stages of the supply chain. To achieve this we have to analyze the different phases and activities present within a generic food supply chain. In our proposed framework, we focus our research on Farm-to-Fork supply chain, which has five main phases/stages [42] identifying a generic food supply chain, consisting of *Production, Processing, Distribution, Retailing, and Consumption*.

In our proposed framework, SmartNoshWaste, first, we aim to digitizing data from the five aforementioned phases (production, processing, distribution, retailing, and consumption). After the digitization of the supply chain data we store the data on the BT for traceability and accessibility by the stakeholders in any phase including farmers and consumers. All digital data regarding the five phases will be recorded and maintained on the blockchain in the cloud. Cloud computing service is chosen for two specific purposes: (1) to improve the computational speed of the processing and transactions on the blockchain; (2) any changes made to the software side of the SmartNoshWaste framework could be easily deployed by the developers across different regions.

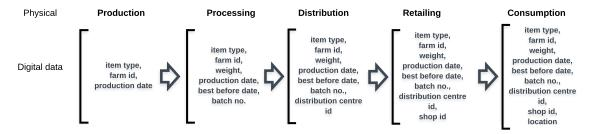
**Data System Architecture**: To design our BT framework we propose a multilevel system, whose architecture is represented in Figure 4. Our system has three layers as follows.

- Physical layer: This layer comprises of different products from the supply chain from different farmers and producers.
- Digital data layer: This layer consists of every single digital data correlated to the
  produce belonging to the physical layer, which will be used for traceability and
  accessibility. Example of data about the produce could be the expiry date of the food
  product, the farm's identity where it was produced along with the production batch
  number.
- Cloud layer: In this layer, the digital data is processed in the Cloud using BT and made available using QR code at different phases, which is used for traceability and accessibility.



**Figure 4.** Overview of the Data System Architecture of SmartNoshWaste based on Farm-to-Fork supply chain.

Data stored: Figure 5 shows the generic data regarding the food item in different phases of the supply chain that are digitized in the digital data layer such that they can be used/stored in the BT framework in the cloud layer. When the food item is produced in the farm the basic data that are stored are: item type, farm id and production date. However, as we progress in to different phases of the supply chain more information about the food item is added and stored in the blockchain. The relevant information about the food item from the production phase are digitized and stored in the genesis block/block 0 and then the item is transported to different phases of the supply chain. As the food item is transported and processed in different phases of the supply chain, more relevant data about the item is added and a new block is created in each phase to store them along with the hash of the previous block. The consumption phases in our proposed framework consist of the following data: item type, farm id, weight, production date, best before date, batch no., distribution centre id, shop id, and location. These data can be modified and vary based on the unique requirements of the farm or processing center or distributor or the country of produce. It should be noted that in order to safeguard the privacy of user, in the consumption phase we only store the geographical location data of the user/consumer tied with the food item data such that the user's true identity cannot be revealed, however, consumption and wastage details about a particular food item can still be traced.



**Figure 5.** Generic data regarding food in different phases of the supply chain that are digitized to be stored in the blockchain.

In each phase of this food supply chain, a new block of data is created, which stores the hash of the previous block such that at any point the food item/ingredient could be tracked and traced. In each step, the block data is also made available in the form of digital QR code

(as shown in Figure 4) such that the digital data about the item on the block is accessible easily to consumers or any stakeholders from any phase in the supply chain. We use the SHA256 algorithm [45], which is very popular in blockchain nowadays for using the hash function to create the hash of the previous block. In our SmartNoshWaste, we use SHA256 for the hash function because it provides the desirable required security for the associated computational cost on the cloud. If we use a different hash function as in SHA512, then it is computationally more expensive, and henceforth, takes longer to compute on the cloud. In case of using SHA512, it would ultimately increase the computational cost, especially given the fact that thousands of digital data of the food produce will be processed on the cloud every day based on the proposed framework.

**Metric to quantify production**: We also need to quantify the food production and wastage data such that they could be used by our machine learning module. We have assumed that the amount of food produced is based on consumption, surplus for food security and the amount wasted. In order to achieve this we propose a metric considering the production, consumption, surplus, and wastage of a particular food item each week of each month in a quarter as follows.

$$P_{YYOXNM}^{i} = C_{YYOXNM}^{i} + S_{YYOXNM}^{i} + W_{YYOXNM}^{i}$$
 (1)

In Equation (1), P, C, S and W are the total amount of produce for a particular food item, total amount of the food item consumed, the surplus of the food item kept for food security and the amount wasted of the food item, respectively. In the equation, YYQXN represents the year (YY) and the quarter (QXNM), where  $Xe\{1,2,3,4\}$ ,  $Ne\{1,2,3\}$  and  $Me\{1,2,3,4\}$ ) of the particular food item being produced, respectively. This is to signify that there are four quarters (X) (Q1, Q2, Q3, and Q4) and each quarter consist of three months (N) and each month consists of 4 weeks approximately. A quarter is a three-month period on a company's financial calendar and we utilize the same concept in food production to quantify and track the data. In the equation, i signifies the respective phase in the food production supply chain (production, processing, distribution, retailing, and consumption).

For each phases the Equation (1) will look something as follows, starting from level 1—production phase:

**Production:** 

$$P_{YYQXN}^1 = C_{YYQXNM}^1 + S_{YYQXNM}^1 + W_{YYQXNM}^1$$
 (2)

**Processing:** 

$$P_{YYQXN}^2 = C_{YYQXNM}^2 + S_{YYQXNM}^2 + W_{YYQXNM}^2$$
 (3)

Distribution:

$$P_{YYQXN}^3 = C_{YYQXNM}^3 + S_{YYQXNM}^3 + W_{YYQXNM}^3$$
 (4)

Retailing:

$$P_{YYQXN}^4 = C_{YYQXNM}^4 + S_{YYQXNM}^4 + W_{YYQXNM}^4$$
 (5)

Consumption:

$$P_{YYOXN}^5 = C_{YYOXNM}^5 + S_{YYOXNM}^5 + W_{YYOXNM}^5$$
 (6)

It is also worth noting that except in the production phase the amount produced in processing, distribution, retailing, and consumption maintains a direct relationship with the amount consumed, surplus produced and amount wasted of the food item in the previous phase. This could be denoted by the following equation.

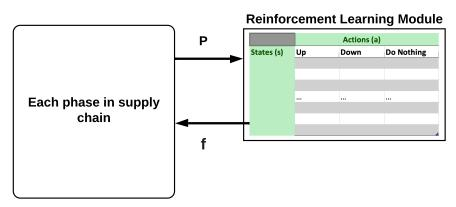
$$C_{YYQXN}^{i-1} + S_{YYQXNM}^{i-1} + W_{YYQXNM}^{i-1} = P_{YYQXNM}^{i}$$
 (7)

*Note*: Though we are quantifying production, consumption, surplus and wastage of food, it should be kept in mind that in real world the food supply chain data can often vary due to unforeseen or unknown variables that could often include geographical and political issues.

However, to propose a framework to minimize food waste using machine learning we have to make certain assumptions and henceforth, quantifying the data in the aforementioned approach. It should also be kept in mind that often times food wastage and loss is closely related to food surplus [46,47] in different phases of the supply chain. For this purpose, we try to minimize food surplus in a particular phase to minimize wastage.

#### 4.2. Machine Learning Module of SmartNoshWaste

As part of the SmartNoshWaste framework we utilize Q-learning based reinforcement learning (RL) [48] (as represented in Figure 6). In Q-learning, the RL agent maintains a table consisting of actions (a) and states (s), where it can identify an optimal action-selection policy based on the Q function that the agent computes. The RL agent determines the environment ( $\epsilon$ ), in which the agent observes the state ( $s_t$ ) at a given time instance t. Then it performs an action ( $a_t$ ), and receives a reward ( $r_t$ ) for that instance in  $\epsilon$ . At every time instance (t-th), the agent chooses an action  $a_t$  from a predefined list of actions where  $a_t \in 1, 2, ..., K$  and K is the maximum number of actions allowed for a given state. Following the action at time t any changes are perceived in the  $\epsilon$  are observed at time t + 1, when the state of  $\epsilon$  changes to  $s_{t+1}$ .



**Figure 6.** Diagramatic representation of Q-Learning based RL method in the Machine Learning Module of SmartNoshWaste, where P is the production amount and f is the amount of food to be reduced or increased in food surplus in a phase of the supply chain to minimize wastage.

In SmartNoshWaste, the environment  $\epsilon$  is the production amount  $(P^i_{YYQXNM})$  of a food item in a particular phase consisting of a tuple of food consumption, surplus, and wastage  $(< C^{i-1}_{YYQXNM}, S^{i-1}_{YYQXNM}, W^{i-1}_{YYQXNM}>)$  as per Equation (1).

The goal of the RL agent is to maximize the reward  $r_t$  in the future. The propagation of information from the future is discounted by a factor called  $\gamma$  at every time step such that:  $r_t = \sum_t^{t+n} \gamma_t r_t$  in order to lessen the reward's effect on the RL agent's choice of action. For every time step the probability that the agent chooses an action at a given state is defined by a policy function. In this policy, the function, which maximizes the agent's long term reward generation is called action-value function, which is defined by  $Q(s_t, a_t)$  and is shown in Equation (8).

$$Q(s_t, a_t) = Q(s_t, a_t) + \alpha(r_t - Q(s_t, a_t) + \gamma \max_a Q(s_{t+1}, a))$$
(8)

In Equation (8),  $\alpha$  is the learning rate at which the agent learns new information. We have to keep in mind that the optimal *action-value* function could be obtained by iteratively updating  $Q(s_t, a_t)$  in Equation (8). Now, in order to maximize the reward generation we would require a *reward function* ( $R(s_t, a_t)$ ).

Since, food surplus leads to a lot of wastage if not consumed properly we try to minimize food surplus in order to minimize wastage. Given the fact that food production data is correlated to consumption, surplus, and wastage (as shown in Equation (1)), if we consider a variable—f—that denotes the amount of food that should be reduced or increased in

the food surplus to minimize wastage in that said phase of supply chain, we can modify Equation (1) as follows.

$$P_{YYOXNM}^{i} = C_{YYOXNM}^{i} + (S_{YYOXNM}^{i} + f) + W_{YYOXNM}^{i}$$
(9)

In Equation (9), the value of f can be positive, negative, or zero. Based on this equation, we can develop our reward function as follows.

$$R: minimize(W_{YYOXNM}^i) \longrightarrow S_{YYOXNM}^i + f \tag{10}$$

The RL agent has three actions: Up (add the value of f to  $S^i_{YYQXNM}$ ), Down (subtract the value of f to  $S^i_{YYQXNM}$ ) and Do Nothing (value of f is set to zero). The actions in the RL agent are invoked depending on the initiator of the particular point in the phase. For our proposed technique, the actions are invoked every week.

Note: When we mention the goal to minimize food surplus, we keep in mind that the surplus is minimized not to threaten food security in that particular phase, however, only to minimize food wastage at that phase. RL agent is implemented locally, meaning that local optimization is performed in each phases of the supply chain to minimize food wastage. As per Equations (1) and (7), since, production amount is correlated to the consumption, surplus and wastage amount of other phases in the supply chain, local optimization of wastage using RL agent would also lead to global optimization of wastage throughout all phases as well. The value of f in local optimization is defined or set by the initiator or manager of the particular point in the particular phase in the supply chain. For example, f value for a farm could be set by the farmer to minimize wastage in that farm, whereas, the f value in the retailing phase could be set by the shop owner to minimize wastage in the shop. These f values for different points in different phases could either be the same or different based on the requirements of consumption, surplus and wastage of that particular point in the respective phase. The f value after being used by the RL agent to find the minimized value of wastage in that particular phase (based on Equation (10)), it could be used by the initiator or manager as a guiding amount to reduce waste. For example, if the f value by RL agent is computed as x% of the surplus (as shown in Figure 6), which should be reduced in the shop to achieve y% of wastage, then the manager should reduce the surplus by x% in the next production cycle to achieve that reduction in waste goal.

### 5. Experimental Evaluation: Case Study with Real Food Data

To evaluate the efficacy of our proposed SmartNoshWaste framework we implemented it on real data collected from the nosh app [20]. The nosh app is a food management app that helps the consumer to reduce food waste in their household by better managing their food consumption. The app comes with the capability to track the food items consumed or wasted in the week such that the user can make a more informed decision on what food to buy or not to buy the next time they go shopping. We focused on the data on "potato" collected worldwide via the nosh app. We chose to focus on data on potato because it is one of the most popular food items that is wasted, especially in the United Kingdom where the research team is located [49]. The data collected are completely anonymized such that from the data user/consumer could not be identified, however, each food item datum comes with a geolocation tag such that the consumption or wastage about the item could be tracked in a particular region. (It should be noted that no personal information was included in the dataset meeting the de-identification criteria.) There were 134,996 potato consumption data collected worldwide via the nosh app over a 1 year period (December 2020 to November 2021). Figure 7 shows the consumption and wastage data on potatoes collected via the nosh app, where the Y-Axis represents the number of items consumed ('C) or wasted (W) and X-Axis represents the months of the year when the data was collected. The nosh app was created to help consumer manage their food wastage occurring from overbuying and/or forgetting to consume the food before the "best before date" of the item. For this reason, the app collects data about consumption and wastage. The consumption

data ( ${}'C$ ) from the nosh app already considers the amount of food consumed by the user (C) and the surplus bought by the user (S), aiming to reduce waste by reducing the food surplus. Therefore, the consumption data from the nosh app can be denoted using the following equation.

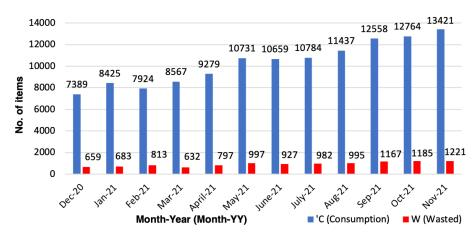
 $C_{YYOXNM}^5 = C_{YYOXNM}^5 + S_{YYOXNM}^5$  (11)

In Equation (11), YYQXNM represents the year (YY) and the quarter (QXNM), where  $Xe\{1,2,3,4\}$ ,  $Ne\{1,2,3\}$  and  $Me\{1,2,3,4\}$ ) of the potato being consumed in the consumption phase (level 5) respectively. We evaluated SmartNoshWaste framework in the consumption phase, since, we use the data from the nosh app to find the desirable value of f that we need to subtract from the food surplus to achieve our minimal wastage goal. Our goal is to find f from the Machine Learning Module of SmartNoshWaste such that  $C^5_{YYQXNM} + (-f)$  leads to reduction in waste  $(W^5_{YYQXNM})$  of potatoes for consumers. It should be noted that we aim to find the value of f that needs to be subtracted from  $C^5_{YYQXNM}$ .

From Figure 7 it should be noted that 123,938 amounts of potatoes were consumed whereas, 11,058 amounts of potatoes were wasted over the 12 month period. From the chart (Figure 7) we can also notice that the average wastage over the months remained around 7% to 9% of the respective consumption for that month. Based on this knowledge we chose f value from 1 to 9 and evaluated our SmartNoshWaste's Machine Learning Module. We also predicted the percentage of potatoes that could be saved from being wasted compared to the amount of potatoes wasted over the 12 months period, which is collected from the nosh app. Table 1 shows the prediction data evaluated by the Machine Learning Module of SmartNoshWaste. In the table, W' represents the predicted amount of potatoes wasted based on the f value; O.W represents the amount of potatoes wasted, which is collected from the nosh app; R.W% is the percentage of potatoes that could be saved, predicted by the Machine Learning Module of SmartNoshWaste. R.W% is calculated based on  $\{(O.W - W')/O.W * 100\}$ . From the Table 1 it is evident that we could potentially save 9.46% potatoes more compared to the original amount of potatoes wasted.

**Table 1.** Amount of potatoes saved from being wasted over 12 months period for different f value, ranging from 1 to 9 and comparison between the original amount of potatoes wasted. W' represents the predicted amount of potatoes wasted based on the f value; O.W represents the amount of potatoes wasted, which is collected from the nosh app; R.W% is the percentage of potatoes that could be saved, predicted by the Machine Learning Module of SmartNoshWaste.

	W'	O.W	R.W%
f = 1	10,900	11,058	1.43
f = 2	10,786	11,058	2.46
f = 3	10,693	11,058	3.3
f = 4	10,542	11,058	4.67
f = 5	10,482	11,058	5.21
f = 6	10,351	11,058	6.39
f = 7	10,232	11,058	7.47
f = 8	10,099	11,058	8.67
f = 9	10,012	11,058	9.46



**Figure 7.** Consumption and wastage data of potatoes collected via the nosh app [20] where the Y-Axis represents the number of items consumed ('C) or wasted (W) and X-Axis represents the months of the year when the data was collected.

#### 6. Discussion and Future Works

There are several standards available related to food safety and traceability such as the General Food Law in the EU [50] and the Food Safety Modernization Act (FSMA) [51] in the United States, which focus on standardizing the traceability of the digital food production information in some of the stages of the food supply chain. However, these standards are regional, and currently, there is no holistic standardization approach of the tracking and recording digital data for food traceability and waste purposes in all stages of the food supply chain across the globe. The proposed SmartNoshWaste aims to provide a general framework that can be implemented by academics and industry practitioners to reduce food waste despite geo-political and standardization difference across different regions around the globe.

Given the fact that SmartNoshWaste utilizes blockchain, QR code, cloud computing, and machine learning in conjunction to tackle food waste, each technology involved in the framework comes with its own implementation issues based on the implementation of the framework by targeted software developer(s) in a particular region. As SmartNoshWaste aims to provide a holistic approach to use blockchain, QR code, cloud computing, and machine learning in conjunction to tackle food waste; specific implementation challenges related to each of these associated technologies are not discussed in detail as they would not fall within the scope of this research and framework proposal.

One of the key challenges of using blockchain in a smart city could be to prioritize privacy and data security of the citizens [52]. If we look closely to some of the implementations of the smart city projects using blockchain in the practice then we could notice that regardless of using blockchain as a technology, the implementation to protect privacy and improve data security of citizens vary based on the available infrastructure of the respective project. Examples of such smart city projects in practice include French City Brain [53], Smart Dubai [54] and Limestone Network (Singaporean Startup) [55]. Keeping this in mind, while implementing SmartNoshWaste as part of the smart city, the stakeholders including software developer(s) might have to modify the blockchain network to improve the privacy and data security of its citizen based on the respective infrastructure of the smart city.

In Section 4.1, we have used digital QR code to make the food data from each phases of the supply chain accessible and traceable by every stakeholders including the consumer. Though QR code has really good resistance against defacement or error correction in case of wear and tear of the physical print of QR codes, it should be kept in mind that based on the implementation of the QR code, security of protecting the data embedded in the QR code will also vary. For example, physical printouts of QR code could be vulnerable to manin-the-middle attack, by replacing the legitimate QR code by a fake one. Or the payload in the QR code could also be replaced by misrepresented payload, henceforth, damaging

the integrity of the data stored within the QR code to be accessible to the stakeholders [56]. To avoid these challenges we have implemented our QR code in digital form, which could be verified over a mobile platform including smartphones, tablets, etc. Moreover, to avoid earlier mentioned malpractice the exact implementation of the QR code would depend on the available infrastructure of the smart city and the implementation by the developers.

Another point to keep in mind that we have used Q-learning (Q-table) based reinforcement learning, which is a type of delayed reinforcement learning, where the reward is delayed till a better understanding of the enthronement is gathered through actions by the intelligent agent [57]. Such type of machine learning algorithm depends on training the agent for a sufficient time to meet convergence. However, there are better machine learning algorithms that could improve this shortcoming and could lead to better rewards with less execution time and memory space. One such model could be Deep Q-Learning [58], where deep neural network is used with Q-table to map input states to the action and Q-value pair.

#### 7. Conclusions

In this paper, we explore the existing state-of-the-art methodologies using blockchain and machine learning in the food supply chain and in smart cities tackling waste issues. We also proposed SmartNoshWaste, which is a blockchain based multi-layered framework utilizing cloud computing, QR code, and reinforcement learning in conjunction to reduce food waste in a decentralized Web 3.0 enabled smart city. As part of SmartNoshWaste we have also proposed a metric to quantify food production and waste data in the supply chain. Experimental evaluation of SmartNoshWaste on real data of potatoes collected from the nosh app shows the framework is capable of reducing food waste by 9.46% more compared to the potatoes wasted according to the nosh app.

#### 8. Code and Data Availability

The program source code to implement the SmartNoshWaste and the data provided in the study could be accessed from <a href="https://github.com/somdipdey/SmartNoshWaste">https://github.com/somdipdey/SmartNoshWaste</a> (accessed on 11 February 2022). No personal information was included in the dataset meeting the de-identification criteria.

**Author Contributions:** Conceptualization, S.D.; methodology, S.D.; software, S.D.; validation, S.D. and S.S.; formal analysis, S.D.; investigation, S.D.; resources, S.D. and S.S.; data curation, S.D.; writing–original draft preparation, S.D.; writing–review and editing, S.D. and S.S. and A.K.S. and K.M.-M.; visualization, S.D.; supervision, S.D.; project administration, S.D.; funding acquisition, S.D. All authors have read and agreed to the published version of the manuscript.

Funding: This work is supported by Nosh Technologies under Grant nosh/agri-tech-000002.

Data Availability Statement: Data used in the manuscript is accessible from https://github.com/somdipdey/SmartNoshWaste (accessed on 11 February 2022), which is sourced from the nosh app: https://nosh.tech (accessed on 11 February 2022). No personal information was included in the dataset meeting the de-identification criteria.

Conflicts of Interest: This research was pursued such that part of the proposed methodology could be implemented as a feature in the commercial mobile application named 'nosh' for food waste reduction: https://nosh.tech (accessed on 11 February 2022).

# References

- 1. Batty, M.; Axhausen, K.W.; Giannotti, F.; Pozdnoukhov, A.; Bazzani, A.; Wachowicz, M.; Ouzounis, G.; Portugali, Y. Smart cities of the future. *Eur. Phys. J. Spec. Top.* **2012**, 214, 481–518. [CrossRef]
- 2. Alabdulwahhab, F.A. Web 3.0: The decentralized web blockchain networks and protocol innovation. In Proceedings of the 2018 1st International Conference on Computer Applications & Information Security (ICCAIS), Riyadh, Saudi Arabia, 4–6 April 2018; pp. 1–4.
- 3. Ragnedda, M.; Destefanis, G. Blockchain and Web 3.0: Social, Economic, and Technological Challenges; Routledge: London, UK, 2019.

4. Peris-Ortiz, M.; Bennett, D.R.; Yábar, D.P.B. Sustainable Smart Cities. In *Innovation, Technology, and Knowledge Management*; Springer International Publishing: Cham, Switzerland, 2017.

- Schanes, K.; Dobernig, K.; Gözet, B. Food waste matters-A systematic review of household food waste practices and their policy implications. J. Clean. Prod. 2018, 182, 978–991. [CrossRef]
- 6. Food Loss and Food Waste. Available online: https://www.fao.org/food-loss-and-food-waste/flw-data (accessed on 22 December 2021).
- 7. Food Waste: Digesting the Impact on Climate. Available online: https://www.newfoodmagazine.com/article/153960/foodwaste-climate/ (accessed on 22 December 2021).
- 8. Tian, F. An agri-food supply chain traceability system for China based on RFID & blockchain technology. In Proceedings of the 2016 13th international conference on service systems and service management (ICSSSM), Kunming, China, 24–26 June 2016; pp. 1–6.
- 9. Zhao, G.; Liu, S.; Lopez, C.; Lu, H.; Elgueta, S.; Chen, H.; Boshkoska, B.M. Blockchain technology in agri-food value chain management: A synthesis of applications, challenges and future research directions. *Comput. Ind.* **2019**, *109*, 83–99. [CrossRef]
- Astill, J.; Dara, R.A.; Campbell, M.; Farber, J.M.; Fraser, E.D.; Sharif, S.; Yada, R.Y. Transparency in food supply chains: A review of enabling technology solutions. *Trends Food Sci. Technol.* 2019, 91, 240–247. [CrossRef]
- 11. Kamble, S.S.; Gunasekaran, A.; Sharma, R. Modeling the blockchain enabled traceability in agriculture supply chain. *Int. J. Inf. Manag.* **2020**, *52*, 101967. [CrossRef]
- 12. Dey, S.; Saha, S.; Singh, A.K.; McDonald-Maier, K. FoodSQRBlock: Digitizing Food Production and the Supply Chain with Blockchain and QR Code in the Cloud. *Sustainability* **2021**, *13*, 3486. [CrossRef]
- 13. Yiannas, F. A new era of food transparency powered by blockchain. Innov. Technol. Gov. Glob. 2018, 12, 46–56. [CrossRef]
- 14. Marin, M.P.; Marin, I.; Vidu, L. Learning about the reduction of food waste using blockchain technology. *arXiv* 2021, arXiv:2101.02026.
- 15. Dey, S.; Mondal, K.; Nath, J.; Nath, A. Advanced Steganography Algorithm Using Randomized Intermediate QR Host Embedded With Any Encrypted Secret Message: ASA\_QR Algorithm. *Int. J. Mod. Educ. Comput. Sci.* **2012**, *4*, 59–67. [CrossRef]
- 16. Huang, P.C.; Chang, C.C.; Li, Y.H.; Liu, Y. Efficient QR code secret embedding mechanism based on Hamming code. *IEEE Access* **2020**, *8*, 86706–86714. [CrossRef]
- 17. De Donno, M.; Tange, K.; Dragoni, N. Foundations and evolution of modern computing paradigms: Cloud, iot, edge, and fog. *IEEE Access* **2019**, *7*, 150936–150948. [CrossRef]
- 18. Qi, Q.; Tao, F. A smart manufacturing service system based on edge computing, fog computing, and cloud computing. *IEEE Access* **2019**, *7*, 86769–86777. [CrossRef]
- 19. Mitchell, T.M. Does machine learning really work? AI Mag. 1997, 18, 11–11.
- 20. nosh—Food Stock Management. Available online: https://nosh.tech (accessed on 7 July 2020).
- 21. Dey, S. Securing majority-attack in blockchain using machine learning and algorithmic game theory: A proof of work. In Proceedings of the 2018 10th Computer Science and Electronic Engineering (CEEC), Colchester, UK, 19–21 September 2018; pp. 7–10.
- 22. Blockchain is Useful for a Lot More than Bitcoin. Available online: http://theconversation.com/blockchain-is-useful-fora-lot-more-than-just-bitcoin-58921 (accessed on 7 July 2020).
- 23. How Could Blockchain Be Used in the Enterprise. Available online: https://www.computerworlduk.com/galleries/security/how-could-blockchain-be-used-the-enterprise3628558/ (accessed on 7 July 2020).
- 24. Dey, S. Sd-eqr: A new technique to use qr codestm in cryptography. arXiv 2012, arXiv:1205.4829.
- Dey, S.; Agarwal, S.; Nath, A. Confidential encrypted data hiding and retrieval using qr authentication system. In Proceedings of the 2013 International Conference on Communication Systems and Network Technologies, Gwalior, India, 6–8 April 2013; pp. 512–517.
- 26. Dey, A.S.; Nath, B.J.; Nath, C.A. A New Technique to Hide Encrypted Data in QR Codes (TM). In Proceedings on the International Conference on Internet Computing (ICOMP), The Steering Committee of The World Congress in Computer Science, Las Vegas, NV, USA, 16–19 July 2012; p. 1.
- 27. Lin, P.Y. Distributed secret sharing approach with cheater prevention based on QR code. *IEEE Trans. Ind. Inform.* **2016**, *12*, 384–392. [CrossRef]
- 28. Dey, S. New generation of digital academic-transcripts using encrypted QR code™: Use of encrypted QR code™ in mark-sheets (academic transcripts). In Proceedings of the 2013 International Mutli-Conference on Automation, Computing, Communication, Control and Compressed Sensing (iMac4s), Kottayam, India, 22–23 March 2013; pp. 313–317.
- 29. Sutton, R.S.; Barto, A.G. Reinforcement Learning: An Introduction; MIT Press: Cambridge, MA, USA, 2018.
- 30. Bohn, R.B.; Messina, J.; Liu, F.; Tong, J.; Mao, J. NIST cloud computing reference architecture. In Proceedings of the 2011 IEEE World Congress on Services, Washington, DC, USA, 4–9 July 2011; pp. 594–596.
- 31. Ali, A.Q.; Sultan, A.B.M.; Abd Ghani, A.A.; Zulzalil, H. A Systematic Mapping Study on the Customization Solutions of Software as a Service Applications. *IEEE Access* **2019**, *7*, 88196–88217. [CrossRef]
- 32. Majeed, U.; Khan, L.U.; Yaqoob, I.; Kazmi, S.A.; Salah, K.; Hong, C.S. Blockchain for IoT-based smart cities: Recent advances, requirements, and future challenges. *J. Netw. Comput. Appl.* **2021**, *181*, 103007. [CrossRef]

33. Gayialis, S.P.; Kechagias, E.P.; Konstantakopoulos, G.D.; Papadopoulos, G.A.; Tatsiopoulos, I.P. An approach for creating a blockchain platform for labeling and tracing wines and spirits. In *IFIP International Conference on Advances in Production Management Systems*; Springer: Berlin/Heidelberg, Germany, 2021; pp. 81–89.

- 34. Li, D.; Kehoe, D.; Drake, P. Dynamic planning with a wireless product identification technology in food supply chains. *Int. J. Adv. Manuf. Technol.* **2006**, *30*, 938–944. [CrossRef]
- 35. Foroglou, G.; Tsilidou, A.L. Further applications of the blockchain. In Proceedings of the 12th Student Conference on Managerial Science and Technology, Athens, Greece, 14 May 2015; pp. 1–8.
- 36. Singh, P.; Nayyar, A.; Kaur, A.; Ghosh, U. Blockchain and fog based architecture for internet of everything in smart cities. *Future Internet* **2020**, *12*, 61. [CrossRef]
- 37. Tiscini, R.; Testarmata, S.; Ciaburri, M.; Ferrari, E. The blockchain as a sustainable business model innovation. *Manag. Decis.* **2020**, 58, 1621–1642. [CrossRef]
- 38. Giacomarra, M.; Crescimanno, M.; Sakka, G.; Galati, A. Stakeholder engagement toward value co-creation in the F&B packaging industry. *EuroMed J. Bus.* **2019**, *15*, 315–331.
- 39. Helliar, C.V.; Crawford, L.; Rocca, L.; Teodori, C.; Veneziani, M. Permissionless and permissioned blockchain diffusion. *Int. J. Inf. Manag.* **2020**, *54*, 102136. [CrossRef]
- 40. Bogner, A.; Chanson, M.; Meeuw, A. A decentralised sharing app running a smart contract on the ethereum blockchain. In Proceedings of the 6th International Conference on the Internet of Things, Chengdu, China, 15–18 December 2016; pp. 177–178.
- 41. Kumar, R.; Tripathi, R. Traceability of counterfeit medicine supply chain through Blockchain. In Proceedings of the 2019 11th International Conference on Communication Systems & Networks (COMSNETS), Bengaluru, India, 7–11 January 2019; pp. 568–570.
- 42. Baralla, G.; Pinna, A.; Corrias, G. Ensure traceability in European food supply chain by using a blockchain system. In Proceedings of the 2019 IEEE/ACM 2nd International Workshop on Emerging Trends in Software Engineering for Blockchain (WETSEB), Montreal, QC, Canada, 27 May 2019.
- 43. Abdullah, N.; Alwesabi, O.A.; Abdullah, R. Iot-based smart waste management system in a smart city. In *International Conference* of Reliable Information and Communication Technology; Springer: Berlin/Heidelberg, Germany, 2018; pp. 364–371.
- 44. Dubey, S.; Singh, P.; Yadav, P.; Singh, K.K. Household waste management system using IoT and machine learning. *Procedia Comput. Sci.* 2020, 167, 1950–1959. [CrossRef]
- 45. Irving, G.; Holden, J. How blockchain-timestamped protocols could improve the trustworthiness of medical science. *F1000Research* **2016**, 5. [CrossRef]
- 46. Papargyropoulou, E.; Lozano, R.; Steinberger, J.K.; Wright, N.; bin Ujang, Z. The food waste hierarchy as a framework for the management of food surplus and food waste. *J. Clean. Prod.* **2014**, *76*, 106–115. [CrossRef]
- 47. Teigiserova, D.A.; Hamelin, L.; Thomsen, M. Towards transparent valorization of food surplus, waste and loss: Clarifying definitions, food waste hierarchy, and role in the circular economy. *Sci. Total Environ.* **2020**, *706*, 136033. [CrossRef]
- 48. Watkins, C.J.; Dayan, P. Q-learning. *Mach. Learn.* **1992**, *8*, 279–292. [CrossRef]
- 49. Food Waste Facts and Statistics. Available online: https://www.theecoexperts.co.uk/home-hub/food-waste-facts-and-statistics (accessed on 12 December 2021).
- 50. General Food Law. Available online: https://ec.europa.eu/food/safety/general\_food\_law\_en (accessed on 26 June 2020).
- 51. Food Safety Modernization Act (FSMA). Available online: https://www.fda.gov/food/guidance-regulation-food-and-dietary-supplements/food-safety-modernization-act-fsma (accessed on 26 June 2020).
- 52. Hakak, S.; Khan, W.Z.; Gilkar, G.A.; Imran, M.; Guizani, N. Securing smart cities through blockchain technology: Architecture, requirements, and challenges. *IEEE Netw.* **2020**, *34*, 8–14. [CrossRef]
- 53. French City Brain. Available online: https://frenchcitybrain.com/en/ (accessed on 26 June 2020).
- 54. Smart Dubai. Available online: https://www.digitaldubai.ae/ (accessed on 26 June 2020).
- 55. Limestone Network (Singaporean Startup). Available online: https://limestone.network/ (accessed on 26 June 2020).
- 56. QR Codes and Security. Available online: https://mobilephonesecurity.org/2011/09/qr-codes-and-security-my-take-html/ (accessed on 26 June 2020).
- 57. Kaelbling, L.P.; Littman, M.L.; Moore, A.W. Reinforcement learning: A survey. J. Artif. Intell. Res. 1996, 4, 237–285. [CrossRef]
- 58. Gu, S.; Lillicrap, T.; Sutskever, I.; Levine, S. Continuous deep q-learning with model-based acceleration. In Proceedings of the International Conference on Machine Learning, New York, NY, USA, 19–24 June 2016; pp. 2829–2838.