Dey, Somdip ORCID:

https://orcid.org/0000-0001-6161-4637 (2012) SD-AREE: An Advanced Modified Caesar Cipher Method to Exclude Repetition from a Message. International Journal of Information and Network Security (IJINS), 1 (2). pp. 67-76.

Downloaded from: http://ray.yorksj.ac.uk/id/eprint/8623/

The version presented here may differ from the published version or version of record. If you intend to cite from the work you are advised to consult the publisher's version:

Research at York St John (RaY) is an institutional repository. It supports the principles of open access by making the research outputs of the University available in digital form. Copyright of the items stored in RaY reside with the authors and/or other copyright owners. Users may access full text items free of charge, and may download a copy for private study or non-commercial research. For further reuse terms, see licence terms governing individual outputs. Institutional Repository Policy Statement

RaY

Research at the University of York St John

For more information please contact RaY at ray@yorksj.ac.uk

International Journal of Information & Network Security (IJINS)

Vol.1, No.2, June 2012, pp. 67~76

SD-AREE: An Advanced Modified Caesar Cipher Method to Exclude Repetition from a Message

Somdip Dey

Departement of Computer Science, St. Xavier's College [Autonomous], Kolkata, India.

Article Info

Article history:

Received May 10th, 2012 Revised May 30th, 2012 Accepted June 06th, 2012

Keyword:

Cryptography Repetition exclusion Encryption Decryption Modified Caesar Cipher

ABSTRACT

In modern world, keeping information (data) safe and secure is of highest priority. In this paper the author presents a new cryptographic technique, SD-AREE, to exclude the repetitive terms in a message, when it is to be encrypted, so that it becomes almost impossible for a person to retrieve or predict the original message from the encrypted message. In modern world, cryptography hackers try to break a cryptographic algorithm or try to retrieve the key, which is needed to encrypt a message (data), by analyzing the insertion or presence of repetitive bits / characters (bytes) in the message and encrypted message to find out the encryption algorithm or the key used for it. So it is must for a good encryption method to exclude the repetitive terms such that no trace of repetitions can be tracked down. For this reason, we apply SD-AREE cryptographic method to exclude repetitive terms from a message, which is to be encrypted. SD-AREE is a modified Caesar Cipher Technique along with advanced bit-manipulation cryptographic method. In SD-AREE method the repetitive bits / characters (bytes) are removed and there is no trace of any repetition in the message. SD-AREE method can also be used for network security as well.

Copyright @ 2012 Institute of Advanced Engineering and Science.

All rights reserved.

Corresponding Author:

Somdip Dey Departement of Computer Science, St. Xavier's College [Autonomous], Kolkata, India. Email: somdip007@hotmail.com

1. INTRODUCTION

In today's world, security is a big issue and securing important data is very essential, so that the data can not be intercepted or misused for illegal purposes. For example we can assume the situation where a bank manager is instructing his subordinates to credit an account, but in the mean while a hacker interpret the message and he uses the information to debit the account instead of crediting it. Or we can assume the situation where a military commander is instructing his fellow comrades about an attack and the strategies used for the attack, but while the instructions are sent to the destination, the instructions get intercepted by enemy soldiers and they use the information for a counter-attack. This can be highly fatal and can cause too much destruction. For that reason, different cryptographic methods are used by different organizations and government institutions to protect their data online. But, cryptography hackers are always trying to break the cryptographic methods or retrieve keys by different means and one of such methods include the process of inclusion of repetitive texts or characters in a message and then encrypt them to study the cryptanalysis of the method and retrieve the key, which is needed for cryptographic method, or break the algorithm. SD-AREE is a cryptographic method to exclude the repetitive characters in a message to be encrypted and this technique is a type of symmetric key cryptography.

The modern day cryptographic methods [6],[7] are of two types: (i) symmetric key cryptography, where the same key is used for encryption and for decryption purpose. (ii) Public key cryptography, where we use one key for encryption and one key for decryption purpose.

Journal homepage: http://iaesjournal.com/online/index.php/ IJINS

68 ISSN: 2089-3299

Symmetric key algorithms are well accepted in the modern communication network. The main advantage of symmetric key cryptography is that the key management is very simple. Only one key is used for both encryption as well as for decryption purpose. There are many methods of implementing symmetric key. In case of symmetric key method, the key should never be revealed / disclosed to the outside world or to other user and should be kept secure.

SD-AREE is also a symmetric key cryptographic method and the best part of this method is that this method can be used with other cryptographic method to make those encryption strong enough to be broken by hackers.

In this paper the authors present the cryptographic technique SD-AREE, which is a both bit level and byte level cryptographic method. First the message is broken up into bits and it is saved in a matrix, then Matrix—cycling Operation is performed on that matrix for random number of times. Then we apply a modified form of Advanced Caesar Cipher Cryptographic Method [10],[11]. In cryptography, a Caesar cipher, also known as a Caesar's cipher or the shift cipher or Caesar's code or Caesar shift, is one of the simplest and basic known encryption techniques. It is a type of replace cipher in which each letter in the plaintext is replaced by a letter with a fixed position separated by a numerical value used as a "key". Caesar Cipher is or was probably the very first encryption methodology. It is a type of substitution cipher in which each letter in the plaintext is replaced by a letter some fixed number of positions down the alphabet. For example, with a shift of 3, A would be replaced by D, B would become E, and so on.

In SD-AREE, we first perform cyclic operation on the matrix, where each character (for ASCII encoded text) or byte is saved in bit wise and then extract the ASCII value of each byte (character) of the text after cyclic operation, and then we add two numbers with it, which we generate randomly from the pass-key (symmetric key) provided for encryption, to generate a new ASCII value and print out the character of that ASCII value. The two numbers, which are generated from the pass-key, are generated totally randomized and it is impossible to predict the pass-key for that reason. Again, one of the two numbers is generated using a random polynomial function and it changes every time with the byte, of which ASCII value it is being added to. For this reason, it is almost impossible to predict the pattern of the cipher method or the key in case the hackers want to retrieve the data.

In SD-AREE we take the symmetric key as password given by the user and from that key we generate unique codes, which are successively used to encrypt the message. The methods used in SD-AREE to encrypt the message can be reverse engineered to decrypt the same message by providing the key (password).

2. ENCRYPTION

2.1. Generation of Code and power_ex from the Symmetric Key

The key is provided by the user in a string format and let the string be 'pwd[]'. From the Key, which is provided by the user, we generate two numbers: 'code' and 'power_ex', which will be used for encrypting the message. First we generate the 'code' from the pass key.

Generation of code is as follows: To generate the code, the ASCII value of each character of the key is multiplied with the string-length of the key and with 2^i , where 'i' is the position of the character in the key, starting from position '0' as the starting position. Then we sum up the resultant values of each character, which we got from multiplying, and then each digit of the resultant sum are added to form the 'pseudo_code'. Then we generate the code from the pseudo_code by doing modular operation of pseudo_code by 16, i.e. code = (pseudo_code Modulus 16). If code==0, then we set code =pseudo_code

```
The Algorithm for this is as follows:Let us assume, pwd[] = key inserted by user pp= 2<sup>i</sup> , i=0,1,2,......n; n ∈ N.

Note: i can be treated as the position of each character of the key.

Step 1: p[] = pwd[]

Step 2: pp = 2<sup>i</sup>

Step 3: for (i=0;i < strlen(pwd); i++)

p[i] = pwd[i];

p[i] = p[i] * strlen(pwd) * pp;

csum = csum + p[i];

Step 4: while (csum ≠ 0)

c = csum Modulus 10;

pseudo_code=pseudo_code +c;

csum = csum / 10;

Step 5: code = (pseudo_code Modulus 16);
```

Note: strlen(pwd) is string-length of the pwd[] (key).

Generation of power_ex is as follows: Now, we generate power_ex from the pseudo_code generated from the above step. We add all the digits of the pseudo_code and assign it as temporary_power_ex. Then we do modular operation on temporary_power_ex with 3 and save the resultant as power_ex. i.e. power_ex = (temporary_power_ex Modulus code)

If $power_ex == 0$ OR $power_ex == 1$, then we set $power_ex = code$.

For example, if we choose the password, i.e. the key to be 'hello world'. Then, Length of pwd = 11 code = 10, power_ex = 4. Thus, we generate code and power_ex from the key provided by the user.

2.2. Bit Level Matrix-Cyclic Operation

Now, after the generation of 'code' and 'power_ex', the text, which needs to be encrypted, is taken up as a string and each charcter (for ASCII encoded text) or byte is broken up into bits (8-bit pattern). Then a matrix table is formed, which is of dimension (8 x 8), provided that the number of bytes is equal or more than 8, and keep on forming such matrices until all bytes of the message to be encrypted have been transformed into bit-wise matrix format. If the number of bytes is less than 8 then the matrix formed will have the dimension (m x 8), where 'm \leq =8'. In this matrix, we save the bits of each byte in the column of the matrix and save each byte in the row of the matrix. For example: if the text to be encrypted is 'aBc', then it can be represented in matrix form after extraction of bits in the following fashion:

Note: In the above example matrix we can see that the number of bytes is less than 8, so only 1 matrix is formed and the dimension of the matrix is (3 x 8), where m=3, which is <8. Now, after the matrices are created we perform cyclic operation [1] on the matrix several times, i.e. multiple times and form a new set of values. Matrix-cyclic [1] operation can be explained in the following example:

Table 1. Matrix								
Matrix	Bit 7	Bit 0						
(3 x 8)	(MSB)	6	5	4	3	2	1	(LSB)
a ->	0	1	1	0	0	0	0	1
B ->	0	1	0	0	0	0	1	1
c ->	0	1	1	0	0	0	1	1

Table 2. Real Matrix					
A	В	C	D		
L	M	N	E		
K	P	О	F		
T	Ī	Н	G		

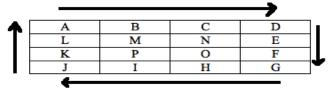


Figure 1. Cyclic Operation Starts

L	A	В	C
K	N	О	D
J	M	P	E
I	Н	G	F

Figure 2. Matrix after Cyclic Operation

We perform the cyclic operation 'n' number of times, where n= code, which is generated from the key. After the cyclic operation we again change back the binary value of the bytes into its decimal form i.e. the ASCII form.

Algorithm for this whole step:

Step 1: extract all bytes of the message into a string

Step 2: extract the bits of each byte from the string i.e. convert ASCII value of each byte to binary form

Step 3: save the bits in a 2 dimension array such as a[r][c], where $r \rightarrow row$ and $c \rightarrow row$ and $c \rightarrow row$

70 🗖 ISSN: 2089-3299

Step 4: r = each byte

c = each bit of that byte

Step 5: perform cyclic() 'n' times on a[r][c], where n = code

Step 6: convert the binary form to ASCII value (decimal form)

Step 7: store the result in text[]

Note: text[] is an array, where the ASCII value of the bytes after bit level encryption is stored.

2.3. Encrypting the Bit-Message using code and power ex (Modified Caesar Cipher Method)

Now we use the code and power_ex, generated from the key, to encrypt the bit level encrypted text. We extract the ASCII value of each character of the text, which is produced after bit level encryption, and add the code with the ASCII value of each character. Then with the resultant value of each character we add the (power_ex)ⁱ, where i is the position of each character in the string, starting from '0' as the starting position and goes up to n, where j=position of end character of the message to be encrypted, and if position = 0, then (power_ex)ⁱ = 0. It can be given by the formula:

```
text[i] = text[i] + code + (power_ex)^i
```

```
If, ASCII value of text[i] > 255, then set text[i] = (text[i] Modulus 255)
```

Note: 'i' is the position of each character in the text and text[] is the message to be encrypted, where text[i] denotes each character of the text[] at position 'i'.

For example, if the text to be encrypted is 'aaaa' and key=hello world, i.e. text[]=aaaa and pwd = hello world, then,

```
a^0 -> 97 + 10 + 0 = 107 -> k

a^1 -> 97 + 10 + 4 = 111 -> o

a^2 -> 97 + 10 + 16 = 123 -> \{

a^3 -> 97 + 10 + 64 = 171 -> «

where 0-3 are the positions of 'a' in text[] (as per formula given above)
```

The text 'aaaa' becomes 'ko{«' after execution of this Step. Since, the value of (power_ex)ⁱ increases with the increasing number of character (byte) i.e. with the increasing number of string length, so we have applied the method of **Modular Reduction** [8][9] to reduce the large integral value to a smaller integral value.

To apply Modular Reduction we apply the following algorithm:

Step 1: n = power_ex * code * 10 //generate a random number 'n' from code and power_ex

Step 2: calculate nth prime number

Step 3: For (i=0; i<string length[text]; i++)

Step 4: (power_ex)ⁱ Modulus (nth prime number)

Step 5: replace the value of (power_ex)¹ with the value generated in Step 4

Step 6: Next i

Following the previously mentioned steps, we can reduce the value of (power_ex)ⁱ to a significantly smaller usable number.

3. DECRYPTION

The above processes of encryption of SD-AREE method can be reverse engineered to get back the original text (message) and thus decryption of the encrypted text can be executed. In case of decryption of matrix operation of cycling method, the cycling process can be reversed, i.e. the cycling method is executed in reverse direction, to get back the original text.

The main formulae used for decryption is:

```
text[i] = text[i] - code - (power ex)^i
```

```
Note: If, ASCII value of text[i] < 0, then set
```

text[i] = (text[i] Modulus 255)

'i' is the position of each character in the text and text[] is the message to be encrypted, where text[i] denotes each character of the text[] at position 'i'.

4. RESULTS AND DISCUSSIONS

In this section, we provide the results of our tested methos, SD-AREE Cryptographic technique, which will hence prove the effectiveness of the method used. In the following table few results are given:

Table 3. Table result from encrypted

Table 3. Table result from encrypted				
Text to be Encrypted	Encrypted Text			
aaaaa	@X¢Ù\$			
111aaaaaaaa111	Ù@rÉÛ`ù~o®?"Ô*			
ааааааааааааа	Óš²©Û			
	pÙM>□oÄ□i			
aabbccdd	@X²ÈÚâp[¥			
he is good	D_²šãä1ù5ĐÔ			
11fff11	(ztÎÆùb			
ўўўўўўўўў	• *o,s}~ox			
St. Xavier's is an autonomous college	{• szzon*~y*~ kuo*• z* pÙM>Ž			
January 16, 2012 is the 152 Foundation Day of St. Xavier's. Fr.	5Y¶Ìñ			
Principal joined the staff and students in a small but meaningful	{Ù5{□4{ú'aM/			
celebration.	ðï2Îfá8ü†□ t_‰œ¼			
	R^÷iÀò□¶			
	xpw0∢C\□:q\`ÓšJx • ~u			
	~^€ 0s‡ò~aFh,0x}`Lp*aL PÊ:hqnenxA4]p c w			
	1 E.liquelixA4Jp c w			

From the above results, it can be seen that, all the repetitive terms are excluded from the encrypted text and it can never be figured out just from the encrypted text that there was any repetition in the text message. SD-AREE is a provable good method to exclude repetitive terms, but, it is also evident from the results shown above, that SD-AREE is not a very good cryptographic method to encrypt a full text, i.e. it is not a full proof encryption technique. And this problem can be avoided by adding other encryption techniques with this method. For this reason this method is meant to be used with other cryptographic methods as a cryptographic module in order to make those methods strong.

72 ISSN: 2089-3299

4.1. Discussions and Limitations of SD-AREE:

SD-AREE method should never be treated as a lone method for encryption, but this method is a cryptographic method, which exclude the repetitive characters from the text message, which is to be encrypted. To make SD-AREE a fully strong encryption technique, other encryption methods should be added with SD-AREE method. In most of the recent encryption techniques, symmetric key, which is used for encryption, is mostly 16 –bits long. So, for SD-AREE method, if a 16-bit key is provided for encryption and if the ASCII value of the bit is 255,then,

```
csum = _{i=1}^{16}\Sigma 255 * i * (2)<sup>i</sup>
= 2404388880,
then, code = 45 and
power_ex = 9 [According to SD-AREE method]
```

And if the number of bits in the symmetric key increases, then there is a possibility that the value of power_ex may increase too, and this is a problem. If the value of power_ex is very big then the value of (power_ex)ⁱ will be even larger, and since this value is used in SD-AREE encryption method, so the value may be very large to store in memory. This problem may arise if SD-AREE method is used to encrypt large text files or any other type of large files. So, to do away with this problem, we have included the step in 'power_ex' generation:

```
power_ex = (temporary_power_ex Modulus code);
If power_ex == 0 OR power_ex == 1, then we set power_ex = code.
```

Note: To do away with the above stated problem the author have provide this provision; although, this problem can be handled by using modular reduction to reduce the large integral value to suitable form to compute the SD-AREE method. But, this provision may be changed as per user or the cryptographer, and is always welcomed to change this part as needed.

5. SPECTRAL ANALYSIS OF FREQUENCY OF CHARACTERS USING SD-AREE

One of the classical cryptanalysis method used is by detecting the frequency of characters in the encrypted text (message). So to test the effectiveness of SD-AREE method, spectral analysis of the frequency of characters are closely observed. Using SD-AREE method we ran many analysis and tested different strings as input and used various methods of cryptanalysis. To show the usefulness and integrity of this cryptographic module, we used spectral analysis of the frequency of characters.

Table 4. Encrypting Palindrome using SD-AREE

Message	Encrypted Message
aaaaaaaabbbbaaaaaaaa	@X²ÉÛâp[Ÿ?"□"([`Eð

In Fig 2.2 we show the spectral analysis of the string of 'aaaaaaaaabbbbaaaaaaaaa'.

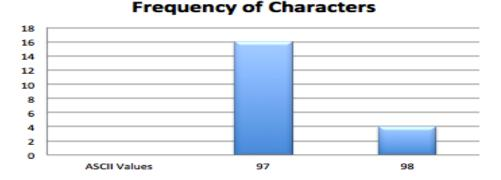


Figure 3. Spectral Analysis of frequency of characters of string 'aaaaaaaaabbbbaaaaaaaaa'

After using SD-AREE method we encrypted the string 'aaaaaaaabbbbaaaaaaaa', which is a palindrome, and as an output we got ' $@X^2 \acute{E} \acute{U} \^{ap} [\ddot{Y}? "\Box" ([\dot{E} \eth"), which is the encrypted string after using SD-AREE method (shown in Table 1.1). Fig 2.2 shows the spectral analysis of the frequency of characters of the encrypted string. From the figures it is evident that SD-AREE method is very effective to exclude repetition and provide no trace of that in the encrypted text.$

ASCII Values 2 11 28 40 63 64 69 88 91 96 112 128 147 159 178 201 208 219 226 240

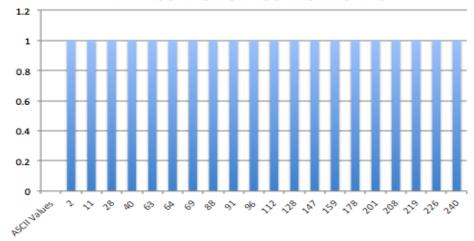


Figure 4. Spectral Analysis of Frequency of Characters of the Encrypted String of the Palindrome

Table 5. Encrypting a Ascending String using SD-AREE

Message	Encrypted Message
aaaabbbbccccddddeeeeffff	@X²ËÝão^®?"□´<3∖À□ÙŸμ_^‰ê

As another test case, 'aaaabbbbccccddddeeeeffff' is taken as input string and the encrypted string using SD-AREE method is '@X²ËÝão^®?" \square '<3\à \square ÙŸ μ _^\%ê'. Encryption using SD-AREE is shown in Table 1.2. Fig 2.3 shows the spectral analysis of frequency of characters of the string 'aaaabbbbccccddddeeeeffff' and Fig 2.4 shows the spectral analysis of frequency of characters of the encrypted string.

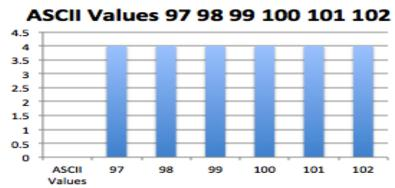
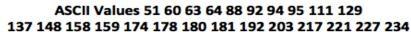


Figure 5. Spectral Analysis of Frequency of Characters of the String 'aaaabbbbccccddddeeeeffff'

74 ISSN: 2089-3299



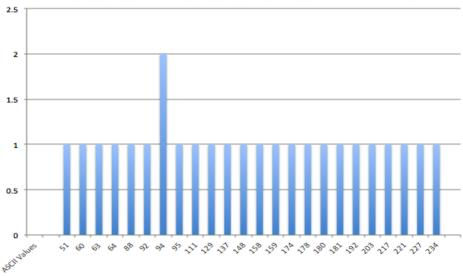


Figure 6. Spectral Analysis of Frequency of Character of Encrypted String

Thus from the spectral analysis of the SD-AREE method, it is evident that SD-AREE is successful to exclude the evidence of repetitive terms (bytes) from a message, which is needed to be encrypted.

5.1. General Cryptanalysis

If we analyze the above SD-AREE method, then we can see that the use of polynomial function in the method have significantly increased the strength of encryption. Not only this, but the inclusion of bit-level encryption along with byte-level encryption has also increased the security of the cryptographic method. Although this technique is based on the Caesar Cipher method but modifying Caesar Cipher by introducing random polynomial function and modular reduction have made a strong cryptographic method. This helps the encrypted text to be almost impossible to be detected by including repetitive bytes or characters and it also makes the method strong against Differential Attack (Differential Cryptanalysis).

6. PERFORMANCE ANALYSIS

The performance of the SD-AREE cryptographic method are tested extensively by taking different inputs. The following table shows the performance (on basis of time taken):

INPUTS	TIME TAKEN TO ENCRYPT	TIME TAKEN TO DECRYPT
64 Bytes of any type of Message (Generally text containing Alpha-Numeric)	1 sec	1 sec
128 Bytes of any type of Message (Generally text containing Alpha-Numeric)	1 sec	1 sec
512 Bytes of any type of Message (Generally text containing Alpha-Numeric)	2 secs	2 secs
1024 Bytes of any type of Message (Generally text containing Alpha-Numeric)	5 secs	5 secs

Table 6 Performance on basis of time

Thus from the above table we can see that as the number of bytes in a message increase, the time taken to encrypt or decrypt also increases. The following graph shows 'the increase in time' Vs 'the increase in bytes of the message':

IJINS ISSN: 2089-3299 □ 75

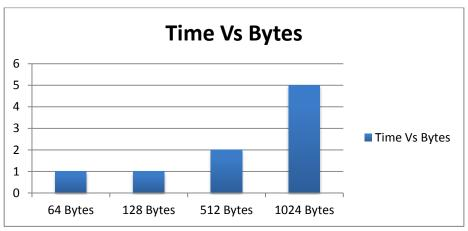


Figure 7. Time Taken to Encrypt and Decrypt vs Bytes in a Message

From the above graph, it is evident that for maximum of 128 bytes per block of message (data), SD-AREE method works well and takes only 1 second time for encryption and decryption. Since, Modular Reduction is used in this SD-AREE method, the time taken for encryption and deryption also increases because Modular Reduction of large numbers needs massive computation. But, this problem can be easily solved by integrating software and hardware acceleration to speed up the computation of Modular Reduction.

7. CONCLUSION AND FUTURE WORK

SD-AREE cryptographic method can be used to exclude any type of repetition from the message. The method can also be used with other encryption techniques present in the world, so that those encryption techniques can be made stronger and the possibility of breaking those encryption techniques or retrieving the key can be avoided by excluding the evidence of repetitive terms from the message, which is to be encrypted. In this way, we can avoid the possibility of cryptanalysis and differential cryptanalysis (differential attack) occurring for an encryption technique. The method, SD-AREE, can be further be optimized and performance of the method can be improved by using improved techniques to reduce the time taken for Modular Reduction applied in this method. We are already working on this problem and trying to integrate software and hardware acceleration with SD-AREE technique to speed up the computational part of the method.

ACKNOWLEDGEMENTS

Somdip Dey expresses his gratitude to all his fellow students and faculty members of the Computer Science Department of St. Xavier's College [Autonomous], Kolkata, India, for their support and enthusiasm. He also thanks Dr. Asoke Nath, professor and founder of Computer Science Department of St. Xavier's College (Autonomous), Kolkata, for his constant support and helping out with the preparation of this paper.

REFERENCES

- [1]. Symmetric Key Cryptography using Random Key generator: Asoke Nath, Saima Ghosh, Meheboob Alam Mallik: "Proceedings of International conference on security and management (SAM'10" held at Las Vegas, USA Jull 12-15, 2010), P-Vol-2, 239-244(2010).
- [2]. A new Symmetric key Cryptography Algorithm using extended MSA method: DJSA symmetric key algorithm, Dripto Chatterjee, Joyshree Nath, Suvadeep Dasgupta and Asoke Nath: Proceedings of IEEE CSNT-2011 held at SMVDU(Jammu) 3-5 June, 2011, Page-89-94.
- [3]. New Symmetric key Cryptographic algorithm using combined bit manipulation and MSA encryption algorithm: NJJSAA symmetric key algorithm: Neeraj Khanna, Joel James, Joyshree Nath, Sayantan Chakraborty, Amlan Chakrabarti and Asoke Nath: Proceedings of IEEE CSNT-2011 held at SMVDU(Jammu) 03-06 June 2011, Page 125-130.
- [4]. Advanced Symmetric key Cryptography using extended MSA method: DJSSA symmetric key algorithm: Dripto Chatterjee, Joyshree Nath, Soumitra Mondal, Suvadeep Dasgupta and Asoke Nath, Jounal of Computing, Vol3, issue-2, Page 66-71,Feb(2011).

76 □ ISSN: 2089-3299

[5]. Advanced Steganography Algorithm using encrypted secret message: Joyshree Nath and Asoke Nath, International Journal of Advanced Computer Science and Applications, Vol-2, No-3, Page-19-24, March (2011). [6] Symmetric key Cryptography using modified DJSSA symmetric key algorithm, Dripto Chatterjee, Joyshree Nath, Sankar Das, Shalabh

- [6]. Cryptography and Network, Willian Stallings, Prentice Hall of India.
- [7]. Cryptography & Network Security, B.A.Forouzan,;Tata-Mcgraw Hill Book Company
- [8]. Peter Montgomery, "Modular Multiplication Without Trial Division," Math. Computation, Vol. 44, pp. 519–521, 1985.
- [9]. W. Hasenplaugh, G. Gaubatz, and V. Gopal, "Fast Integer Reduction," 18th IEEE Symposium on Computer Arithmetic (ARITH '07), pp. 225–229, 2007.
- [10]. http://www.purdue.edu/discoverypark/gk12/downloads/Cryptography.pdf [ONLINE] [Retrieved on 10/04/2012]
- [11]. http://en.wikipedia.org/wiki/Caesar_cipher [ONLINE] [Retrieved on 10/04/2012]

BIOGRAPHY OF AUTHORS



Somdip Dey is a final year (3^{rd}) student of Department of Computer Science of St. Xavier's College [Autonomous], Kolkata, India. He is also a Microsoft Student Partner (MSP) representing St. Xavier's College [Autonomous] from India.

E-mail: somdip007@hotmail.com, Somdip007@hotmail.com, Somdip.Dey@studentpartner.com