Est.	YORK
1841	ST JOHN
	UNIVERSITY

Hodgson, Philip, Jordan, Alastair ORCID:

https://orcid.org/0000-0002-7669-4753, Sinani, Charikleia ORCID: https://orcid.org/0000-0001-8942-8780, Charura, Divine ORCID: https://orcid.org/0000-0002-3509-9392 and Orange, Sam (2023) The relationship between physical function and psychological symptoms in Parkinson's Disease. A Systematic review and metaanalysis. CNS, Neuroscience and Therapeutics. CNS, Neuroscience and Therapeutics.

Downloaded from: http://ray.yorksj.ac.uk/id/eprint/9251/

The version presented here may differ from the published version or version of record. If you intend to cite from the work you are advised to consult the publisher's version:

Research at York St John (RaY) is an institutional repository. It supports the principles of open access by making the research outputs of the University available in digital form. Copyright of the items stored in RaY reside with the authors and/or other copyright owners. Users may access full text items free of charge, and may download a copy for private study or non-commercial research. For further reuse terms, see licence terms governing individual outputs. Institutional Repository Policy Statement



Research at the University of York St John For more information please contact RaY at <u>ray@yorksj.ac.uk</u> DOI: 10.1111/cns.14562

META-ANALYSIS

The relationship between physical function and psychological symptoms in Parkinson's disease: A systematic review and meta-regression analysis

Philip Hodgson^{1,2} | Alastair Jordan² | Charikleia Sinani² | Divine Charura²

¹Tees, Esk and Wear Valleys NHS Foundation Trust, York St John University, York, UK

²York St John University, York, UK

Samuel T. Orange³

³Newcastle University, Newcastle upon Tyne, UK

Correspondence

Philip Hodgson, Physiotherapy, West Park Hospital, Edward Pease Way, Darlington DL2 2TS, UK. Email: philip.hodgson@nhs.net

Abstract

Aims: This systematic review and meta-regression aimed to examine available literature reporting measures of physical function, anxiety, and/or depression and whether any relationships exist between these measures in individuals with Parkinson's disease. **Methods:** MEDLINE, CINAHL, AMED, and APA PsychInfo databases were systematically searched. Screening, quality assessment, and data extraction were completed alongside meta-regression analysis.

Results: Of 1175 studies retrieved, 40 were selected for analysis with only one study assessing the relationship between physical and psychological outcomes within their cohort. A total of 27 studies were also eligible for meta-regression analysis—a total sample of 1211 participants. Meta-regressions of five combinations of paired physical and psychological outcomes showed a significant moderating effect of symptoms of depression (Beck Depression Inventory) on mobility (Timed-Up-and-Go test; coefficient=0.37, 95% Cl 0.09 to 0.65, p=0.012) and balance (Berg Balance Score) scores (coefficient=-1.25, 95% Cl -1.77 to -0.73, p < 0.001).

Conclusion: Although physical and psychological outcomes of interest were used in all included studies, only one examined their relationship. Our analysis suggests that symptoms of depression may influence measures of mobility and balance. Specifically, as the severity of symptoms of depression increases, performance on measures of mobility and balance worsens.

KEYWORDS

meta-regression, Parkinson's disease, physical, psychological, symptom interaction, systematic review

1 | INTRODUCTION

Parkinson's disease (PD) is a multifaceted neurodegenerative condition impacting upon many aspects of an individual's physical and psychological well-being. PD is the second most common neurodegenerative disease,¹ and the most common neurodegenerative movement disorder worldwide,² with prevalence tending to increase with age.³ It is expected that by 2040, the global incidence of PD

This is an open access article under the terms of the Creative Commons Attribution License, which permits use, distribution and reproduction in any medium, provided the original work is properly cited.

2 of 26

VII FY-CNS Neuroscience & Therapeutics

will exceed 12 million.⁴ The three main physical symptoms of PD are tremors, muscle stiffness, and slowness of movement.⁵ In addition, PD can impact an individual's mental well-being, with symptoms of depression, delusions, paranoia, hallucinations, and PD-associated dementia commonplace resulting directly from PD itself or through medication side effects.⁶

It is well documented that individuals with PD present with higher incidences of mental health (MH) problems such as depression, anxiety, schizophrenia, and psychotic symptoms when compared to the general population.^{7.8} More specifically, up to 40% of people with PD (PwPD) will have depression⁹ or anxiety,¹⁰ whereas this figure is only 17% in the general population.¹¹ Current NICE guidelines¹² do not address or provide specific recommendations for MH problems in this population, instead referring to existing generic guidelines on depression in adults with chronic health problems and how to access allied health professionals (e.g., physiotherapists and PD nurse specialists). This is a striking contrast to other neurological conditions such as multiple sclerosis, where guidelines include specific recommendations for regular cognitive, emotional, or MH screening.^{13,14}

Evidence in older populations suggests a relationship between physical and psychological presentations.¹⁵ There is, however, a paucity of evidence to substantiate such a relationship in the PD population. From available evidence, it has been suggested that PwPD feel that anxiety may amplify their physical symptoms,¹⁶ and when they become more anxious the incidences of freezing of gait increase.¹⁷ To add to this, a number of studies have suggested that as anxiety increases, so does the severity of motor symptoms as assessed using the Unified Parkinson's Disease Rating Scale (UPDRS).¹⁸⁻²¹ Although these studies show that there might be an association between physical function and psychological symptoms, it is not well understood. It should also be noted that the UPDRS is a global measure of PD severity and includes both motor and non-motor domains. This relationship is yet to be confirmed in more specific measures of physical function such as balance and mobility, or considering other psychological symptoms associated with PD.^{22,23} It is our belief that there is likely to be an intrinsic link between physical and psychological symptoms in PD, with the purpose of this review being to investigate this based on work completed to date.

A narrative review published in 2018 suggested the need for further research to better understand the influence of non-motor symptoms on gait and function in PD.²⁴ To our knowledge, there has been no systematic review of literature reporting outcomes for both physical and psychological measures in individuals with PD. Given the proportion of individuals with PD impacted by psychological symptoms, future work has the potential to improve the understanding of any interaction between physical and psychological symptoms.

This systematic review and meta-regression analysis aimed to examine available literature reporting outcome measures of physical function, anxiety, and depression; and whether any relationships exist between these measures in individuals with PD. Prior to undertaking this review, it was hypothesized that while many studies commonly collect data for both physical and psychological outcomes in PD research, there will be limited evidence exploring the potential relationship between these outcomes.

2 | METHODS

This review was reported following the preferred reporting items for systematic reviews and meta-analyses (PRISMA) guidelines²⁵ and the review protocol was registered on PROSPERO: CRD42021281392. Ethical approval was obtained from York St John University (STHEC0045).

2.1 | Search strategy

Database searching was undertaken on 10/23/2021. PH independently and systematically searched four databases (MEDLINE, CINAHL, AMED, and APA PsychInfo) from their date of inception until 10/22/2021. A consistent search strategy was used for each database. Table 1 provides details of the search terms used. Reference lists of all included articles were screened to identify additional studies of interest.

2.2 | Inclusion and exclusion criteria

Following database searching, remaining articles were screened as summarized by the PICOS acronym. Participants: Diagnosis of PD, aged 18 or older. Intervention: Not applicable. Comparison: Not applicable. Outcomes: Inclusion of a physical and psychological outcome measure of interest (see Table 2). Study design: All quantitative study designs are included. Only papers published in peer-reviewed journals and written in English were included, with language screening initially undertaken using automation tools available within the database and subsequently checked manually.

The physical outcome measures of interest were based on the recommendations by the European Physiotherapy Guideline for Parkinson's disease,²⁶ whereas the psychological outcomes were selected from those used in clinical settings alongside pilot searching of previous work in the area. Physical outcomes include: 10-Minute Walk Test (10MW)²⁷; 6-Minute Walk Test Distance (6MWT)²⁸; Rapid Turns²⁹; Modified Parkinson Activity Scale (M-PAS)³⁰; Timed-Up-And-Go Test (TUG)³¹; Push and Release³²; Berg Balance Scale (BBS)³³; Five times Sit to Stand (FTSTS)³⁴; Dynamic Gait Index (DGI)³⁵; Functional Gait Assessment (FGA)³⁶; and Mini-Balance Evaluation Systems Test (Mini-BEST).³⁷ Psychological outcomes include: Anxiety–Parkinson's Anxiety Scale (PAS)³⁸; Beck Anxiety Inventory (BAI)³⁹; State-Trait Anxiety Inventory (STAI)⁴⁰; Generalized Anxiety Disorder Assessment (GAD-7)⁴¹; Hospital Anxiety and Depression

TABLE 1 Search terms used and level searched.

1. Keyword (Abstract)		2. Keyword (Abstract)		3. Keyword (All Text)		4. Keyword (All Text)
Parkinson*	AND	"Mental Health"	AND	Physiotherap*	AND	"Activit* of Daily Living"
OR		OR		OR		OR
PD		"Mental Illness""		Rehab*		ADL
		OR		OR		OR
		"Mental Disorder"		Therap*		"Everyday Tasks"
		OR		OR		OR
		"Psych [*] Illness"		"Physical Activit*"		"Routine Tasks"
		OR		OR		OR
		Anxi*		Exercis*		Functio*
		OR				
		Depression				
		OR				
		"Psychiatric Disorder"				
		OR				
		SMI				
5. Keyword (All Text)		6. Keyword (Abstract)				
Well-being	NOT	"Personality Disorder"				
OR						
Wellbeing						
OR						
"Quality of Life"						
OR						
QOL						
OR						
"Standard of Living"						
OR						
Independ?nce						

Scale (HADS)⁴²; Depression—Beck Depression Inventory-II (BDI-II)⁴³; Hamilton Depression Rating Scale (HAM-D)⁴⁴; Geriatric Depression Scale (GDS-15)⁴⁵; and Hospital Anxiety and Depression Scale (HADS).⁴² All outcome measures were selected based on existing evidence demonstrating good validity and reliability within the PD population.

Two researchers (PH and AJ) independently screened the titles and abstracts of relevant literature before completing further full-text screening to assess eligibility. Both screening stages were completed using an Excel workbook customized for the review process. Any disagreement was discussed, and if a consensus could not be reached, guidance was available from a third reviewer (CS). Studies were grouped by outcome and then by outcome pairings for synthesis. All relevant studies identified were included in the systematic review; however, only incidences where five or more studies used the same combination of physical and psychological outcomes were included in the meta-regression analysis. This decision was based on evidence that the 95% confidence interval (CI) included the final estimate in 83% of meta-analyses after five studies.⁴⁶

2.3 | Data extraction and quality assessment

CNS Neuroscience & Therapeutics

Data extraction was performed by two reviewers (PH and AJ) independently. Discrepancies were resolved through discussion, with a third reviewer (CS) available for consultation if necessary. A standardized pre-piloted Excel spreadsheet was used to extract the following data: lead author; publication date; country; population; study design; intervention type; sample size; age; stage of PD; and details of physical and psychological outcome measures used, including group-level mean and SDs at baseline. It was necessary to extract group-level data as many studies did not report wholesample mean and SD data. Baseline data for each outcome of interest was used to avoid the impact of any study interventions. Authors were contacted in cases of missing or unclear information where required.

The Quality Assessment Tool for Quantitative Studies developed by the Effective Public Health Practice Project (EPHPP) was used to assess the quality of included studies.⁴⁷ This tool evaluates seven domains: selection bias; study design; confounders; blinding; data collection method; withdrawals and drop-outs; and intervention

Physical outcome r	neasures	TABLE 2	Outcome me
Gait	10 MW (10m Walk Test), 6MWT (6 Minute Walk Distance), Rapid Turns, M-PAS (Modified Parkinson Activity Scale), and TUG (Timed-Up- And-Go Test)		
Balance	Push and Release, Berg Balance Scale, M-PAS Chair (Modified Parkinson Activity Scale-Chair), FTSTS (Five Times Sit to Stand), M-PAS Gait (Modified Parkinson Activity Scale-Gait), TUG (Timed-Up-And-Go Test), Rapid Turns, DGI (Dynamic Gait Index), FGA (Functional Gait Assessment), and Mini-BESTest (Mini Balance Evaluation Systems Test)		
Transfers	M-PAS Bed (Modified Parkinson Activity Scale–Bed), M-PAS Chair (Modified Parkinson Activity Scale–Chair), FTSTS (Five times Sit to Stand), and TUG (Timed Up-And-Go Test)		
Physical Capacity	6MWT (6 Minute Walk Distance) with Borg 6-20		
Psychological outc	ome measures		
Anxiety	PAS (Parkinson's Anxiety Scale), BAI (Beck Anxiety Inventory), STA (State-Trait Anxiety Inventory), GAD-7 (Generalized Anxiety Disorder Assessment), and HADS (Hospital Anxiety and Depression Scale)		
Depression	Depression–BDI-II (Beck Depression Inventory-II), Ham-D (Hamilton Depression Rating Scale), PHQ-9 (Patient Health Questionnaire), GDS-15 (Geriatric Depression Scale), and HADS (Hospital Anxiety and Depression Scale)		

integrity. Each domain is scored as strong, moderate, or weak, and studies can be classified as strong, moderate, and weak overall. This tool has appropriate content and construct validity as well as good intra- and inter-rater reliability.^{48,49}

Initial training, independent scoring, and consensus discussion for two papers were completed by all assessors prior to full scoring being undertaken. Concurrent and independent quality assessment was performed by two reviewers (PH and AJ). Any disagreements between reviewers were resolved through discussion, with a third reviewer available (CS) when necessary.

2.4 | Analysis

Study authors were contacted to request raw data or correlation coefficients for the physical and psychological outcomes of interest; however, a lack of responses precluded a meta-analysis of correlation coefficients. Consequently, meta-regression analyses of group-level data for physical and psychological outcomes were completed to test whether the psychological outcome score at baseline moderated the physical function score at baseline.⁵⁰ Physical function data from each group (mean and variance) were pooled in a random-effects, multi-level meta-analysis that accounted for nonindependence of data. The model was fitted with the maximumlikelihood estimation and studies were weighted according to the inverse of the sampling variance. The meta-analysis produced a weighted average in the physical outcome score across all studies. The mean psychological outcome scores in each group were then entered into the meta-analysis model as a covariate, which allowed us to test whether the psychological scores statistically moderated the physical function weighted average. Analyses were completed for the following variables used in the same studies: 6MWT and

BDI; BBS and BDI; TUG and BDI; TUG and GDS; and BBS and GDS. The *p*-value from Cohen's Q-test was used as a measure of heterogeneity. Statistical analyses were conducted in R version 4.0.02 (R Foundation for Statistical Computing). Statistical significance was set at p < 0.05. Data are presented from the meta-regression as model coefficient with corresponding 95% CI and *p*-value.

3 | RESULTS

3.1 | Literature selection

Figure 1 shows the PRISMA flow diagram. In total, 1175 studies were identified, with 265 progressing to full-text review. The systematic review consisted of 40 studies,⁵¹⁻⁹⁰ consisting of 18 randomized controlled trials,^{52,54,57,58,60,61,66-71,76,78,79,81,83,87} 5 clinical control trials,^{53,63,65,72,89} 11 cohort studies,^{55,56,59,62,73,75,82,84-86,90} 2 co-hort analytic studies,^{74,77} 1 case-control study,⁵¹ and 3 other.^{64,80,88} Twenty-seven of these studies⁵¹⁻⁷⁷ were eligible for inclusion in the meta-regression analysis giving a total sample of 1211 PD participants.

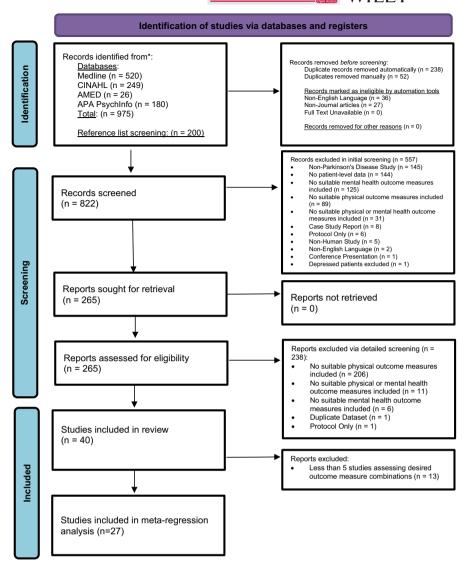
3.2 | Study and participant characteristics

Key study details including title, authors, and year published are summarized in Table 3. This table also includes details of the study population, exclusion criteria, and outcome measures completed within the study.

Year of publication ranged from 2002⁹⁰ to 2021,^{56-59,64,80,88} and sample sizes from 9⁵⁵ to 474.⁷⁸ Where reported, the mean group age of participants ranged from 58.23 years⁵⁶ to 72.38 years.⁵⁹ All studies only included PwPD, with only two studies^{51,74} allocating to

FIGURE 1 PRISMA flow diagram.

CNS Neuroscience & Therapeutics _____-WILEY-



sedentary versus non-sedentary groups based on participant selfreported characteristics.

While 13 studies reported that participants experienced idiopathic PD, ^{54–57,60,67,73,75,79–81,86,89} the majority did not report the type of PD. All but five studies^{38,40,42,43,54} reported the Hoehn and Yahr status of participants, with most including participants at stages I to III, and only seven studies^{59,66,73,78,80,88,90} including participants at stage IV.

Exclusion criteria varied across studies. Most common reasons for exclusion included: ongoing cognitive issues such as MMSE score < 24 or dementia; presence of other neurological, cardiovascular, or orthopedic condition; use of mobility aids; frequent falls; inability to read or speak English; or BDI score > 40.

3.3 | Outcome measures

The most common outcome measures used by included studies were as follows. Physical: 6MWT (13/40 (32.5%)^{51-58,63,69,70,81,87}); TUG (22/40 (55.0%)^{51,54-60,63-65,67-69,71,72,74,79,82,84-86}); and BBS (16/40 (40.0%)^{54,55,59,61-64,66,69,70,73,75-77,84,85,89}); and Psychological:

BDI (19/40 (47.5%)^{51-58,61,67-71,73,74,76,77,83}) and GDS (12/40 (30.0%)^{59,60,62-66,72,75,78,81,83,87}).

Table 4 shows details of the physical and psychological outcome measures used together within the included studies. The most common physical outcome measures used in conjunction were the 6MWT and BDI ($10/40 (25.0\%)^{51-58,69,70}$), TUG and BDI ($11/40 (27.5\%)^{51,54-58,67-69,71,74}$), TUG and GDS ($6/40 (15.0\%)^{59,60,63-65,72}$), BBS and BDI ($8/40 (20.0\%)^{54,55,61,69,70,73,76,77}$), and BBS and GDS ($6/40 (15.0\%)^{59,62-64,66,75}$).

While all studies included in this review collected data for both physical and psychological outcomes, only one directly investigated the potential relationship between physical (DGI) and psychological (HADS) outcomes collected.⁸⁸

3.4 | Study quality assessment

Initial agreement between reviewers across all seven domains for all studies was 246/280 (87.9%) instances, Kappa=0.749, indicating substantial inter-rater reliability.⁹¹ This level of agreement is in line

TABLE 3 Study characteristics.

Article Title	Author(s)	Year published	Intervention setting	n	Population	Exclusion criteria
Physical activity in patients with Parkinson's disease: a holistic approach based on the ICF model	Aktar B, Balci B, Donmez Colakoglu B	2020	No intervention	60 (25 sedentary PD, 35 non- sedentary PD)	PD H&Y Stages <4	Standardized Mini-Mental State Examination score < 24; H&Y > 4, be unable to walk with help or without help for at least 10min, neurological condition (other than PD), orthopedic and cardiovascular disease; surgical history related to PD
A randomized controlled cross-over trial of aerobic training versus Qigong in advanced Parkinson's disease	Burini D, Farabollini B, lacucci S, Rimatori C, Riccardi G, Capecci M, Provinciali L, Ceravolo MG	2006	Small groups (Location unclear)	26 PD patients	PD H&Y Stages 2-3	Severe cognitive impairment (MMSE < 24), concomitant severe neuro, cardio, or orthopedic disorder, contraindications for CPET or aerobic training, physio, or rehab 2 months prior
The efficacy of exercise programs for Parkinson's disease: Tai Chi versus combined exercise	Cheon SM, Chae BK, Sung HR, Lee GC, Kim JW	2013	Group (Location unclear)	23 Female PD patients	PD H&Y Stages 2-3	Severe motor complications, dementia, or psychiatric symptoms that would prevent participating in exercise program regularly
Multicenter, randomized controlled trial of PDSAFE, a physiotherapist- delivered fall prevention program for people with Parkinson's disease	Chivers Seymour K, Pickering R, Rochester L, Roberts HC, Ballinger C, Hulbert S, Kunkel D, Marian IR, Fitton C, McIntosh E, Goodwin VA, Nieuwboer A, Lamb SE, Ashburn A	2019	Home based	474 PD patients	PD H&Y Stages 1-4	Unclear
Effects of a Nordic Walking program on motor and non-motor symptoms, functional performance, and body composition in patients with Parkinson's disease	Cugusi L, Solla P, Serpe R, Carzedda T, Piras L, Oggianu M, Gabba S, Di Blasio Andrea, Bergamin M, Cannas A, Marrosu F, Mercuro G	2015	City Park	20 Idiopathic PD patients	PD H&Y Stages 1-3	MMSE < 24, unavailability for the intervention, debilitating or vision impairment impeding full participation, and disorders affecting clinical assessment of disease
Effects of an adapted physical activity program on motor and non-motor functions and quality of life in patients with Parkinson's disease	Cugusi L, Solla P, Zedda F, Loi M, Serpe R, Cannas A, Marrousa F, Mercuro G	2014	Group (Location unclear)	9 Idiopathic PD patients	PD H&Y Stages 1-3	MMSE < 24, unavailability for the intervention, debilitating or vision impairment impeding full participation, and disorders affecting clinical assessment of disease
The effects of arm crank training on aerobic capacity, physical performance, quality of life, and health-related disability in patients with Parkinson's disease	Dafü Figen, √áimen √B, Dofüu O	2021	Unclear (likely clinic/ gym based)	13 Idiopathic PD patients	PD H&Y Stages 1-3	Receipt of physio/rehab 6 months prior, regular exercise, chronic metabolic, cardiopulmonary, and neuromuscular diseases
Resistance training reduces depressive symptoms in elderly people with Parkinson's disease: a controlled randomized study	de Lima TA, Ferreira- Moraes R, Alves WMGDC, Alves TGG, Pimentel CP, Sousa EC, Abrahin O, Cortinhas- Alves EA	2019	Unclear (likely clinic/ gym based)	33 Idiopathic PD patients	PD H&Y Stages 1-3	MMSE < 24, unstable cardiovascular disease, neuro, cardio, orthopedic conditions, and uncontrolled diseases that impede safe engagement in exercise

		Relevant	Baseline physical outcom	es		Baseline psychologica	al outcomes
.	Relevant physical outcome	mental health outcome measures	6MWT				
Primary outcome	6MWT, TUG	used BDI, BAI	Sedentary Group: Median = 397.20m (IQR = 319.95- 456.60, Mean = 387.02 +/- 85.16); Non- Sedentary Group: Median = 440.10m (IQR = 393.60- 490.50, Mean = 445.78 +/-70.83)	TUG Sedentary Group: Median=8.86m (IQR=7.63-10.88, Mean=9.62 +/-2.76); Non- Sedentary Group: Median=7.65m (IQR=6.93-8.29, Mean=7.78 +/-1.2)	BBS	BDI Sedentary Group: Median = 11.00 (IQR = 5.50- 16.50, Mean = 12.32 +/- 9.41); Non-Sedentary Group: Median = 11.00 (IQR = 7.00- 16.00, Mean = 11.31 +/- 6.66)	GDS
UPDRS	6MWT	BDI, PDQ-39	Group 1: 419 m +/- 65 m (mean +/- SD); Group 2: 405 m +/- 44 m			Group 1: 10 +/- 0-29 (median +/- Range); Group 2: 15 +/- 0-29	
Unclear	6MWT	BDI	Combined Exercise: 362.1 m +/- 62.1 m; Tai Chi: 342.8 m +/- 63.9 m; Control: 354.8 m +/-47.6 m			Combined Exercise: 27.6 +/- 12.3; Tai Chi: 23.4 +/- 10.2; Control: 23.2 +/- 18.1	
Risk of repeating falls	Mini-BESTest, 5TSTS	GDS, PDQ-39					
Unclear	6MWT, 5TSTS, BBS, TUG	BDI	NW Group: 330.9 m +/-62.9 m (mean +/- SD); Control Group: 328.1 m +/- 59.8 m	NW Group: 8.8 +/- 2.8 (mean +/-SD); Control Group: 9.2 +/- 2.3	NW Group: 44.2 +/- 7.8 (mean +/-SD); Control Group: 45.2 +/- 6.9	NW Group: 14.8 +/- 9.2 (mean +/-SD); Control Group: 14.4 +/- 11.9	
Unclear	6MWT, 5TSTS, BBS, TUG	BDI	304.1 m +/- 121.7 m (mean +/- SD)	10.8 +/- 3.4 (mean+/- SD)	36.1 +/- 9.5 (mean +/-SD)	20.8 +/- 9.8 (mean +/-SD)	
Cardiorespiratory and physical performance evaluation	6MWT, TUG	BDI, PDQ-39	476.76 m +/- 57.06 m (mean +/- SD), 477 (360-560) (median, min-max)	9.94 +/- 2.05 (mean +/- SD), 9.65 (8.05-15.80) (median, min-max)		20.84 +/- 8.69 (mean +/-SD), 19.00 (8.00- 35.00) (median, min-max)	
Depressive Symptoms	TUG	HAM-D, PDQ-39					

(Continues)

8 of 26 WILEY- CNS Neuroscience & Therapeutics

TABLE 3 (Continued)

		Year				
Article Title	Author(s)	published	Intervention setting	n	Population	Exclusion criteria
Predictors of physical activity levels in individuals with Parkinson's disease: a cross-sectional study	Feliciano JS, Rodrigues SMA, de Carvalho Lana R, Polese JC	2021	No intervention	50 Idiopathic PD patients	PD H&Y Stages 0-4	For other neuro diseases, MMSE < 13 if illiterate, 18 if elementary and middle education, or 26 if HE
The effects of functional training, bicycle exercise, and exergaming on walking capacity of elderly patients with Parkinson's disease: a pilot randomized controlled single- blinded trial	Ferraz DD, Trippo KV, Duarte GP, Neto MG, Bernardes Santos KO, Filho JO	2018	Outpatient clinic	62 Idiopathic PD patients	PD H&Y Stages 2-3	Visual or hearing impairment, joint and muscle disease preventing exercise, chronic uncontrolled disease (hypertension, diabetes, myocardial infarction, angina, arrhythmias, substance abuse, and contraindications for exercise (ACSM)) Exercise prog 6 months prior and resistance training 12 months prior
KICK OUT PD: Feasibility and quality of life in the pilot karate intervention to change kinematic outcomes in Parkinson's disease	Fleisher JE, Sennott BJ, Myrick E, Niemet CJ, Lee M, Sanghvi M, Liu Y, Ouyang B, Hall DA, Comella CL, Chodosh J	2020	Community group	15 PD patients	PD H&Y Stages 1-3	>20 miles from participating in karate studio, atypical PD, H&Y>4, severe psychiatric disorders, severe anxiety or depression requiring inpatient hospitalization or suicidal ideation within 30 days, previous participation in martial arts or boxing programs, and inability to commit to attending 2× classes for 10× weeks
Effectiveness of a dance-physiotherapy combined intervention in Parkinson's disease: a randomized controlled pilot trial	Frisaldi Elisa, Bottino P, Fabbri M, Trucco M, De Ceglia A, Esposito Nadia, Barbiani D, Camerone EM, Costa F, Destefanis C, Milano E, Massazza G, Zibetti M, Lopiano L, Benedetti F	2021	Group (Location unclear)	38 Idiopathic PD patients	PD H&Y Stages 1-2	H&Y>2, UPDRS P3>32, cognitive impairment, severe orthopedic comorbidities, and used walking aids, Could not guarantee their presence for the whole study period
Body awareness training in the treatment of wearing-off-related anxiety in patients with Parkinson's disease: results from a pilot randomized controlled trial	Ghielen I, van Wegen EEH, Rutten S, de Goede CJT, Houniet-de Gier M, Collette EH, Burgers-Bots IAL, Twisk JWR, Kwakkel G, Vermunt K, van Vliet B, Berendse HW, van den Heuvel OA	2017	Group (Location unclear)	38 PD patients	PD H&Y Stages 2-3	MMSE < 24, insufficient motivation, other neuro, orthopedic, cardiopulmonary disease
Nordic Walking and Walking in Parkinson's disease: a randomized single-blind controlled trial	Granziera S, Alessandri A, Lazzaro A, Zara D, Scarpa A	2021	Group—Hospital Rehab Garden	32 PD patients	PD H&Y Stages 2-3	Parkinsonism (multisystemic atrophy, supranuclear progressive palsy, Parkinson-dementia, vascular parkinsonism), Mini-Mental Parkinson Test <24/30, any comorbidity contraindicating moderate- intensity physical exercise, and other neurological diseases with motor involvement

HODGSON ET AL.

CNS Neuroscience & Therapeutics

		Relevant nt mental health	Baseline physical outcom	ies	Baseline psychological outcomes		
Primary outcome	physical out outcome me		6MWT	TUG	BBS	BDI	GDS
Unclear	Mini-BESTest	PHQ-9					
6MWT	6MWT, 10m Walk Test	GDS, PDQ-39					
Feasibility	TUG	HADS					

UPDRS	6MWT, TUG, Mini- BESTest	BDI, STAI, PDQ-39	Experimental Group: 497 m +/- 76.69 m (mean +/- SD), 500 (480:551) (median, Q1:Q3); Control Group: 526 m +/- 91.54 m, 541 (475:594) (median, Q1:Q3)	Experimental Group: 7.22 +/- 1.15 (mean +/- SD), 7 (6:8) (median, Q1:Q3); Control Group: 6.56 +/- 1.22, 6 (6:8) (median, Q1:Q3)	Experimental Group: 6.53 +/- 5.06 (mean +/-SD), 5 (2:9) (median, Q1:Q3); Control Group: 7.84 +/- 7.46, 5 (3:14) (median, Q1:Q3)
Self-efficacy	10m Walk Test	BAI, BDI, PDQ-39			

UPDRS	6MWT, 10m Walk Test, TUG	BDI, PDQ-39	Total Sample: 415.7 m +/- 109.7 m (mean +/- SD); Treatment Group: 389.4 m +/- 122.3 m; Control Group: 442.0 m +/- 91.7 m	Total Sample: 12.1 +/- 14.9 (mean +/- SD); Treatment Group: 15.9 +/ 20.6; Control Group: 8.4 +/- 2.3	Total Sample: 11.2 +/- 6.9 (mean +/- SD); Treatment Group: 11.3 +/- 5.5; Control Group: 11.1 +/- 8.3
-------	--------------------------------	-------------	--	---	---

HODGSON ET AL.

TABLE 3 (Continued)

-WILEY- CNS Neuroscience & Therapeutics

Article Title	Author(s)	Year published	Intervention setting	n	Population	Exclusion criteria
Functional outcomes of an integrated Parkinson's disease wellbeing program	Horne JT, Soh D, Cordato DJ, Campbell ML, Schwartz RS	2020	Group (Location unclear)	135 PD patients	PD H&Y Stages 1-3	Significant neuropsychiatric disturbance including severe depression, Significant cognitive impairment
Exercise management using a mobile app in patients with Parkinsonism: prospective, open-label, single-arm pilot study	Kim A, Yun SJ, Sung K-S, Kim Y, Jo JY, Cho H, Park K, Oh B-M, Seo HG	2021	Patient-determined location (Home-based)	21 PD and atypical Parkinsonism patients	PD H&Y Stages 2-4	Severe cog or physical impairment, Hoehn 5, meeting recommended exercise
Effects of group, individual, and home exercise in persons with Parkinson's disease: a randomized clinical trial	King LA, Wilhelm J, Chen Y, Blehm R, Nutt J, Chen Z, Serdar A, Horak FB	2015	Various	58 Idiopathic PD patients	Mild or Severe PD	Need assistance with ADL, unable to speak or read in English, other exercise study 12 months prior, >10 h/week, participate in conflicting study, mod- severe cog impairment, and lack transportation
Turo (Qi Dance) program for Parkinson's disease patients: randomized, assessor blind, waiting- list control, partial crossover study	Lee HJ, Kim SY, Chae Y, Kim MY, Yin C, Jung WS, Cho KH, Kim SN, Park HJ, Lee H	2018	Unclear, Potentially unsupervised	32 PD patients	PD H&Y Stages 1-3	Other neurological or cognitive impairments (K-MMES 4 20), having received any exercise therapy within the preceding 3 months
A structural model of health-related quality of life in Parkinson's disease patients	Lee J, Choi M, Jung D, Sohn YH, Hong J	2015	No intervention	217 PD patients	Not advanced PD	Cognitive impairment, dementia, and bedbound
Impacts of an exercise program and motivational telephone counseling on health- related quality of life in people with Parkinson's disease	Lee J, Choi M, Yoo Y, Ahn S, Jeon JY, Kim JY, Byun JY	2020	Group (Sports facility) plus telephone	42 PD patients	PD H&Y Stages 0-3	Medication change within 4 weeks, cog impairment, severe neuro, orthopedic, cardiopulmonary, mental disorders, and exercise 2× week for 30 min or more.
Neural networks associated with quality of life in patients with Parkinson's disease	Nakano T, Kajiyama Y, Revankar GS, Hashimoto R, Watanabe Y, Kishima H, Ikeda M, Mihara M, Mochizuki H, Hattori N	2021	No intervention	247 PD patients	PD - Stage(s) unclear	Unclear
Health-related quality of life and physical function in individuals with Parkinson's disease after a multidisciplinary rehabilitation regimen—a prospective cohort feasibility study	Nielsen C, Siersma V, Ghaziani E, Beyer N, Magnusson SP, Couppé C	2020	Inpatient rehabilitation	214 PD patients	PD H&Y Stages 1-3	Psychiatric or geriatric, requiring day care, medicine or drug addiction, prior rehabilitation offered previously, other neuro diseases
Effects of robotic treadmill training on functional mobility, walking capacity, motor symptoms, and quality of life in ambulatory patients with Parkinson's disease: a preliminary prospective longitudinal study	Paker N, Bugdayci D, Goksenoglu G, Sen A, Kesiktas N	2013	Outpatient clinic	10 Idiopathic PD patients	PD H&Y Stages 1-3	Cognitive or cooperation disorder, another neurological disorder, uncontrolled hypertension, orthostatic hypotension, cardiovascular system disorder, or rigidity that interferes with walking or deep brain stimulator implantation

CNS Neuroscience & Therapeutics

		Relevant	Baseline physical outcon	nes		Baseline psychological outcomes		
Primary outcome	Relevant physical outcome measures used	mental health outcome measures used	6MWT	TUG	BBS	BDI	GDS	
Unclear	TUG, 10m Walk Test, BBS	PDQ-39, DASS-21						
Exercise amount	BBS, TUG	GDS, PDQ-39		13.87 +/- 7.82 (mean±SD), range=7-42	48.38 +/- 9.84 (mean +/-SD), range=21-56		9.48 +/- 3.42 (mean +/-SD)	
РРТ	Mini-BESTest, TUG	GDS, PDQ-39		Home: 11.3 +/- 0.9 (mean +/- SD); Individual: 10.9 +/ 3.5; Class: 13.2 +/ 8.9			Home: 7.4 +/- 4.8 (mean +/- SD); Individual: 9.5 +/- 4.9; Class: 7.0 +/- 5.9	
UPDRS	BBS	BDI			Turo Group: 53.0 +/- 2.5 (mean +/- SD); Control Group: 53.2+/-3.3	Turo Group: 11.2 +/- 7.2 (mean +/-SD); Control Group: 13.3 +/- 7.7		
UPDRS	BBS (Korean)	GDS			50.88 +/- 5.86 (mean +/- SD), Range=15-56		5.72 +/- 4.33 (mean +/-SD), Range=0-15	
Unclear	TUG, BBS, 6MWT	GDS		Experimental Group: 9.44 +/- 1.52 (mean +/- SD); Control Group: 9.41 +/- 2.83	Experimental Group: 52.32 +/- 2.77 (mean +/- SD); Control Group: 51.89 +/- 3.40		Experimental Group: 7.45 +/- 5.28 (mean +/-SD); Control Group: 3.45 +/- 3.53	
Unclear	TUG, BBS, 10 m Walk Test	HAM-D, GDS, PDQ-39		Unavailable	Unavailable		Unavailable	

PDQ-39 TUG HADS Functional TUG, 10m Walk HADS, mobility Test PDQ-39 and walking capacity

11 of 26

ILEY

12 of 26 WILEY- CNS Neuroscience & Therapeutics

TABLE 3 (Continued)

Article Title	Author(s)	Year published	Intervention setting	n	Population	Exclusion criteria
DRUM-PD: the use of a drum circle to improve the symptoms and signs of Parkinson's disease (PD)	Pantelyat A, Syres C, Reichwein S, Willis A	2016	Community group	20 PD patients	PD - Stage(s) unclear	Unable to consent, did not have objective bradykinesia on UPDRS, unable to walk or stand without support, unable/willing to participate for full 6 weeks
Nordic walking and free walking improve the quality of life, cognitive function, and depressive symptoms in individuals with Parkinson's disease: a randomized clinical trial	Passos-Monteiro E, B Schuch F, T Franzoni L, R Carvalho A, A Gomeñuka N, Becker M, Rieder CRM, Andrade A, G Martinez F, S Pagnussat A, A Peyré-Tartaruga L	2020	University setting	33 pd patients	PD H&Y Stages 1-4	Surgical procedures within 6 months, heart disease or uncontrolled BP, myocardial infarction within 12 months, pace maker, stroke, neuro disease, acute pain, or prosthesis making walking impossible.
Tango for treatment of motor and non-motor manifestations in Parkinson's disease: a randomized control study	Rios Romenets S, Anang J, Fereshtehnejad S-M, Pelletier A, Postuma R	2015	Dance studio	40 Idiopathic PD patients	PD H&Y Stages 1-3	Patients unable to stand for at least 30 min or walk for ≥3 m without an assistive device, dementia (defined according to MDS dementia criteria), severe hearing and vision problems, change in dopaminergic therapy over the preceding 3 months, serious medical conditions which precluded dancing or could be worsened by exercise, more than 3 falls in the 12 preceding months, and other medical conditions which could affect study participation (e.g., drug abuse/ alcoholism)
Exercise increases caudate dopamine release and ventral striatal activation in Parkinson's disease	Sacheli MA, Neva JL, Lakhani B, Murray DK, Vafai N, Shahinfard E, English C, McCormick S, Dinelle K, Neilson N, McKenzie J, Schulzer M, McKenzie DC, Appel-Cresswell S, McKeown MJ, Boyd LA, Sossi V, Stoessl AJ	2019	Group (Location unclear)	35 PD patients	PD H&Y Stages 1-3	In Supplemental Online Material
Sardinian folk dance for individuals with Parkinson's disease: a randomized controlled pilot trial	Solla P, Cugusi L, Bertoli M, Cereatti A, Della Croce U, Pani D, Fadda L, Cannas A, Marrosu F, Defazio G, Mercuro G	2019	Group (Location unclear)	20 PD patients	PD H&Y Stages 0-3	H&Y>3, dementia, atypical Parkinson's disease, drugs not for PD, complementary disability or autonomic issues, health contraindications
The effects of mindfulness meditation-based complex exercise program on motor and nonmotor symptoms and quality of life in patients with Parkinson's disease	Son HG, Choi E-O	2018	Community group	63 PD patients	PD H&Y Stages 1-3	>3 H&Y Scale, Clinically unstable, Unable to communicate, unable to walk independently, previous experience of alternative therapies
Self-reported depression and anxiety are correlated with functional disability in Parkinson's disease	Still A, Hale L, Swain N, Jayakaran P	2021	No intervention	19 PD patients	PD H&Y Stages 1-4	Comorbidities affecting gait and balance, unable to follow instructions, >4 on 1.1 of MDS-UPDRS

HODGSON ET AL.

CNS Neuroscience & Therapeutics

WILEY

		Relevant	Baseline physical outcom			Baseline psychologic	al outcomes
	Relevant physical outcome	mental health outcome measures					
Primary outcome	measures used	used	6MWT	TUG	BBS	BDI	GDS
Quality of Life	TUG	PDQ-39, GDS		Drum Group: 10.2 +/- 2.6 (mean +/- SD); Control Group: 7.8 +/- 1.1			Drum Group: 3.0 +/- 4.5 (mean +/-SD); Control Group: 0.4 +/- 0.7
Quality of Life	BBS	GDS			NW Group: 51.19 +/- 1.2 (mean +/-SD); FW Group: 47.44 +/- 2.5		NW Group: 2.8 +/- 0.3 (mean +/-SE); FW Group: 4.6 +/- 0.4 (mean +/-SE)
UPDRS	TUG, Mini- BESTest	BDI		Tango Group: 7.4 +/- 2.0 (mean +/-SD); Control Group: 7.9 +/- 2.5		Tango Group: 7.9 +/- 6.6 (mean +/-SD); Control Group: 7.7 +/- 5.3	
fMRI	TUG	BDI		Aerobic Group: 9.94 +/- 1.52 (mean +/-SD); Control Group: 11.95 +/- 5.12		Aerobic Group: 8.21 +/- 6.26 (mean +/-SD); Control Group: 9.77 +/- 8.06	
UPDRS	6MWT, BBS, 5TSTS, TUG	BDI	Dance Group: 330.7 m +/- 120.48 m (mean +/- SD); Control Group: 333.28 m +/- 120.07 m	Dance Group: 6.9 +/- 1.04 (mean +/-SD); Control Group: 7.43 +/- 1.18	Dance Group: 40.0 +/- 3.5 (mean +/-SD); Control Group: 37.3 +/- 5.2	Dance Group: 14.10 +/- 3.45 (mean +/-SD); Control Group: 13.67 +/- 4.47	
Unclear	6MWT	GDS, STAI					
Linelees	DCI						

Unclear DGI HADS

17555949, 2024, 2, Downloaded from https://onlinelibrary.wiley.com/doi/10.1111/cns.14562 by Test, Wiley Online Library on [13/02/2024]. See the Terms and Conditions (https://onlinelibrary.wiley.com/terms-and-conditions) on Wiley Online Library for rules of use; OA articles are governed by the applicable Creative Commons License

14 of 26 WILEY- CNS Neuroscience & Therapeutics

TABLE 3 (Continued)

		Year				
Article Title Vastly different exercise programs similarly improve Parkinsonian symptoms: a	Author(s) Tollár J, Nagy F, Hortobágyi T	published 2019	Intervention setting Small groups-Hospital outpatient physio gym	n 74 PD patients	Population PD H&Y Stages 2-3	Exclusion criteria MMSE < 24, BDI > 40, severe cardiac disease, uncontrolled diabetes, stroke, brain injury, seizure
randomized clinical trial						disorder, deep brain stimulation, ortho surgery, pacemaker, hemophilia, motor fluctuations, and LD dyskinesia.
A high-intensity multicomponent agility intervention improves Parkinson patients' clinical and motor symptoms	Tollár J, Nagy F, Kovács N, Hortobágyi T	2018	Small groups-Hospital gym	55 PD patients	PD H&Y Stages 2-3	Cognitive impairment (Mini- Mental State Examination score < 24), depression (Beck Depression Inventory score > 40), severe cardiac disease (including congestive heart failure, ischemic disease, presence of pacemaker, and orthostatic hypotension), uncontrolled diabetes, history of stroke, traumatic brain injury, seizure disorder, or current participation in a self- directed or formal group exercise program
A pilot study to evaluate multi-dimensional effects of dance for people with Parkinson's disease	Ventura MI, Barnes DE, Ross JM, Lanni KE, Sigvardt KA, Disbrow EA	2016	Group (Location unclear)	15 PD patients	PD H&Y Stages 1-2	History of stroke, significant head trauma, prior neurosurgery, significant vision impairment, atypical PD, and MMSE < 25
Dance for PD: a preliminary investigation of effects on motor function and quality of life among persons with Parkinson's disease (PD)	Westheimer O, McRae C, Henchcliffe C, Fesharaki A, Glazman S, Ene H, Bodis- Wollner I	2015	Group–Dance centre based	12 Idiopathic PD patients	PD H&Y Stages 1-4	Unclear
Effect of simplified Tai Chi exercise on relieving symptoms of patients with mild-to-moderate Parkinson's disease	Zhu M, Zhang Y, Pan J, Fu C, Wang Y	2019	Inpatient/Outpatient (location unclear)	41 Idiopathic PD patients	PD H&Y Stages 1-3	Neuro deficit other than PD, severe dementia, inability to understand protocol, psychiatric illness, unable to walk unaided, medication-affecting balance or attention, current participation in exercise prog
Short-term effectiveness of intensive multidisciplinary rehabilitation for people with Parkinson's disease and their carers	Trend P, Kaye J, Gage H, Owen C, Wade D	2002	Day Hospital	118 PD patients	PD H&Y Stages 1-4	Unclear
Habitual exercisers versus sedentary subjects with Parkinson's disease: multimodal PET and fMRI study	Sacheli MA, Murray DK, Vafai N, Cherkasova MV, Dinelle K, Shahinfard E, Neilson N, McKenzie J, Schulzer M, Appel-Cresswell S, McKeown MJ, Sossi V, Jon Stoessl A	2018	No intervention	17 PD patients	PD H&Y Stages 1-3	Atypical PD, cog impairment, depression, unstable cardiovascular/resp disease, osteoarthritis, other neuro disease

Wiley

		Delevert	Deseline wherein 1			Decelin - www. L. L. L.	
	Relevant physical outcome	Relevant mental health outcome measures	Baseline physical outcom	ICS		Baseline psychologica	
Primary outcome	measures used	used	6MWT	TUG	BBS	BDI	GDS
UPDRS	BBS, BESTest, DGI, 6MWT	BDI	Exergaming: 204.6 m +/- 34.94 m (mean +/- SD); Cycling: 222.4 m +/- 40.85 m; Control: 270.2 +/- 90.66		Exergaming: 23.6 +/- 3.60 (mean +/- SD); Cycling: 22.7 +/- 4.24; Control: 26.3 +/- 5.21	Exergaming: 12.4 +/- 2.75 (mean +/- SD); Cycling: 12.7 +/- 3.24; Control: 12.4 +/- 2.94	
MDS-UPDRS (M-EDL)	TUG	BDI, PDQ-39		Experimental Group: 16.1 +/- 3.7 (mean +/-SD); Control Group: 18.6 +/- 4.2		Experimental Group: 17.0 +/- 5.3 (mean +/-SD); Control Group: 18.0 +/- 10.6	
Feasibility/ acceptability	TUG	GDS		Intervention Group: 11.8 +/- 2.0 (mean +/-SD); Control Group: 17.9 +/- 8.0			Intervention Group: 4.4 +/- 2.4 (mean +/-SD); Control Group: 6.3 +/- 2.6
UPDRS	BBS	BDI, PDQ-39			Better Functioning Group: 54.5 +/- 1.9 (mean +/- 5D); Worse Functioning Group: 41.0 +/- 12.6	Better Functioning Group: 5.7 +/- 4.4 (mean +/-SD); Worse Functioning Group: 15.3 +/- 11.6	
UPDRS	BBS	HAM-D, PDQ-39					
Unclear	10m Walk Test	HADS					
Dopamine Release via PET Scan	TUG	BDI		Habitual Exercise Group: 7.55 +/- 0.85 (mean +/-SD); Sedentary Group: 11.34 +/- 4.09		Habitual Exercise Group: 4.00 +/- 3.94 (mean +/- SD); Sedentary Group: 11.06 +/- 6.92	

(Continues)

CNS Neuroscience & Therapeutic

Article Title	Author(s)	Year published	Intervention setting	n	Population	Exclusion criteria
Wii Fit balance board playing improves balance and gait in Parkinson's disease	Mhatre PV, Vilares I, Stibb SM, Albert MV, Pickering L, Marciniak CM, Kording K, Toledo S	2013	Group (Location unclear)	10 Idiopathic PD patients	PD H&Y Stages 2.5-3	MMSE < 24, PD medication change, uncontrolled orthostasis, coronary artery disease, fracture within 6 months, other neuro disease, untreated depression, acute illness, alcohol abuse, sig visual impairment, drug or inherited PD, physio within 1 month, use of Wii fit at home, camptocormia, and contraindications for exercise
Effect of virtual reality dance exercise on the balance, activities of daily living, and depressive disorder status of Parkinson's disease patients	Lee NY, Lee DK, Song HS	2015	Unclear	20 PD patients	PD - Stage(s) unclear	Unclear
Gait velocity and step length at baseline predict outcome of Nordic walking training in patients with Parkinson's disease	Herfurth M Godau J, Kattner B, Rombach S, Grau S, Maetzler W, Berg D	2015	Group (Outdoors)	22 PD patients	PD H&Y Stages 2-2.5	History of concurrent conditions affecting NW training, musculoskeletal, psychiatric problems, and dementia

TABLE 4 Combination of physical and psychological outcome measures reported.

		Psycho	Psychological outcome measures						
		PAS	BAI	STAI	GAD-7	HADS	BDI	HAM-D	GDS
Physical outcome measures	Timed 10 m Walk	0	1	0	0	2	2	1	2
	6MWT	0	1	2	0	0	10	0	3
	Rapid turns	0	0	0	0	0	0	0	0
	M-PAS	0	0	0	0	0	0	0	0
	TUG	0	1	1	0	3	11	2	6
	Push and Release	0	0	0	0	0	0	0	0
	BBS	0	0	0	0	0	8	2	6
	FTSTS	0	0	0	0	0	3	0	1
	DGI	0	0	0	0	1	1	0	1
	FGA	0	0	0	0	0	0	0	0
	Mini-Best	0	0	1	0	0	2	0	2

^aThis table shows all outcome measure combinations identified through article screening. Only combinations used by 5 or more studies are included in the meta-regression.

with previous work⁴⁹ comparing the Cochrane Collaboration Risk of Bias Tool (CCRBT) to the EPHPP.

Sixteen of the 40 studies included in the systematic review were rated as strong (40%^{55,57-61,66,69,70,78,81,83-85,87,90}), 15 as moderate (37.5%^{51-54,56,62,65,67,71,75,79,80,82,86,89}), and nine as weak (22.5%^{63,64,68,72-74,76,77,88}). Poor quality was due to recruitment (i.e., unrepresentative sample) n=11,^{52,56,63,65,68,73,74,76,79,86,88} incomplete blinding of assessors n=7,^{51,53,63,67,71,72,82} and difficulty ascertaining withdrawal rates n=4.^{54,68,76,77} For further details, please see Table 5.

3.5 | Meta-regression

3.5.1 | Sample heterogeneity

Cohen's Q-test confirmed the heterogeneity of the sample in all outcome combinations. 6MWT and BDI: Q (df=19)=17,866.1999, p < 0.0001; BBS and BDI: Q (df=13)=777.0983, p < 0.0001; TUG and BDI: Q (df=19)=112.3925, p < 0.0001; TUG and GDS: Q (df=9)=35.5070, p < 0.0001; and BBS and GDS: Q (df=5)=10.8870, p = 0.05.

Relevant		Baseline physical outcor	nes	Baseline psychological outcomes			
Primary outcome	Relevant physical outcome measures used	mental health outcome measures used	6MWT	TUG	BBS	BDI	GDS
Balance	DGI, BBS	GDS			48.8±3.2 (Mean +/- SE)		5.4±1.7 (Mean +/- SE)
Unclear	BBS	BDI			Experimental Group: 46.0 +/- 1.3 (mean +/-SD); Control Group: 45.0 +/- 1.3	Experimental Group: 20.4 +/- 0.9 (mean +/-SD); Control Group: 21.2 +/- 1.3	
UPDRS	BBS	BDI			54 (44-56), Median (Range)	1 (1–24), Median (Range)	

3.5.2 | Coefficients

Analysis showed that higher scores in TUG were associated with higher scores on BDI (coefficient = 0.3675, 95% Cl 0.0901 to 0.6450) and GDS (coefficient = 0.4481, 95% Cl -0.2111 to 1.1073). Shorter 6MWT distances were associated with higher BDI scores (Coefficient = -2.2732, 95% Cl -9.8007 to 5.2543), while lower BBS scores were associated with higher BDI (Coefficient = -1.2518, 95% Cl -1.7687 to -0.7349) and GDS scores (Coefficient = -0.2205, 95% Cl -1.3136 to 0.8727).

3.5.3 | Moderating effects

Analysis showed a significant moderating effect of BDI on BBS (F (df1=1, df2=12)=27.8439, p=0.0002) and TUG (F (df1=1, df2=18)=7.7446, p=0.0123). There was no significant moderating effect of BDI on 6MWT. Similarly, there were no significant moderating effects of GDS on TUG or BBS.

Figure 2 displays extracted group mean data.

4 | DISCUSSION

To the best of our knowledge, this was the first systematic review and meta-regression analysis to examine available literature reporting outcome measures of physical function, anxiety, and/or depression and whether any relationships exist between these measures in individuals with PD. Despite many studies routinely collecting data for both physical and psychological outcome measures, only one study examined this relationship.⁸⁸ Our exploratory meta-regression analysis of extracted baseline group-level mean data from previous studies suggests a trend for the physical ability of PwPD to reduce as symptoms of depression increase.

Still et al.⁸⁸ completed the only identified study that examined the relationship between physical and psychological outcome measures. Although the authors found significant correlations between participant-reported physical function and anxiety/depression, this was not the case between clinically assessed physical function and anxiety/depression. More specific, significant correlations were found between self-reported motor disability (MDS-UPDRS Part 2) and depression/anxiety (HADS).⁸⁸ Interestingly, this not only supports the hypothesis of a potential interaction between physical and psychological symptoms in PD but also a potential mismatch in this relationship between participant and clinician physical function assessments. Such discrepancy might be due to how individuals with PwPD perceive physical function in comparison to their clinicians.

Our meta-regression analysis showed that poorer functional ability with gait, balance, and transfers was associated with higher depression scores. Specifically, poorer functional ability with gait and physical capacity (6MWT) were associated with higher depression scores (BDI), while poorer balance (BBS) was associated with higher depression scores (BDI and GDS). Such findings suggest a potential interaction among gait, balance, transfer ability, and physical capacity, with symptoms of depression. The meta-regression

TABLE 5 Quality assessment.

Article Title Author(s) Physical activity in patients with Parkinson's disease: a holistic approach based on the ICF model A randomized controlled cross-over trial of aerobic training versus Qigong in advanced Parkinson's disease Provinciali L. Ceravolo MG The efficacy of exercise programs for Parkinson's disease: Tai Chi versus combined exercise Multicenter, randomized controlled trial of PDSAFE, a physiotherapistdelivered fall prevention program for people with Parkinson's Effects of a Nordic Walking program on motor and non-motor symptoms. functional performance and body composition in patients with Parkinson's disease Effects of an adapted physical activity program on motor and non-motor functions and quality of life in patients with Parkinson's disease The effects of arm crank training on aerobic capacity, physical Dağ F, Çimen ÖB, Doğu O performance, quality of life, and health-related disability in patients with Parkinson's disease Resistance training reduces depressive symptoms in elderly people with Parkinson's disease: a controlled randomized study Predictors of physical activity levels in individuals with Parkinson's disease: a cross-sectional study. The effects of functional training, bicycle exercise, and exergaming on walking capacity of elderly patients with Parkinson's disease: a pilot randomized controlled single-blinded trial KICK OUT PD: feasibility and quality of life in the pilot karate intervention to change kinematic outcomes in Parkinson's disease Effectiveness of a dance-physiotherapy combined intervention in Parkinson's disease: a randomized controlled pilot trial Body awareness training in the treatment of wearing-off related anxiety in patients with Parkinson's disease: results from a pilot randomized controlled trial Nordic Walking and walking in Parkinson's disease: a randomized singleblind controlled trial Functional outcomes of an integrated Parkinson's disease well-being program Exercise management using a mobile app in patients with Parkinsonism: prospective, open-label, single-arm pilot study Effects of group, individual, and home exercise in persons with Parkinson's disease: a randomized clinical trial Turo (Qi Dance) program for Parkinson's disease patients: randomized, assessor blind, waiting-list control, and partial crossover study Lee H A structural model of health-related quality of life in Parkinson's disease patients

- Impacts of an exercise program and motivational telephone counseling on health-related quality of life in people with Parkinson's disease
- Neural networks associated with quality of life in patients with Parkinson's disease
- Health-related quality of life and physical function in individuals with Parkinson's disease after a multidisciplinary rehabilitation regimen-a prospective cohort feasibility study

Aktar B, Balci B, Donmez Colakoglu B

- Burini D, Farabollini B, Iacucci S, Rimatori C, Riccardi G, Capecci M,
- Cheon SM, Chae BK, Sung HR, Lee GC, Kim JW
- Chivers Seymour K, Pickering R, Rochester L, Roberts HC, Ballinger C, Hulbert S, Kunkel D, Marian IR, Fitton C, McIntosh E, Goodwin VA, Nieuwboer A, Lamb SE, Ashburn A
- Cugusi Lucia, Solla Paolo, Serpe R, Carzedda T, Piras Luisa, Oggianu M, Gabba S, Di Blasio A, Bergamin M, Cannas A, Marrosu F, Mercuro G
- Cugusi L, Solla P, Zedda F, Loi M, Serpe R, Cannas A, Marrousa F, Mercuro G
- de Lima TA, Ferreira-Moraes R, Alves WMGDC, Alves TGG, Pimentel CP, Sousa EC, Abrahin O, Cortinhas-Alves EA
- Feliciano JS, Rodrigues SMA, de Carvalho Lana R, Polese, JC

Ferraz DD, Trippo KV, Duarte GP, Neto MG, Bernardes Santos KO, Filho JO

- Fleisher JE, Sennott BJ, Myrick E, Niemet CJ, Lee M, Sanghvi M, Liu Y, Ouyang B, Hall DA, Comella CL, Chodosh J
- Frisaldi Elisa, Bottino P, Fabbri M, Trucco M, De Ceglia A, Esposito N, Barbiani D. Camerone EM. Costa F. Destefanis C. Milano E. Massazza G. Zibetti M. Lopiano L. Benedetti F
- Ghielen I, van Wegen EEH, Rutten S, de Goede CJT, Houniet-de Gier M, Collette EH, Burgers-Bots IAL, Twisk JWR, Kwakkel G, Vermunt K, van Vliet B, Berendse HW, van den Heuvel OA

Granziera S, Alessandri A, Lazzaro A, Zara D, Scarpa A

Horne JT, Soh D, Cordato DJ, Campbell ML, Schwartz RS

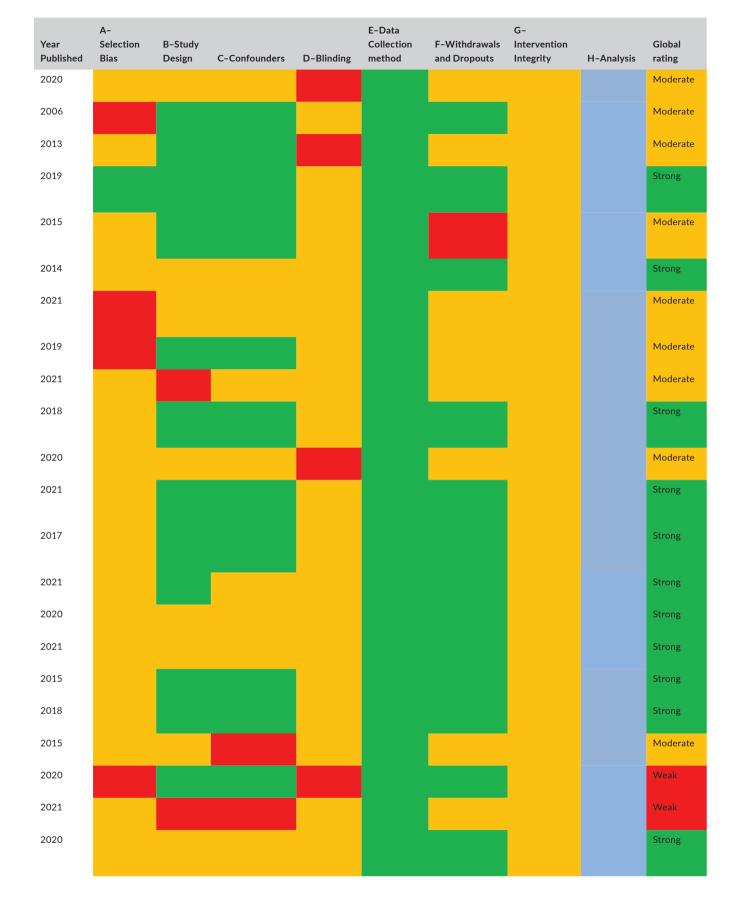
- Kim A, Yun SJ, Sung K-S, Kim Y, Jo JY, Cho H, Park K, Oh B-M, Seo HG
- King LA, Wilhelm J, Chen Y, Blehm R, Nutt J, Chen Z, Serdar A, Horak FB
- Lee HJ, Kim SY, Chae Y, Kim MY, Yin C, Jung WS, Cho KH, Kim SN, Park HJ,
- Lee J, Choi M, Jung D, Sohn YH, Hong J

Lee J, Choi M, Yoo Y, Ahn S, Jeon JY, Kim JY, Byun JY

- Nakano T, Kajiyama Y, Revankar GS, Hashimoto R, Watanabe Y, Kishima H, Ikeda M, Mihara M, Mochizuki H, Hattori N
- Nielsen C, Siersma V, Ghaziani E, Beyer N, Magnusson SP, Couppé C



HEN



(Continues)

175559

	594
	9,20
	824,
	12 [2
	0WI
	nloac
	ed f
	rom
,	ĥ
	s://o
	nline
	elib
	ary.
	wile
	v.co
	₿/d
	<u>9</u> /1
	<u>.</u>
	17
	ns.1.
	4562
	ş
	Test
	۲. ۲
	lev .
	Onli
	ine L
	Libra
•	1
,	8 2
	3/02
	2/202
	44
	See
	fe'
	Term
	ns ar
	d C
	onditi
	Ē
	ns (ht
	ns (https:/
	ns (https://onl
	ns (https://onlineli
	librar
	library.w
	library.wiley
	library.wiley
	library.wiley
	library.wiley.com/terms-a
	library.wiley.com/terms-and-c
	library.wiley.com/terms-and-con
	library.wiley.com/terms-and-condition
•	library.wiley.com/terms-and-conditions)
	library.wiley.com/terms-and-conditions) on
•	library.wiley.com/terms-and-conditions) on Wiley
•	library.wiley.com/terms-and-conditions) on Wiley Onli
	library.wiley.com/terms-and-conditions) on Wiley Online L
	library.wiley.com/terms-and-conditions) on Wiley Online Libra
	library.wiley.com/terms-and-conditions) on Wiley Online L
	library.wiley.com/terms-and-conditions) on Wiley Online Library for ru
	library.wiley.com/terms-and-conditions) on Wiley Online Library for 1
	library.wiley.com/terms-and-conditions) on Wiley Online Library for rules of u
	library.wiley.com/terms-and-conditions) on Wiley Online Library for ru
	library.wiley.com/terms-and-conditions) on Wiley Online Library for rules of use; OA art
	library.wiley.com/terms-and-conditions) on Wiley Online Library for rules of use; OA a
	library.wiley.com/terms-and-conditions) on Wiley Online Library for rules of use; OA articles are
	library.wiley.com/terms-and-conditions) on Wiley Online Library for rules of use; OA articles are gove
	library.wiley.com/terms-and-conditions) on Wiley Online Library for rules of use; OA articles are governe
•	library wiley com/terms-and-conditions) on Wiley Online Library for rules of use; OA articles are governed by
•	library.wiley.com/terms-and-conditions) on Wiley Online Library for rules of use; OA articles are governed by the
•	library.wiley.com/terms-and-conditions) on Wiley Online Library for rules of use; OA articles are governed by the app
•	library wiley com/terms-and-conditions) on Wiley Online Library for rules of use; OA articles are governed by the applicab
•	library.wiley.com/terms-and-conditions) on Wiley Online Library for rules of use; OA articles are governed by the applicable C
•	library.wiley.com/terms-and-conditions) on Wiley Online Library for rules of use; OA articles are governed by the applicable Creati
•	library.wiley.com/terms-and-conditions) on Wiley Online Library for rules of use; OA articles are governed by the applicable Creative C
•	library.wiley.com/terms-and-conditions) on Wiley Online Library for rules of use; OA articles are governed by the applicable Creative Con
•	library wiley com/terms-and-conditions) on Wiley Online Library for rules of use; OA articles are governed by the applicable Creative Commons
•	library.wiley.com/terms-and-conditions) on Wiley Online Library for rules of use; OA articles are governed by the applicable Creative Commons J
•	library wiley com/terms-and-conditions) on Wiley Online Library for rules of use; OA articles are governed by the applicable Creative Commons

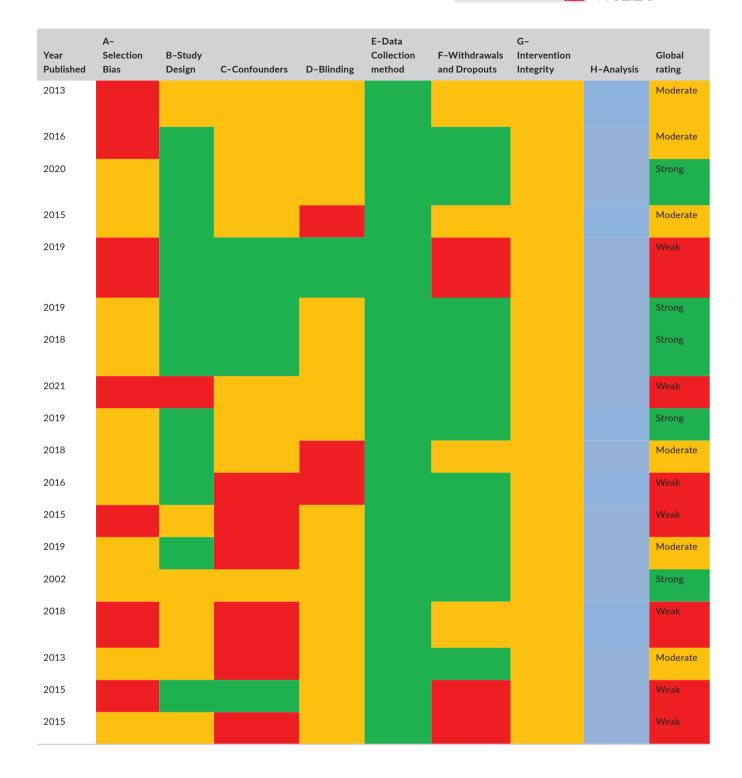
Article Title	Author(s)
Effects of robotic treadmill training on functional mobility, walking capacity, motor symptoms, and quality of life in ambulatory patients with Parkinson's disease: a preliminary prospective longitudinal study	Paker N, Bugdayci D, Goksenoglu G, Sen A, Kesiktas N
DRUM-PD: the use of a drum circle to improve the symptoms and signs of Parkinson's disease (PD)	Pantelyat A, Syres C, Reichwein S, Willis A
Nordic walking and free walking improve the quality of life, cognitive function, and depressive symptoms in individuals with Parkinson's disease: a randomized clinical trial	Passos-Monteiro E, B Schuch F, T Franzoni L, R Carvalho A, A Gomeñuka N, Becker M, Rieder CRM, Andrade A, G Martinez F, S Pagnussat A, A Peyré- Tartaruga L
Tango for treatment of motor and non-motor manifestations in Parkinson's disease: a randomized control study	Rios Romenets S, Anang J, Fereshtehnejad S-M, Pelletier A, Postuma R
Exercise increases caudate dopamine release and ventral striatal activation in Parkinson's disease	Sacheli MA, Neva JL, Lakhani B, Murray, Danielle K, Vafai N, Shahinfard E, English C, McCormick S, Dinelle K, Neilson N, McKenzie Jessamyn, Schulzer Michael, McKenzie DC, Appel-Cresswell S, McKeown MJ, Boyd LA, Sossi V, Stoessl AJ
Sardinian folk dance for individuals with Parkinson's disease: a randomized controlled pilot trial	Solla P, Cugusi L, Bertoli M, Cereatti A, Della Croce U, Pani D, Fadda L, Cannas A, Marrosu F, Defazio G, Mercuro G
The effects of mindfulness meditation-based complex exercise program on motor and nonmotor symptoms and quality of life in patients with Parkinson's disease	Son HG, Choi E-O
Self-reported depression and anxiety are correlated with functional disability in Parkinson's disease	Still A, Hale L, Swain N, Jayakaran P
Vastly different exercise programs similarly improve Parkinsonian symptoms: a randomized clinical trial	Tollár J, Nagy F, Hortobágyi T
A high-intensity multicomponent agility intervention improves Parkinson patients' clinical and motor symptoms	Tollár J, Nagy F, Kovács N, Hortobágyi T
A pilot study to evaluate multidimensional effects of dance for people with Parkinson's disease	Ventura MI, Barnes DE, Ross JM, Lanni KE, Sigvardt KA, Disbrow EA
Dance for PD: a preliminary investigation of effects on motor function and quality of life among persons with Parkinson's disease (PD)	Westheimer O, McRae C, Henchcliffe C, Fesharaki A, Glazman S, Ene H, Bodis-Wollner I
Effect of simplified Tai Chi exercise on relieving symptoms of patients with mild-to-moderate Parkinson's disease	Zhu M, Zhang Y, Pan J, Fu C, Wang Y
Short-term effectiveness of intensive multidisciplinary rehabilitation for people with Parkinson's disease and their carers	Trend P, Kaye J, Gage H, Owen C, Wade D
Habitual exercisers versus sedentary subjects with Parkinson's disease: multimodal PET and fMRI study	Sacheli MA, Murray DK, Vafai N, Cherkasova MV, Dinelle K, Shahinfard E, Neilson N, McKenzie J, Schulzer M, Appel-Cresswell S, McKeown MJ, Sossi V, Jon Stoessl A
Wii Fit balance board playing improves balance and gait in Parkinson's disease	Mhatre PV, Vilares I, Stibb SM, Albert MV, Pickering L, Marciniak CM, Kording K, Toledo S
Effect of virtual reality dance exercise on the balance, activities of daily living, and depressive disorder status of Parkinson's disease patients	Lee NY, Lee DK, Song HS
Gait velocity and step length at baseline predict outcome of Nordic walking training in patients with Parkinson's disease	Herfurth M, Godau J, Kattner B, Rombach S, Grau S, Maetzler W, Berg D

.

Note: Key: Green=Strong; Orange=Moderate; Red=Weak. Blue colour used to indicate no scoring related to this column.

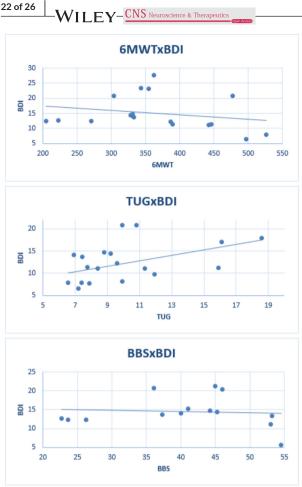
analysis also considered potential moderating effects between outcome measures. Interestingly, a significant moderating effect of depression (BDI) on gait, balance including transfer ability (TUG), and balance (BBS) was found. Our findings suggest that symptoms of depression may directly influence a reduction in physical performance in PwPD evident in outcome measures of gait, balance, and transfer ability. It is possible that such moderating effects may be partially explained by the fact that reduced physical functioning is more likely to increase reliance on others to complete aspects of daily living as the condition progresses.⁹² However, it is important to note that it is difficult to fully interpret such an effect due to the complexity of such interactions. While the meta-regression analysis conducted as part of this review focuses on the potential influence of psychological distress on physical function, any relationship is likely to be bi-directional in nature and that limited physical function has the potential to further influence psychological symptoms.

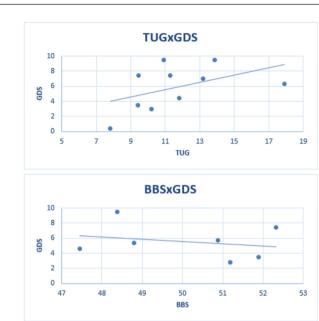




In comparison with Still et al., the results of our meta-regression analysis suggest that a relationship may exist between clinicianreported physical and participant-reported psychological outcome measures. Such contradictory findings may be due to authors using a combination of outcome measures not encountered in other studies and therefore, unable to include within our metaregression analysis. To add to this, some of the participants in Still et al.'s study reported psychological symptoms mostly classified as "normal to mild," and for this reason, their impact on the clinically reported scales might have been minimal.

Non-motor symptoms including cognitive, mood, autonomic, and sleep disturbances have been observed as a component of PD since its discovery,⁹³ and previous work has suggested that even at the earliest stages of PD, non-motor symptoms may impair patients' functional status and sense of well-being.⁹⁴ In addition, those who have been living with PD for longer are more likely to experience





Top Left; 6MWT plotted against BDI. Trendline showing BDI score increases as 6MWT distances reduces. Supports hypothesis of increased level of depression with worsening physical function.

Middle Left: TUG plotted against BDI. Trendline showing BDI score increases as TUG increases. Supports hypothesis of increased level of depression with worsening physical function.

Bottom Left: BBS plotted against BDI. Trendline showing BDI score increases as BBS reduces. Supports hypothesis of increased level of depression with worsening physical function.

<u>Top Right:</u> TUG plotted against GDS. Trendline showing GDS score increases as TUG increases. Supports hypothesis of increased level of depression with worsening physical function.

Middle Right: BBS plotted against GDS. Trendline showing GDS score increases as BBS reduces. Supports hypothesis of increased level of depression with worsening physical function.

FIGURE 2 Relationship between physical and psychological outcomes. Top left: 6MWT plotted against BDI. Trendline showing BDI score increases as 6MWT distances reduces. Supports hypothesis of increased level of depression with worsening physical function. Middle left: TUG plotted against BDI. Trendline showing BDI score increases as TUG increases. Supports hypothesis of increased level of depression with worsening physical function. Bottom left: BBS plotted against BDI. Trendline showing BDI score increases as BBS reduces. Supports hypothesis of increased level of depression with worsening physical function. Bottom left: BBS plotted against BDI. Trendline showing BDI score increases as BBS reduces. Supports hypothesis of increased level of depression with worsening physical function. Top right: TUG plotted against GDS. Trendline showing GDS score increases as TUG increases. Supports hypothesis of increases as BBS reduces. Supports hypothesis of increased level of depression with worsening physical function. Middle right: BBS plotted against GDS. Trendline showing GDS score increases as BBS reduces. Supports hypothesis of increased level of depression with worsening physical function. Middle right: BBS plotted against GDS. Trendline showing GDS score increases as BBS reduces. Supports hypothesis of increased level of depression with worsening physical function.

a larger number of symptoms, with impairment becoming more pronounced as the disease and its symptoms progress over time.⁹⁵ Despite previous research finding significant correlations between anxiety/depression and changes in gait characteristics,^{17,96–99} it is yet to translate into evidence of anxiety/depression impacting functional or motor disability assessed through clinical outcome measures recommended by the European Physiotherapy Guideline for Parkinson's Disease.²⁶

Our systematic review and meta-regression analysis had several strengths such as the use of multiple reviewers throughout all stages, and the high level of agreement between reviewers due to the comprehensive training prior to appraisal completion. In our review, 77.5% of included studies were rated as either strong or moderate indicating reasonable quality which strengthens our findings. The studies that were rated highly used transparent recruitment methods from multiple sources, fully blinded both participants and assessors to group allocation, and reported withdrawal rates and intervention integrity within their results. This review demonstrates that good-quality data have been collected as part of previous work, which is a source of untapped potential and would serve as a valuable tool in assessing the extent of any relationship between physical function and psychological symptoms in PD, providing evidence to improve clinical service provision.

While we took steps to strengthen this review, some limitations still remain. The inability to access the raw data or correlation coefficients of the included studies despite requesting these from the corresponding authors meant that meta-analysis was not possible, and for this reason, meta-regression analysis of grouplevel mean data was our only option. Although the UPDRS¹⁰⁰ is a commonly used outcome measure, it was not included in the list of outcome measures of interest for two reasons; first, it does not provide the same symptom specificity as the other included outcome measures, and second, it was not listed in the European Physiotherapy Guideline for Parkinson's disease.²⁶ We also chose to focus mainly on psychological measures of anxiety

CNS Neuroscience & Therapeutics

and depression excluding others such as apathy, motivation, and fatigue. Several studies excluded participants who had one of the following: cognitive problems; reduced mobility; advanced stage of PD; severe anxiety; and/or depression. Therefore, the findings reported here are based on individuals with less severe physical and psychological problems to preclude us from exploring any psychophysical interactions across the range of PD presentations. Finally, although we used a comprehensive literature search strategy, we did not perform a forward citation searching. Following this work, it is anticipated that clinicians and researchers will have increased awareness of the potential interaction between physical function and psychological symptoms in PD. A step towards physical and psychological services working more closely together may be for predominantly physical health-orientated promanuscript. fessionals such as PD Nurses, Physiotherapists, and Neurologists/ GPs to increase screening for depression in PwPD presenting with lower levels of physical functioning. At this point onward referrals to psychological services could be made in cases where concerns are identified. Improved monitoring of relevant physical outcomes review. predictive of changes in psychological presentation has the potential to improve the detection and treatment of psychological symptoms

Future research should continue to investigate treatments focused on enhancing physical capacity and improving aspects such as mood. Ideally, researchers will begin to evaluate the relationship between physical and psychological variables within their cohorts, allowing a comprehensive meta-analysis. In addition, work considering the perspectives of PwPD and clinicians relating to psychophysical symptom interactions would be beneficial. Our final suggestion is for an objective study to monitor changes in both physical function and psychological symptoms over time, alongside investigation of the potential mismatch between how clinician-rated and participant self-reported measures of physical function correlate with psychological measures.

5 CONCLUSION

experienced by PwPD.

This systematic review and meta-regression analysis highlighted that despite both physical and psychological outcome measure data being routinely collected in many studies in PwPD, only one study included in this review directly examined their relationship. Our exploratory meta-regression analysis showed a trend for the functional physical ability of PwPD to reduce as scores of depression outcomes increase, showing a significant moderating effect of depression on gait, balance, and transfer performance. This supports the existence of a complex relationship between the physical and psychological symptoms of PD which warrants further investigation, including how any relationship between physical function and psychological symptoms develops as the condition progresses. This work highlights the need for a more integrated mind-body approach to clinical and research practice which can only benefit PwPD. Clinicians with physical health-focused roles

such as PD Nurses, Physiotherapists, and Neurologists/GPs should screen individuals at risk for depression, and refer them to psychological services where needed. Future research is required to uncover the true extent of any psychophysical symptom interaction in PD, alongside considering the views of PwPD about any impact on their daily lives.

ACKNOWLEDGMENTS

All authors were involved in the design of this review. PH completed database searching. PH and AJ completed screening and quality assessment of articles. CS was available to act as a third reviewer. SO assisted with the processing and completion of the meta-regression analysis. All authors read and approved the final

FUNDING INFORMATION

This research was conducted as part of an ongoing PhD project and no specific funding was obtained to support completion of this

CONFLICT OF INTEREST STATEMENT

The authors do not have any financial support or relationships that may pose conflict of interest to disclose.

DATA AVAILABILITY STATEMENT

The data that support the findings of this study are available at 10.25421/yorksj.22600501, 10.25421/yorksj.22600480, and 10.25421/yorksj.22600462. DOIs will become active following publication.

PERMISSION TO REPRODUCE MATERIAL FROM **OTHER SOURCES**

This is an open-access article under the terms of the Creative Commons Attribution License, which permits use, distribution, and reproduction in any medium, provided the original work is properly cited.

ORCID

Philip Hodgson D https://orcid.org/0000-0001-5764-5422 Alastair Jordan D https://orcid.org/0000-0002-7669-4753 Charikleia Sinani https://orcid.org/0000-0001-8942-8780 Divine Charura Dhttps://orcid.org/0000-0002-3509-9392 Samuel T. Orange D https://orcid.org/0000-0003-4734-1446

REFERENCES

- 1. Aarsland D, Batzu L, Halliday GM, et al. Parkinson diseaseassociated cognitive impairment. Nat Rev Dis Primers. 2021;7(1):47.
- 2. Penney EB, McCabe BD. Chapter 24 Parkinson's disease: insights from invertebrates. In: Nass R, Przedborski S, eds. Parkinson's Disease. Academic Press; 2008:321-333.
- 3. Tysnes O-B, Storstein A. Epidemiology of Parkinson's disease. J Neural Transm. 2017;124(8):901-905.
- 4. Dorsey ER, Bloem BR. The Parkinson pandemic-a call to action. JAMA Neurol. 2018;75(1):9-10.

- PDUK. Parkinson's symptoms Online. Accessed August 21, 2023. https://www.parkinsons.org.uk/information-and-support/parkinsons-symptoms2022
- 6. Alamri YA. Mental health and Parkinson's disease: from the cradle to the grave. Br J Gen Pract. 2015;65(634):258-259.
- 7. Grover S, Somaiya M, Kumar S, Avasthi A. Psychiatric aspects of Parkinson's disease. *J Neurosci Rural Pract*. 2015;6(1):65-76.
- de Rijk C, Bijl RV. Prevalence of mental disorders in persons with Parkinson's disease. Ned Tijdschr Geneeskd. 1998;142(1):27-31.
- Aarsland D, Påhlhagen S, Ballard CG, Ehrt U, Svenningsson P. Depression in Parkinson disease–epidemiology, mechanisms and management. *Nat Rev Neurol.* 2011;8(1):35-47.
- Broen MP, Narayen NE, Kuijf ML, Dissanayaka NN, Leentjens AF. Prevalence of anxiety in Parkinson's disease: a systematic review and meta-analysis. *Mov Disord*. 2016;31(8):1125-1133.
- Research NS, Department of Health Sciences UoL. Mental health and wellbeing in England Adult Psychiatric Morbidity Survey. 2014. Accessed August 21, 2023. https://assets.publishing.servi ce.gov.uk/government/uploads/system/uploads/attachment_ data/file/556596/apms-2014-full-rpt.pdf2014
- 12. NICE. Parkinson's disease in adults Online. Accessed August 21, 2023. https://www.nice.org.uk/guidance/ng712017
- NHS England and NHS Improvement. The improving access to psychological therapies (IAPT) pathway for people with long-term physical health conditions and medically unexplained symptoms online. Accessed August 21, 2023. https://www.england.nhs.uk/ wp-content/uploads/2018/03/improving-access-to-psychologi cal-therapies-long-term-conditions-pathway.pdf2018
- 14. Parkinson's Ao. Mental health matters too: improving mental health services for people with Parkinson's who experience anxiety and depression. Accessed August 21, 2023. https://www.parki nsons.org.uk/sites/default/files/2018-05/APPG%20on%20Par kinson%27s%20mental%20health%20report%20-%20May% 202018.pdf2018
- 15. Ohrnberger J, Fichera E, Sutton M. The relationship between physical and mental health: a mediation analysis. *Soc Sci Med.* 2017;195:42-49.
- Lovegrove CJ, Bannigan K. What is the lived experience of anxiety for people with Parkinson's? A phenomenological study. *PLoS One*. 2021;16(4):e0249390.
- Ehgoetz Martens KA, Ellard CG, Almeida QJ. Does anxiety cause freezing of gait in Parkinson's disease? *PLoS One*. 2014;9(9): e106561.
- Brown RG, Landau S, Hindle JV, et al. Depression and anxiety related subtypes in Parkinson's disease. J Neurol Neurosurg Psychiatry. 2011;82(7):803.
- Dissanayaka NNW, Sellbach A, Matheson S, et al. Anxiety disorders in Parkinson's disease: prevalence and risk factors. *Mov Disord*. 2010;25(7):838-845.
- Stefanova E, Ziropadja L, Petrović M, Stojković T, Kostić V. Screening for anxiety symptoms in Parkinson disease: a crosssectional study. J Geriatr Psychiatry Neurol. 2013;26(1):34-40.
- Zahodne LB, Marsiske M, Bowers D. A latent class analysis of psychological disturbance in Parkinson's disease. Int J Geriatr Psychiatry. 2013;28(10):1054-1060.
- Leentjens AF, Dujardin K, Marsh L, Martinez-Martin P, Richard IH, Starkstein SE. Anxiety and motor fluctuations in Parkinson's disease: a cross-sectional observational study. *Parkinsonism Relat Disord*. 2012;18(10):1084-1088.
- Lutz SG, Holmes JD, Ready EA, Jenkins ME, Johnson AM. Clinical presentation of anxiety in Parkinson's disease:a scoping review. OTJR (Thorofare N J). 2016;36(3):134-147.
- 24. Avanzino L, Lagravinese G, Abbruzzese G, Pelosin E. Relationships between gait and emotion in Parkinson's disease: a narrative review. *Gait Posture*. 2018;65:57-64.

- Moher D, Liberati A, Tetzlaff J, Altman DG. Preferred reporting items for systematic reviews and meta-analyses: the PRISMA statement. Ann Intern Med. 2009;151(4):264-269, w64.
- Keus S, Munneke M, Graziano M, et al. European physiotherapy guideline for Parkinson's disease. p. 43. Accessed August 21, 2023. https://www.parkinsonnet.nl/app/uploads/sites/3/2019/ 11/eu_guideline_parkinson_guideline_for_pt_s1.pdf2019
- Schenkman M, Cutson TM, Kuchibhatla M, et al. Exercise to improve spinal flexibility and function for people with Parkinson's disease: a randomized, controlled trial. J Am Geriatr Soc. 1998;46(10): 1207-1216.
- 28. Enright PL. The six-minute walk test. Respir Care. 2003;48(8):783-785.
- Snijders AH, Haaxma CA, Hagen YJ, Munneke M, Bloem BR. Freezer or non-freezer: clinical assessment of freezing of gait. Parkinsonism Relat Disord. 2012;18(2):149-154.
- Nieuwboer A, De Weerdt W, Dom R, Bogaerts K, Nuyens G. Development of an activity scale for individuals with advanced Parkinson disease: reliability and "on-off" variability. *Phys Ther.* 2000;80(11):1087-1096.
- Podsiadlo D, Richardson S. The timed "up & go": a test of basic functional mobility for frail elderly persons. J Am Geriatr Soc. 1991;39(2):142-148.
- Jacobs JV, Horak FB, Van Tran K, Nutt JG. An alternative clinical postural stability test for patients with Parkinson's disease. J Neurol. 2006;253(11):1404-1413.
- Berg KO, Maki BE, Williams JI, Holliday PJ, Wood-Dauphinee SL. Clinical and laboratory measures of postural balance in an elderly population. Arch Phys Med Rehabil. 1992;73(11):1073-1080.
- Whitney SL, Wrisley DM, Marchetti GF, Gee MA, Redfern MS, Furman JM. Clinical measurement of sit-to-stand performance in people with balance disorders: validity of data for the five-timessit-to-stand test. *Phys Ther.* 2005;85(10):1034-1045.
- 35. Shumway-Cook A, Woollacott MH. Theory and Practical Applications Motor Control. Williams & Wilkins; 1995:89-90.
- Wrisley DM, Marchetti GF, Kuharsky DK, Whitney SL. Reliability, internal consistency, and validity of data obtained with the functional gait assessment. *Phys Ther.* 2004;84(10):906-918.
- Franchignoni F, Horak F, Godi M, Nardone A, Giordano A. Using psychometric techniques to improve the balance evaluation systems test: the mini-BESTest. J Rehabil Med. 2010;42(4):323-331.
- Leentjens AF, Dujardin K, Pontone GM, Starkstein SE, Weintraub D, Martinez-Martin P. The Parkinson anxiety scale (PAS): development and validation of a new anxiety scale. *Mov Disord*. 2014;29(8):1035-1043.
- Beck AT, Epstein N, Brown G, Steer RA. An inventory for measuring clinical anxiety: psychometric properties. *J Consult Clin Psychol*. 1988;56(6):893-897.
- 40. Spielberger CD, Gorsuch RL, Lushene R, Vagg PR, Jacobs GA. Manual for the State-Trait Anxiety Inventory. Spielberger. 1983.
- Spitzer RL, Kroenke K, Williams JBW, Löwe B. A brief measure for assessing generalized anxiety disorder: the GAD-7. Arch Intern Med. 2006;166(10):1092-1097.
- 42. Spinhoven PH, Ormel J, Sloekers PPA, Kempen GIJM, Speckens AEM, Hemert AMV. A validation study of the hospital anxiety and depression scale (HADS) in different groups of Dutch subjects. *Psychol Med.* 1997;27(2):363-370.
- 43. Beck A, Steer R, Brown G. *Beck Depression Inventory.* 2nd ed. Psychological Corporation. 1996.
- 44. Hamilton M. Rating depressive patients. *J Clin Psychiatry*. 1980;41(12 Pt 2):21-24.
- 45. Yesavage JA, Sheikh JI. 9/Geriatric Depression Scale (GDS). Clin Gerontol. 1986;5(1-2):165-173.
- Herbison P, Hay-Smith J, Gillespie WJ. Meta-analyses of small numbers of trials often agree with longer-term results. J Clin Epidemiol. 2011;64(2):145-153.

- 47. EPHPP. Quality assessment tool for quantitative studies. Accessed August 21, 2023. https://www.ephpp.ca/PDF/Quality%20Assessme nt%20Tool_2010_2.pdf2021
- Thomas BH, Ciliska D, Dobbins M, Micucci S. A process for systematically reviewing the literature: providing the research evidence for public health nursing interventions. Worldviews Evid Based Nurs. 2004;1(3):176-184.
- 49. Armijo-Olivo S, Stiles CR, Hagen NA, Biondo PD, Cummings GG. Assessment of study quality for systematic reviews: a comparison of the Cochrane collaboration risk of bias tool and the effective public health practice project quality assessment tool: methodological research. J Eval Clin Pract. 2012;18(1):12-18.
- van Boven FE, de Jong NW, Braunstahl GJ, Gerth van Wijk R, Arends LR. A meta-analysis of baseline characteristics in trials on mite allergen avoidance in asthmatics: room for improvement. *Clin Transl Allergy*. 2020;10:2.
- Aktar B, Balci B, Donmez CB. Physical activity in patients with Parkinson's disease: a holistic approach based on the ICF model. *Clin Neurol Neurosurg.* 2020;198:106132.
- 52. Burini D, Farabollini B, lacucci S, et al. A randomised controlled cross-over trial of aerobic training versus qigong in advanced Parkinson's disease. *Eura Medicophys.* 2006;42(3):231-238.
- Cheon S-M, Chae B-K, Sung H-R, Lee GC, Kim JW. The efficacy of exercise programs for Parkinson's disease: Tai chi versus combined exercise. J Clin Neurol. 2013;9(4):237-243.
- Cugusi L, Solla P, Serpe R, et al. Effects of a Nordic walking program on motor and non-motor symptoms, functional performance and body composition in patients with Parkinson's disease. *NeuroRehabilitation*. 2015;37(2):245-254.
- Cugusi L, Solla P, Zedda F, et al. Effects of an adapted physical activity program on motor and non-motor functions and quality of life in patients with Parkinson's disease. *NeuroRehabilitation*. 2014;35(4):789-794.
- Dağ F, Çimen Ö, Doğu O. The effects of arm crank training on aerobic capacity, physical performance, quality of life, and healthrelated disability in patients with Parkinson's disease. *Ir J Med Sci.* 2022;191(3):1341-1348. doi:10.1007/s11845-021-02772-3
- Frisaldi E, Bottino P, Fabbri M, et al. Effectiveness of a dancephysiotherapy combined intervention in Parkinson's disease: a randomized controlled pilot trial. *Neurol Sci.* 2021;42:5045-5053.
- Granziera S, Alessandri A, Lazzaro A, Zara D, Scarpa A. Nordic walking and walking in Parkinson's disease: a randomized singleblind controlled trial. *Aging Clin Exp Res.* 2021;33(4):965-971.
- Kim A, Yun SJ, Sung K-S, et al. Exercise management using a Mobile app in patients with parkinsonism: prospective, open-label, singlearm pilot study. JMIR Mhealth Uhealth. 2021;9(8):e27662.
- King LA, Wilhelm J, Chen Y, et al. Effects of group, individual, and home exercise in persons with Parkinson disease: a randomized clinical trial. J Neurol Phys Ther. 2015;39(4):204-212.
- Lee H-J, Kim S-Y, Chae Y, et al. Turo (qi dance) program for Parkinson's disease patients: randomized, assessor blind, waiting-list control, partial crossover study. *Explore (NY)*. 2018 ;14(3):216-223.
- Lee J, Choi M, Jung D, Sohn YH, Hong J. A structural model of health-related quality of life in Parkinson's disease patients. West J Nurs Res. 2015;37(8):1062-1080.
- Lee J, Choi M, Yoo Y, et al. Impacts of an exercise program and motivational telephone counseling on health-related quality of life in people with Parkinson's disease. *Rehabil Nurs.* 2019;44(3): 161-170.
- Nakano T, Kajiyama Y, Revankar GS, et al. Neural networks associated with quality of life in patients with Parkinson's disease. Parkinsonism Relat Disord. 2021;89:6-12.
- Pantelyat A, Syres C, Reichwein S, Willis A. DRUM-PD: the use of a drum circle to improve the symptoms and signs of Parkinson's disease (PD). Mov Disord Clin Pract. 2016;3(3):243-249.

- 66. Passos-Monteiro E, B Schuch F, T Franzoni L, et al. Nordic walking and free walking improve the quality of life, cognitive function, and depressive symptoms in individuals with Parkinson's disease: a randomized clinical trial. J Funct Morphol Kinesiol. 2020;5(4):82.
- Rios Romenets S, Anang J, Fereshtehnejad S-M, Pelletier A, Postuma R. Tango for treatment of motor and non-motor manifestations in Parkinson's disease: a randomized control study. *Complement Ther Med.* 2015;23(2):175-184.
- Sacheli MA, Neva JL, Lakhani B, et al. Exercise increases caudate dopamine release and ventral striatal activation in Parkinson's disease. *Mov Disord*. 2019;34(12):1891-1900.
- Solla P, Cugusi L, Bertoli M, et al. Sardinian folk dance for individuals with Parkinson's disease: a randomized controlled pilot trial. J Altern Complement Med. 2019;25(3):305-316.
- Tollár J, Nagy F, Hortobágyi T. Vastly different exercise programs similarly improve parkinsonian symptoms: a randomized clinical trial. *Gerontology*. 2019;65(2):120-127.
- Tollár J, Nagy F, Kovács N, Hortobágyi T. A high-intensity multicomponent agility intervention improves Parkinson Patients' clinical and motor symptoms. Arch Phys Med Rehabil. 2018;99(12):2478-2484.
- Ventura MI, Barnes DE, Ross JM, Lanni KE, Sigvardt KA, Disbrow EA. A pilot study to evaluate multi-dimensional effects of dance for people with Parkinson's disease. *Contemp Clin Trials*. 2016;51:50-55.
- Westheimer O, McRae C, Henchcliffe C, et al. Dance for PD: a preliminary investigation of effects on motor function and quality of life among persons with Parkinson's disease (PD). J Neural Transm (Vienna). 2015;122(9):1263-1270.
- Sacheli MA, Murray DK, Vafai N, et al. Habitual exercisers versus sedentary subjects with Parkinson's disease: multimodal PET and fMRI study. *Mov Disord*. 2018;33(12):1945-1950.
- Mhatre PV, Vilares I, Stibb SM, et al. Wii fit balance board playing improves balance and gait in Parkinson disease. *PM R*. 2013;5(9):769-777.
- Lee NY, Lee DK, Song HS. Effect of virtual reality dance exercise on the balance, activities of daily living, and depressive disorder status of Parkinson's disease patients. J Phys Ther Sci. 2015;27(1):145-147.
- 77. Herfurth M, Godau J, Kattner B, et al. Gait velocity and step length at baseline predict outcome of Nordic walking training in patients with Parkinson's disease. *Parkinsonism Relat Disord*. 2015;21(4):413-416.
- Chivers Seymour K, Pickering R, Rochester L, et al. Multicentre, randomised controlled trial of PDSAFE, a physiotherapistdelivered fall prevention programme for people with Parkinson's. J Neurol Neurosurg Psychiatry. 2019;90(7):774-782.
- 79. de Lima TA, Ferreira-Moraes R, Alves WMGC, et al. Resistance training reduces depressive symptoms in elderly people with Parkinson disease: a controlled randomized study. *Scand J Med Sci Sports*. 2019;29(12):1957-1967.
- Feliciano JS, Rodrigues SMA, de Carvalho LR, Polese JC. Predictors of physical activity levels in individuals with Parkinson's disease: a cross-sectional study. *Neurol Sci.* 2021;42(4):1499-1505.
- Ferraz DD, Trippo KV, Duarte GP, Neto MG, Bernardes Santos KO, Filho JO. The effects of functional training, bicycle exercise, and exergaming on walking capacity of elderly patients with Parkinson disease: a pilot randomized controlled single-blinded trial. Arch Phys Med Rehabil. 2018;99(5):826-833.
- 82. Fleisher JE, Sennott BJ, Myrick E, et al. KICK OUT PD: feasibility and quality of life in the pilot karate intervention to change kinematic outcomes in Parkinson's disease. *PLoS One*. 2020;15(9):e0237777.
- 83. Ghielen I, van Wegen EEH, Rutten S, et al. Body awareness training in the treatment of wearing-off related anxiety in patients with Parkinson's disease: results from a pilot randomized controlled trial. J Psychosom Res. 2017;103:1-8.

25 of 26

- Horne JT, Soh D, Cordato DJ, Campbell ML, Schwartz RS. Functional outcomes of an integrated Parkinson's disease wellbeing program. *Australas J Ageing*. 2020;39(1):e94-e102.
- Nielsen C, Siersma V, Ghaziani E, Beyer N, Magnusson SP, Couppé C. Health-related quality of life and physical function in individuals with Parkinson's disease after a multidisciplinary rehabilitation regimen-a prospective cohort feasibility study. *Int J Environ Res Public Health.* 2020;17(20):7668.
- 86. Paker N, Bugdayci D, Goksenoglu G, Sen A, Kesiktas N. Effects of robotic treadmill training on functional mobility, walking capacity, motor symptoms and quality of life in ambulatory patients with Parkinson's disease: a preliminary prospective longitudinal study. *NeuroRehabilitation*. 2013;33(2):323-328.
- Son HG, Choi E-O. The effects of mindfulness meditation-based complex exercise program on motor and nonmotor symptoms and quality of life in patients with Parkinson's disease. *Asian Nurs Res.* 2018;12(2):145-153.
- Still A, Hale L, Swain N, Jayakaran P. Self-reported depression and anxiety are correlated with functional disability in Parkinson's disease. N Z J Physiother. 2021;49(1):40-49.
- Zhu M, Zhang Y, Pan J, Fu C, Wang Y. Effect of simplified tai chi exercise on relieving symptoms of patients with mild to moderate Parkinson's disease. J Sports Med Phys Fitness. 2020;60(2):282-288.
- Trend P, Kaye J, Gage H, Owen C, Wade D. Short-term effectiveness of intensive multidisciplinary rehabilitation for people with Parkinson's disease and their carers. *Clin Rehabil.* 2002;16(7):717-725.
- McHugh ML. Interrater reliability: the kappa statistic. Biochem Med (Zagreb). 2012;22(3):276-282.
- Sjödahl Hammarlund C, Westergren A, Åström I, Edberg A-K, Hagell P. The impact of living with Parkinson's disease: balancing within a web of needs and demands. *Parkinson's Dis.* 2018;2018:4598651.
- Garcia-Ruiz PJ, Chaudhuri KR, Martinez-Martin P. Non-motor symptoms of Parkinson's disease a review...from the past. J Neurol Sci. 2014;338(1):30-33.
- Khoo TK, Yarnall AJ, Duncan GW, et al. The spectrum of nonmotor symptoms in early Parkinson disease. *Neurology*. 2013;80(3):276-281.
- Chen Y-C, Chen R-S, Weng Y-H, et al. The severity progression of non-motor symptoms in Parkinson's disease: a 6-year longitudinal study in Taiwanese patients. *Sci Rep.* 2021;11(1):14781.
- Rochester L, Nieuwboer A, Baker K, et al. Walking speed during single and dual tasks in Parkinson's disease: which characteristics are important? *Mov Disord*. 2008;23(16):2312-2318.
- Lord S, Galna B, Coleman S, Yarnall A, Burn D, Rochester L. Cognition and gait show a selective pattern of association dominated by phenotype in incident Parkinson's disease. *Front Aging Neurosci.* 2014;6:249.
- Lord S, Baker K, Nieuwboer A, Burn D, Rochester L. Gait variability in Parkinson's disease: an indicator of non-dopaminergic contributors to gait dysfunction? J Neurol. 2011;258(4):566-572.

- Kincses P, Kovács N, Karádi K, et al. Association of gait characteristics and depression in patients with Parkinson's disease assessed in goal-directed locomotion task. *Parkinsons Dis.* 2017; 2017:6434689.
- 100. Goetz CG, Tilley BC, Shaftman SR, et al. Movement Disorder Society-sponsored revision of the unified Parkinson's disease rating scale (MDS-UPDRS): scale presentation and clinimetric testing results. *Mov Disord*. 2008;23(15):2129-2170.

AUTHOR BIOGRAPHIES

Philip Hodgson is a Clinical Specialist Physiotherapist employed by Tees, Esk, and Wear Valleys NHS Foundation Trust and completing his PhD part-time at York St John University. Staff profile-https://www.yorksj.ac.uk/our-staff/staff-profiles/philiphodgson.php

Alastair Jordan is a Senior Lecturer in Sport and Exercise Science at York St John University. Staff Profile—https://www.yorksj.ac. uk/our-staff/staff-profiles/alastair-jordan.php

Charikleia Sinani is a Senior Lecturer in Physiotherapy at York St John University. Staff Profile—https://www.yorksj.ac.uk/ourstaff/staff-profiles/charikleia-sinani.php

Divine Charura is a Professor of Counselling Psychology at York St John University. Staff Profile—https://www.yorksj.ac.uk/ourstaff/staff-profiles/divine-charura.php

Samuel T. Orange is a Lecturer in Clinical Exercise Science at Newcastle University. Staff Profile—https://www.ncl.ac.uk/bns/ people/profile/samorange.html

How to cite this article: Hodgson P, Jordan A, Sinani C, Charura D, Orange ST. The relationship between physical function and psychological symptoms in Parkinson's disease: A systematic review and meta-regression analysis. *CNS Neurosci Ther.* 2024;30:e14562. doi:10.1111/cns.14562