Est. | YORK 1841 | ST JOHN | UNIVERSITY

Xu, Rui, Lyu, Tao ORCID:

https://orcid.org/0000-0001-5162-8103, Wang, Lijing ORCID: https://orcid.org/0000-0001-8470-9372, Yuan, Yuting ORCID: https://orcid.org/0000-0002-1887-1790, Zhang, Meiyi, Cooper, Mick, Mortimer, Robert ORCID: https://orcid.org/0000-0003-1292-8861, Yang, Queping and Pan, Gang (2022) Utilization of coal fly ash waste for effective recapture of phosphorus from waters. Chemosphere, 287. p. 132431.

Downloaded from: http://ray.yorksj.ac.uk/id/eprint/5574/

The version presented here may differ from the published version or version of record. If you intend to cite from the work you are advised to consult the publisher's version: http://dx.doi.org/10.1016/j.chemosphere.2021.132431

Research at York St John (RaY) is an institutional repository. It supports the principles of open access by making the research outputs of the University available in digital form. Copyright of the items stored in RaY reside with the authors and/or other copyright owners. Users may access full text items free of charge, and may download a copy for private study or non-commercial research. For further reuse terms, see licence terms governing individual outputs. Institutional Repository Policy Statement



Research at the University of York St John For more information please contact RaY at <u>ray@yorksj.ac.uk</u>

1 Utilization of coal fly ash waste for effective recapture of phosphorus

2 from waters

- 3 Rui Xu^{1,2}, Tao Lyu^{*3}, Lijing Wang⁴, Yuting Yuan⁵, Meiyi Zhang⁶, Mick Cooper⁷,
- 4 Robert J.G. Mortimer^{8,9}, Queping Yang^{1,2}, Gang Pan^{*6,7,9}
- 5 ¹ Chinese Research Academy of Environmental Sciences, Beijing 100012, China
- 6 ² National Joint Research Center for Yangtze River Conservation, Beijing 100012, China
- 7 ³ Cranfield Water Science Institute, Cranfield University, College Road, Cranfield,
- 8 Bedfordshire MK43 0AL, United Kingdom
- 9 ⁴ College of Resources and Environment, University of Chinese Academy of Sciences, Beijing
- 10 100049, China
- 11 ⁵ UNSW Water Research Centre, School of Civil and Environmental Engineering, The
- 12 University of New South Wales, Sydney, NSW 2052, Australia
- 13 ⁶ Research Center for Eco-Environmental Sciences, Chinese Academy of Sciences, Beijing
- 14 100085, China
- 15⁷ School of Animal, Rural and Environmental Sciences, Nottingham Trent University,
- 16 Brackenhurst Campus, Nottinghamshire NG25 0QF, United Kingdom
- ⁸ School of Humanities, York St John University, Lord Mayor's Walk, York YO31 7EX, United
- 18 Kingdom
- ⁹ Nanjing Xianglai Academy of Eco-environmental Science and Technology, Nanjing 210046,
- 20 China
- 21 *Corresponding authors: gang.pan@ntu.ac.uk (G.P.), t.lyu@cranfield.ac.uk (T.L.)
- 22

23 Abstract

Reutilisation of the waste by-products from industrial and agricultural activities is 24 crucially important towards attainment of environmental sustainability and the 25 'circular economy'. In this study, we have developed and evaluated a sustainably-26 sourced adsorbent from coal fly ash, which was modified by a small amount of 27 lanthanum (La-FA), for the recapture of phosphorous (P) from both synthetic and real 28 29 natural waters. The prepared La-FA adsorbent possessed typical characteristic diffraction peaks similar to zeolite type Na-P1, and the BET surface area of La-FA was 30 measured to be 10.9 times higher than that of the original FA. Investigation of P 31 adsorption capability indicated that the maximum adsorption (10.8 mg P g⁻¹) was 6.14 32 times higher than that (1.8 mg P g⁻¹) of the original fly ash material. The ζ potentials 33 measurement and P K-edge X-ray Absorption Near Edge Structure (XANES) spectra 34 35 demonstrated that P was bonded on La-FA surfaces via an adsorption mechanism. After applying the proposed adsorbent to real lake water with La/P molar ratios in the range 36 from 0.5:1 to 3:1, the La-FA adsorbent showed the highest phosphate removal ability 37 38 with a La/P molar ratio 1:1, and the P adsorption was similar to that performance with the synthetic solution. Moreover, the La-FA absorbent produced a negligible effect on 39 the concentrations of total dissolved nitrogen (TDN), NH4⁺-N and NO3⁻-N in water. 40 This study thus provides a potential material for effective P recapture and details of its 41 operation. 42

Keywords: Circular economy; coal fly ash; eutrophication management, lanthanum
modification; phosphorus adsorbent

45 **1. Introduction**

Along with the growth in global population and concurrent industrialization, the 46 47 widespread application of phosphorus (P) as fertilizer and animal feed have resulted in substantially increased discharge of P into the environment and intensified episodes of 48 eutrophication in natural waters (Conley et al., 2009; Pan et al., 2018; Smith et al., 49 1999). It has been reported that eutrophication could even occur at P concentrations as 50 low as 0.02 mg P L⁻¹ (Fernandez et al., 2007). Traditional and enhanced processes for 51 52 the biological removal of P during natural and waste water treatments are generally not 53 able to sustainably achieve such low effluent P concentrations (Kumar et al., 2019). The dosing of aluminium- or iron-based salts is a common approach in sewage treatment 54 plants in order to secure an ultra-low level effluent with respect to P (Nakarmi et al., 55 56 2020; White et al., 2021). However, as P is a non-renewable resource, not only removal, but also recovery and recapture of the discharged P is strategically important for 57 environmental sustainability (Pan et al., 2020). Therefore, treatment by adsorption is 58 often suggested, due to the multiple advantages of low carbon footprint, minimal waste 59 60 generation and the further option for P recovery (Kang et al., 2003).

Various synthetic adsorbents for P have been developed, and the valorisation of waste by-products from industrial and agricultural activities has recently drawn substantial attention within the concept of the circular economy (Zamparas et al., 2020). Many raw solid wastes (Table 1), such as steel slag (Bowden et al., 2009), magnesite dust (Al-Mallahi et al., 2020), concrete powder (Liu et al., 2020), and fine-grained by-products (Kasprzyk et al., 2021), have been investigated for P removal. In addition to the

immediate advantage of low cost, some of these materials possess high porosity and 67 mineral mixtures consisting of aluminium and other metal oxides, and have yielded P 68 69 removal capabilities comparable to those of synthetic adsorbents. As coal combustion is still one of the most important sources of energy, the global generation of fly ash is 70 71 estimated to be approximately 750 million tons, and thus the treatment/utilisation of these wastes is crucial (Blissett & Rowson, 2012). It is necessary to find a feasible way 72 for the utilization of fly ash. Additionally, the complexity and variety of fly ash should 73 also be taken into consideration since it comprised of hundreds of different individual 74 75 minerals and mineral groups (Vassilev and Vassileva, 2005).

Currently, researchers have attempted to use the raw fly ash for P removal. Some 76 approaches have been used to improve the removal ability of modified fly ash through 77 pre-treatment of acid/alkaline solutions and modification by metal ions (Hermassi et al., 78 2020). Although the modified fly ash could achieve P adsorption from several to 79 hundreds of mg P g⁻¹ (Li et al., 2006; Wang et al., 2016b), it is considered that the 80 overall efficiency could be improved further. The use of lanthanum (La), an 81 environmentally friendly and relatively abundant rare earth element, is currently being 82 used commercially to synthesise the P adsorbent *Phoslock*[®]. As a modifier on bentonite 83 for P removal, a small portion of La (ca. 5.6%) could lead to P adsorption up to 10.6 84 mg P g⁻¹ due to its excellent P-binding ability (Haghseresht et al., 2009). A La-based P 85 adsorbent could also overcome adverse effects of fluctuating pH and redox conditions 86 in solution, attributable to strong P binding reactions (Wang et al., 2016b; Shin et al., 87 2005; Zhang et al., 2016), however, research into the use of La as modifier on fly ash 88

for P removal is still not sufficient. It is therefore hypothesised that fly ash doped with a relatively small amount of La would result in a superior, low cost, and environmentally-friendly P adsorbent.

92 In many experiments demonstrating novel P adsorbents, adsorption capabilities are invariably tested using a synthetic P-contaminated solution with initial concentrations 93 ranging from tens to hundreds mg P L⁻¹ (Xu et al., 2020). However, the P concentrations 94 in natural waters or sewage effluent from upstream biological/chemical P removal 95 treatments are usually much lower, for example in the range 0.1-1.0 mg P L⁻¹ (Wang et 96 al., 2016a). Moreover, the removal efficiency of P from real waters could be affected 97 by the presence of competing ions, such as SO_4^{2-} and CO_3^{2-} (Dithmer et al., 2016; Zhang 98 et al., 2016). Previous studies, shown in Table 1, have reported a ca. 10% lower P 99 removal ability from real wastewaters compared with that obtained from synthetic 100 wastewater under the same condition. When targeting a real-life deployment, it should 101 be realised that little is known about the behaviour and mechanisms of P removal by 102 the proposed La-modified fly ash adsorbent from both synthetic and natural real waters. 103

In order to address these knowledge gaps, the aims of this study were to develop a Lamodified adsorbent from solid waste coal fly ash and to investigate its performance for P recapture from examples of both synthetic and real waters. Adsorption capacity, kinetics and isotherm characteristics, and the effect of pH on P adsorption, were initially investigated with synthetic water samples. The P K-edge X-ray Absorption Near Edge Structure (XANES) technique was employed to explore and characterise the microstructures formed when P bonded onto the proposed adsorbent. Moreover, the P removal performance of this material was also investigated with real lake waters, in order to provide an evidence, base that can be referenced regarding further implementations.

Material	Experiment solution	Dosage (g L ⁻¹)	рН	Initial P (mg P L ⁻¹)	P removal (%)	P adsorption capacity (mg P g ⁻¹)	Reference	
<u>Flyr</u> ash	Synthetic	2	3-11	30-300	100	-	(Shusi Cu at al. 2021)	
Fly ash	Real	2	-	51.5	100	-	(Shuai Gu et al., 2021)	
	Synthetic	40	-	0-100	>90	1.14-2.49	(Derror et al. 2012)	
Steel slag	Real	40	-	0.41-1.11	>90	0.14-2.50	(Barca et al., 2012)	
	Synthetic	-	2-12	1-50, 100-300	62	8.39	(Bowden et al., 2009)	
	Synthetic	20	-	0.5-3.0	90	121	(Torit & Phihusut, 2019)	
Eggshell	Real	50	7.3	1.7	80	-		
	Synthetic	0.96	-	-	96.2	3.32	(Cy & Lpv, 2019)	
Mussel shell	Synthetic	0-80	1.5-9.5	0-20	-	6.95	(Xiong et al., 2011)	
	Synthetic	6	7.0-12	11.9	98	-	(Lee et al., 2009)	
Oyster shell	Synthetic	400	-	6-80	-	32.9	(Wang et al., 2013)	
Orange waste gel (loaded with zirconium)	Synthetic	1.67	1-9	-	-	57	(Biswas et al., 2008)	
Magnesite dust	Synthetic	22.2	9	665	63%	-	(Al-Mallahi et al., 2020)	
Concrete powder	Synthetic	-	10.5	20	_	4.96	(Liu et al., 2020)	
Broken bricks	Synthetic	400	-	6-80	_	0.59	(Wang et al., 2013)	
Iron humate	Synthetic	10-40	-	3.1-124	_	3.4-11.5	(Jano et al., 2011)	
Fine-grained by-product	Synthetic	10	-	97.3	97.8	9.58	(Kasprzyk et al., 2021)	

Table 1. Summary of the performance of various waste materials for P removal.

116 **2. Materials and methods**

117 **2.1. Material preparation and characterisation**

Raw coal fly ash (FA) was obtained from a power plant in Datong City (Shanxi province, 118 China). The ash was washed three times with deionized water, dried at 105 °C, then 119 passed through a 180 mesh sieve before use. La-modified fly ash (La-FA) was 120 synthesized by the following process. The FA was first treated with 2.0 mol L⁻¹ NaOH 121 solution at 95 °C for 24 h at a liquid/solid ratio of 360 mL alkali solution per 60 g FA, 122 to obtain the zeolite and waste alkaline solution. After cooling to about 25 °C, a LaCl₃ 123 solution (0.23 mol L⁻¹, 100 mL) was added dropwise to the mixture with continuous 124 stirring, and the mixture further stirred for another 4 h at 25 °C. Finally, the resulting 125 solid was washed three times with deionized water and freeze-dried over 24 h. 126

To obtain the exact content of La in the prepared La-FA, samples were digested in HF-127 HClO₄-HNO₃ solution and the chemistry of each resultant solution was determined by 128 inductively coupled plasma optical emission spectrometry (ICP-OES, Optima 8300, 129 PerkinElmer, USA). The morphologies of the raw FA and La-FA materials were 130 observed by field emission scanning electron microscopy (FESEM, SU 8020, Hitachi, 131 Japan). X-ray powder diffraction patterns were recorded on an X'Pert PRO MPD X-132 ray diffractometer (Malvern Panalytical, The Netherlands) with Cu-K radiation ($\lambda =$ 133 1.5408) at 40 kV and 40 mA in the 2θ range of 5° to 90°. Brunauer-Emmett-Teller (BET) 134 surface areas and pore size distributions were examined by a Micromeritics ASAP 2020 135 static volumetric analyser (Micromeritics Instrument Corp., Norcross, USA). Zeta (ζ) 136 potential analysis of samples was performed by Zetasizer Nano ZS potential analyzer 137

138 (Malvern Panalytical Ltd., United Kingdom).

139 **2.2. P adsorption experiment**

140 **2.2.1. Adsorption isotherm**

141 P adsorption isotherm experiments were conducted in 50 mL polypropylene tubes.

142 Samples of FA and La-FA (1.0 g L⁻¹) were mixed with solutions containing various

143 concentrations of KH_2PO_4 each with 0.01 mol L⁻¹ NaCl ionic background. The solution

- 144 pH was adjusted to 8.50 ± 0.05 with 0.01 mol L⁻¹ HCl and NaOH. The suspensions were
- shaken at 25 °C for 48 h. The suspensions were then centrifuged, filtered through 0.45

 μ m membrane filters, and the clear supernatants used to determine P concentrations by

- 147 the ascorbic acid method, using a UV-756 PC spectrophotometer at 880 nm (Shanghai
- 148 Sunny Hengping Scientific Instrument Co. Ltd., China).

In order to model the adsorption results, Langmuir (Eq. 1) and Freundlich (Eq. 2)
isotherms were used in this study, respectively.

151
$$q_e = \frac{q_m k_L c_e}{1 + k_L c_e} \tag{1}$$

152
$$q_e = K_F C_e^{1/n}$$
 (2)

Where q_e is the equilibrium adsorption capacity (mg g⁻¹), q_m refers to the maximum adsorption capacity (mg g⁻¹), C_e is the equilibrium concentration after adsorption (mg L⁻¹), K_L is the constant in Langmuir model (L mg⁻¹), K_F is the constant in Freundlich model (mg g⁻¹), n is the constant in Freundlich isotherm model representing adsorption intensity.

157 **2.2.2. Adsorption kinetics and desorption experiments**

158 Adsorption kinetic experiments were carried out in 1000 mL flasks containing 500 mL

P solution with concentrations of 10 and 30 mg P L⁻¹, and 0.5 g adsorbent samples added. The flasks were shaken at 25 °C for 48 h at 170 rpm. About 0.5 mL of each supernatant was sampled at various time intervals in order to determine P concentration. The pH was maintained at 8.50 ± 0.05 during the 48 h equilibration time.

Pseudo-second order kinetics (Eq. 3) and intra-particle diffusion (Eq. 4) models were
used to model the experimental data, respectively.

165
$$\frac{t}{q_t} = \frac{1}{k_2 q_e^2} + \frac{t}{q_e}$$
(3)

166
$$q_t = k_i t^{1/2}$$
 (4)

167 Where q_e and q_t represents the equilibrium capacity (mg g⁻¹) and adsorption amount versus 168 time t (min), k_2 is the equilibrium rate constant of pseudo-second-order adsorption (g mg⁻¹ h⁻¹), 169 k_i is the rate constant of intra-particle diffusion model (mg g⁻¹ h^{-1/2}).

At the conclusion of the adsorption kinetics experiment, the exhausted solutions of La-FA samples with initial P concentration 30 mg P L⁻¹ were first centrifuged, and 10 mL of the suspension at the bottom were preserved, then NaCl solution (0.01 mol L⁻¹) was added in order to maintain the same ionic strength. The suspensions were then shaken at 25 °C for 48 h. After that, the P concentrations of the clear supernatants were measured in order to determine the P desorption ability of the adsorbent.

176 **2.3. The effect of pH on P removal**

177 In order to assess the effect of pH on the equilibrium adsorption capacity, adsorption of

178 P onto La-FA was conducted at pH 4, 5, 6, 7, 8, 9, and 10. La-FA (1.0 g L^{-1}) was added

to 50 mL polypropylene tubes with an initial P concentration of 30 mg P L^{-1} with NaCl

(0.01 mol L⁻¹) ionic background, and shaken at 170 rpm at 25 °C for 48 h. The solution
pH was maintained with 0.01 mol L⁻¹ HCl and NaOH.

182 2.4. P K-edge XANES data collection and analysis

The P K-edge XANES data were collected in fluorescence yield mode on Beamline 4B7A at the Beijing Synchrotron Radiation Facility (BSRF), China. Measurements were acquired at energies between -30 to +90 eV relative to P K-edge energy of 2152 eV with a minimum step size of 0.3 eV over the range 2140 and 2180 eV. XANES spectra of samples were normalized by the ATHENA software program (Ravel & Newville, 2005).

189 **2.5. P** binding experiments in real lake water

190 Real lake water was collected from Meiliang Bay of Taihu Lake (Jiangsu province, China) in November 2017. Taihu Lake is a mild eutrophic surface water and 191 experiences periodic algal blooms every few years (Pan et al., 2019). In total, 5.0 L 192 sample was collected by a plexiglass water sampler (Bei Jing Gresp Co., Ltd, China) 193 from 0.5 m deep below the surface in the centre of Meiliang Bay (31°43'N, 120°14'E). 194 The water sample was first screened by a 180 µm mesh to remove large zooplankton 195 grazers and then stored under 4 °C before being used for the following experiment. The 196 chemical characteristics of the lake water are listed in Table 2. Stock suspensions of La-197 FA were prepared by continuous mixing of the adsorbent materials (50 mg) with 198 199 deionized water (500 mL). Subsamples of 0.3, 0.6, 1.2, 1.8 and 2.4 mL were taken from these suspensions to obtain the desired adsorbent dosages, and then transferred to 50 200

201	mL polypropylene tubes containing lake water samples (40 mL) previously filtered
202	through 0.45 μ m membrane filters. The final volume of each solution was maintained
203	at 45 mL by addition of aliquots of real lake water. The suspensions were shaken at
204	25 °C for 48 h at 170 rpm and then filtered for the measurement of total dissolved
205	phosphorus (TDP), orthophosphate (PO43-P), total dissolved nitrogen (TDN),
206	ammonia nitrogen (NH4 ⁺ -N) and nitrate nitrogen (NO3 ⁻ -N). Each experiment was
207	carried out in triplicate.

Parameter Average value pН 7.85 Dissolved oxygen (DO, mg $O_2 L^{-1}$) 8.50 Electrical conductivity (μ S cm⁻¹) 180 Total phosphorus $(TP, mg P L^{-1})$ 0.067 Total dissolved phosphorus (TDP, mg P L^{-1}) 0.030 Orthophosphate ($PO_4^{3-}P, mg P L^{-1}$) 0.011 Total nitrogen (TN, mg N L⁻¹) 2.09 Total dissolved nitrogen (TDN, mg N L⁻¹) 2.02 Nitrate nitrogen (NO₃⁻-N, mg N L⁻¹) 1.54 Ammonia nitrogen (NH_4^+ -N, mg N L⁻¹) 0.13 Dissolved organic carbon (DOC, mg L⁻¹) 10.25

208 Table 2 Characteristics of the natural water used in the P adsorption experiment.

3. Results and discussion

210 **3.1.** Characterisation of the La-modified coal fly ash

The original FA particles were characterised by spherical morphologies and smooth surfaces, whereas particles of La-FA exhibited more irregular structures and much rougher surfaces (Fig. 1A). FESEM images indicated that particle size distributions of La-FA adsorbents were not uniform, with most average particle sizes of approximately 20 μ m. The proportion of La in La-FA was approximately 5.0% (w/w), which was slightly lower than that contained in the commercial La based P adsorbent, *Phoslock*[®]

(5.6%; Xu et al., 2017). These differences could be ascribed mainly to the formation of 217 zeolite crystal clusters during the La modification process. XRD analysis (Fig. 1B) 218 219 suggested that the original FA possessed crystalline phases of mullite (3Al₂O₃·2SiO₂ or 2Al₂O₃·SiO₂), quartz (SiO₄), hematite (Fe₂O₃) and corundum (Al₂O₃), which were also 220 observed in the structures of La-FA. In addition, La-FA particles showed typical 221 characteristic diffraction peaks similar to zeolite type Na-P1 (Na₆Al₆Si₁₀O₃₂·12H₂O, 222 JCPDS code 39-0219) at $2\theta = 12.455^{\circ}$, 17.649°, 21.657°, 28.072°, and 33.356°. 223 However, the characteristic diffraction peaks of La-(hydro)oxide were not detected in 224 225 La-FA, possibly owing to its existence in an amorphous phase (Wang et al., 2016b).

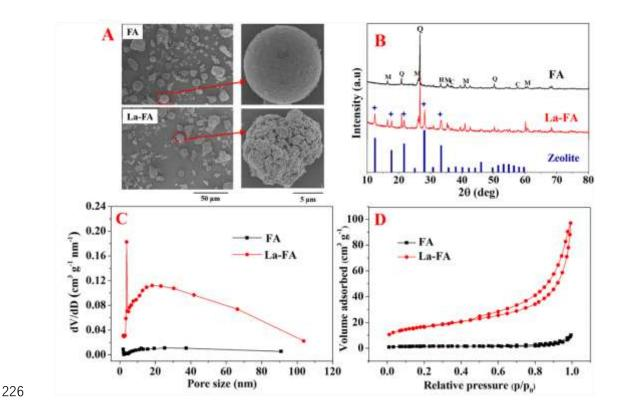


Fig. 1. (A) SEM images of original FA and La-FA. (B) XRD patterns of original FA, La-FA,
and zeolite identifying selected peaks of minerals quantified by Rietveld analysis (M = mullite,
Q = quartz, H = hematite, C = corundum). (C) Pore size distribution of original FA and La-FA.

231 It has been reported that zeolite and hydrous La-oxide possesses a narrow pore size distribution around 4.0 nm (Wang et al., 2016b). This data supports findings from this 232 study of a pore size distribution around 3.9 nm in La-FA (Fig. 1C), which was mainly 233 dependant on the pore structure of La-(hydro)oxide. The N2 adsorption-desorption 234 isotherm of La-FA could be represented by a typical curve of type II (Fig. 1D). The 235 BET surface area of La-FA was measured at 59.9 m² g⁻¹, which was 10.9 times larger 236 than that of the original FA (5.5 $m^2 g^{-1}$), and in turn, was higher than that determined 237 for a lanthanum-doped coal fly ash-blast furnace cement composite with a surface area 238 of 11.4 m² g⁻¹ (Asaoka et al., 2020). Additionally, the pore volume of La-FA was 239 calculated to be 0.11 cm³ g⁻¹, which was 11.0-fold larger than that of the original FA 240 241 material, with a pore volume of $0.01 \text{ cm}^3 \text{ g}^{-1}$. Compared with the original FA, the obvious increases in BET surface area and pore volume of La-FA have further 242 demonstrated the potential enhanced capabilities for P adsorption of the latter material. 243

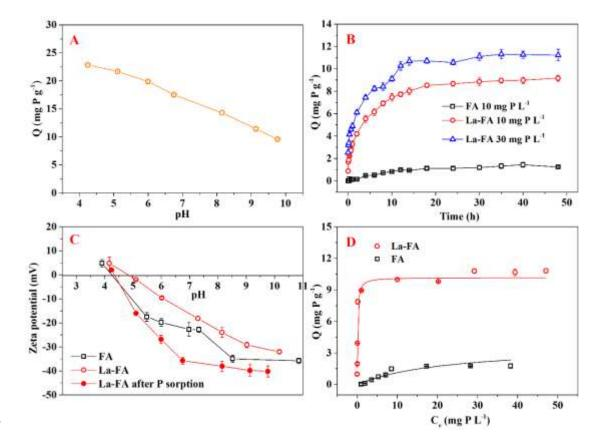
244 **3.2 P adsorption behaviours and mechanism**

At an initial P concentration of 30 mg P L⁻¹, La-FA exhibited the highest P adsorption capacity of 22.8 mg P L⁻¹ at pH 4.25, which gradually decreased to 9.6 mg P L⁻¹ along with increasing pH to 9.76 (Fig. 2A). The negative correlation between the P adsorption capacity and pH was supported by previous relevant studies (Awual et al., 2011a; Goscianska et al., 2017), and which may have been due to the increased hydroxide concentration that might potentiate interference with the hard Lewis acid anion in water, thus affecting P adsorption (Awual et al., 2011c). Moreover, hydrogen ions might transfer to the surface of La-FA for capturing the dominant species of $H_2PO_4^-$ and HPO4²⁻ according to the following reactions (Eq. 5) and (Eq. 6) (Awual et al., 2011b; Hiemstra and Van Rimsdijk, 1996).

255
$$La-FA-OH + 3H^{+}+PO_{4}^{3-} = La-FA-H_{2}PO_{4} + H_{2}O$$
 (5)

256
$$La-FA-OH + 2H^{+}+PO_{4}^{3-} = La-FA-HPO_{4}^{-} + H_{2}O$$
 (6)

In order to simulate the scenario of P removal from eutrophic natural waters, a pH of 257 8.50 was chosen in the following experiments (Xiong & Peng, 2008). The capacities 258 for P adsorption, by the original FA and La-FA materials, increased with contact time 259 at initial P concentrations of 10 and 30 mg P L⁻¹ and attained equilibrium after about 30 260 h (Fig. 2B). The pseudo-second order kinetics model better fitted the results (r² of 261 (0.992-0.997) compared with those (r² of (0.886-0.936)) obtained from the intra-particle 262 diffusion model (Table 3). The rate constants (k_2) of the original FA and La-FA were 263 calculated at 2.756 and 0.058 g mg⁻¹ h^{-1} , under an initial P concentration of 10 mg L⁻¹, 264 respectively. The rate constant for La-FA further decreased to 0.035 g mg⁻¹ h⁻¹ when the 265 initial P concentration increased to 30 mg P L⁻¹. 266



267

Fig. 2. (A) Effect of pH on P adsorption efficiency for La-FA. (B) Kinetic studies for P
adsorption by original FA and La-FA. (C) The ζ potentials of original FA, La-FA and La-FA
after P adsorption. (D) Langmuir adsorption isotherms of P by original FA and La-FA.

Table 3. Pseudo-second order and intra-particle diffusion model parameters of P adsorption by
 original FA and La-FA.

Adsorbent	Initial P concentration	Pseudo-sec	cond order n	Intra-particle diffusion model		
Ausorbent	(mg P L ⁻¹)	k_2 (g mg ⁻¹ h ⁻¹)	<i>q</i> _e (mg P g ⁻¹)	r ²	k_i (mg g ⁻¹ h ^{-1/2})	r ²
FA	10	2.756	0.378	0.992	0.236	0.936
La-FA	10	0.058	9.390	0.997	1.256	0.891
La-FA	30	0.035	13.141	0.992	1.354	0.886

273 The ζ potentials of original FA and La-FA materials exhibited decreasing trends with 274 increasing pH value (Fig. 2C). The ζ potentials of La-FA were higher than those of the 275 original FA under similar conditions of pH, possibly owing to the presence of La-

276 modified compounds (Goscianska et al., 2017). Additionally, the ζ potentials of La-FA 277 after P adsorption all decreased compared to the initial values. For example, the initial 278 ζ potential of La-FA was -24.0 mV at pH 8.15 and decreased to -38.1 mV after P 279 adsorption. These results suggested that P might be bonded onto the surface of La-FA 280 by formation of inner sphere complexes (Antelo et al., 2005; Wan et al., 2016).

When evaluating the P adsorption capacity by La-FA compared to the original FA, a 281 Langmuir isotherm model presented clearly better fittings (r² of 0.994-0.999) compared 282 with those $(r^2 \text{ of } 0.713-0.831)$ fitted by the Freundlich model (Table 4). The better 283 Langmuir isotherm simulation is visualised in Fig. 2D, and the maximum adsorption 284 capacity of La-FA was determined to be 10.8 mg P g⁻¹, some 6.1 times higher than that 285 of the original FA (1.8 mg P g^{-1}). In accordance with previous studies, the molar ratio 286 of adsorbed P to La was used to calculate the efficiency of La usage in La-modified 287 materials (Emmanuelawati et al., 2013; Yang et al., 2012; Yang et al., 2011). In the 288 present study, the molar ratio of adsorbed P to La in La-FA was 0.96, by the ratio of the 289 maximum amount of P adsorbed, calculated by the Langmuir model (10.8 mg P g⁻¹), to 290 the total La content in La-FA (5.0%). The molar ratio of P to La (1:1) in the La-FA 291 material was also in agreement with previous studies (Yasseri & Epe, 2015). 292

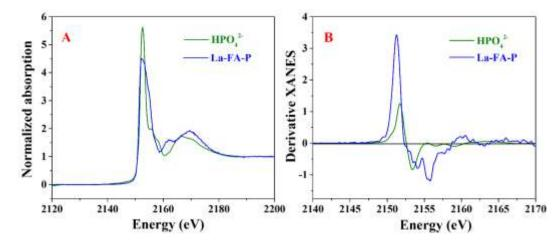
Table 4. Langmuir and Freundlich isotherms parameters of P adsorption by original FA and La FA.

		Langmuir			Freundlich	
Adsorbent	$q_{\rm m}$	k_L	r ²	n	k_F	r ²
	(mg P g ⁻¹)	(L mg ⁻¹)	1	n	$(mg P g^{-1})$	1

FA	1.752	1.675	0.994	0.895	0.002	0.831
La-FA	10.753	2.981	0.999	4.417	50.188	0.713

In order to investigate and demonstrate the mechanism at the molecular level, the PK-295 edge XANES spectra of the La-FA sample containing bonded P was measured (Fig. 296 3A). As P has only one valance state, it can be perfectly characterised by the derivative 297 analysis of the XANES spectra (Khare et al., 2007). It has been reported that aqueous 298 Fe(III)–PO₄³⁻ solutions increased in the degree of bidentate compared to monodentate 299 bonding with increasing Fe/P ratio by using ferrihydrite adsorbent (Filatova et al., 1976). 300 However, in this study, there was no obvious change of white line energy from the La-301 FA bonded P sample, compared to the derivative spectra for HPO₄²⁻ (Fig. 3B), possibly 302 indicating that P was bound on La-FA surfaces by adsorption (Khare et al., 2007). 303 Although XANES is recognized as an element-specific and in-situ method for the 304 detection of the molecular structures of reacting species (Khare et al., 2005; Xu et al., 305 306 2017), it is beneficial to explore molecular mechanisms by combining the results from multiple-characterisation methods, such as X-ray photoelectron spectroscopy (XPS), 307 and Fourier transform infrared spectroscopy (FTIR), which could be conducted in a 308 future study. 309

18



311 **Fig. 3.** (A) Normalized XANES spectra of HPO_4^{2-} and La-FA bonded with P. (B) First-312 derivative XANES spectra for HPO_4^{2-} and La-FA bonded with phosphate.

313 **3.3. La-FA application in real natural waters**

310

Previous studies have investigated the vertical distribution of La in-lake sediments for 314 each experimental site, in order to explore the impact of *Phoslock*[®] being applied for 315 remediation of eutrophic water bodies (Yasseri & Epe, 2015). Although the theoretical 316 binding ratio of a La/P material was 1:1 based on the reaction equation $(La^{3+} + PO_4^{3-})$ 317 LaPO₄), the application of materials with La/P molar ratios greater than 1:1 could 318 increase P removal by up to 60% (Yasseri & Epe, 2015). Hence, it is suggested that 319 more studies should be carried out in order to investigate the amount of La-modified 320 material required in a real environmental application. Fig. 4 illustrates that the La-FA 321 had a relatively efficient removal ability to PO4³⁻-P at different La/P molar ratios 322 compared with TDP. With La/P molar ratios of 0.5:1, 1:1, 1.5:1 and 2:1, PO4³⁻-P 323 removal efficiencies were $54.5 \pm 2.4\%$, $72.8 \pm 2.7\%$, $62.2 \pm 2.9\%$ and $63.6 \pm 1.8\%$, 324 respectively. The La-FA material exhibited noticeably higher PO4³⁻-P removal ability 325 with a La/P molar ratio of 1:1 compared with that a La/P molar ratio of 0.5:1, which 326

might suggest that this La/P molar ratio equalled the best theoretical value. Increasing 327 the La/P to 1.5:1 and further to 2:1 did not produce significant differences in the PO_4^{3-} 328 329 -P removal abilities, which might have been caused by saturation of adsorption sites in the material. It should be noted that the current experiment was conducted in aqueous 330 331 solution without the presence of sediment. Taking into consideration P liberated from sediments, higher dosage of La-modified materials might be applied in lake restoration 332 geo-engineering (Huang & Zhang, 2010). Nevertheless, the removal efficiency of TDP 333 by La-FA increased with increasing La/P molar ratio. In detail, the removal rate of TDP 334 335 was determined to be only $10.0 \pm 2.4\%$ with La/P molar ratio 0.5:1, but $63.2 \pm 1.8\%$ when the La/P molar ratio increased to 3:1 (Fig. 4A). In this study, La-FA exhibited 336 better selectivity to PO₄³⁻-P than to TDP, possibly owing to presence of many other P 337 338 species (e. g. hexakisphosphate) in the latter (Wan et al., 2016).

Previous studies have demonstrated that some La-modified materials (e. g. La-339 modified bentonite) could lead to adverse effects on the concentrations of nitrogen-340 containing compounds in water (Reitzel et al., 2013). The nutrients, including NH₄⁺-N, 341 NO₃⁻N, and NO₂⁻N could attributed to the soluble fraction in the bentonite-based 342 material and to the nitrification process, as occurs in anaerobic sediments (Van 343 Oosterhout and Lürling, 2013; Gibbs et al., 2011). Such consequences might pose a risk 344 to the surface waters, as N is also one of the key causes of eutrophication (Wang et al., 345 2016a; Zhang et al., 2018). In order to investigate the effect of La-FA material to 346 nitrogen in natural water system, we also determined the concentrations of NH₄⁺-N, 347 NO₃⁻N and TDN in water under different La-FA dosage regimes, which indicated that 348

La-FA had little effect on the nitrogen concentrations in water (Fig. 4B). With increase in La/P molar ratio, TDN content of the solution did not change significantly, compared with the initial concentration of 2.02 mg N L⁻¹ prior to adsorption (Table 2). Concentrations of NH_4^+ -N and NO_3^- -N in the lake water was not noticeably affected by the addition of La-FA.

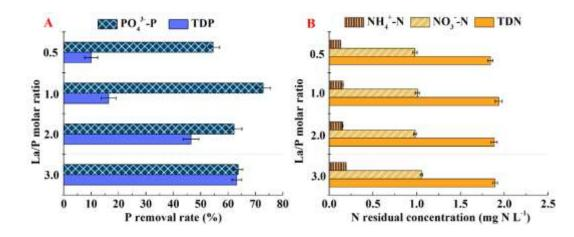


Fig. 4. (a) Removal rates of $PO_4^{3-}P$ and TDP by La-FA. (b) Residual concentrations of NH_4^+ -N, NO_3^- -N and TDN after using La-FA.

357 **3.4 Environmental implications**

354

Laboratory experiments on La-FA have provided the theoretical basis and a technical 358 reference for its further application in a natural aquatic environment. The key purpose 359 of lake geological engineering is to control a eutrophication problem quickly and 360 361 effectively (Reitzel et al., 2013). The maximum amount of P adsorbed by La-FA (10.8 mg P g⁻¹, Fig. 4) was similar to that obtained by use of the commercially available 362 material *Phoslock*[®] (10.6 mg P g⁻¹) (Haghseresht et al., 2009). However, as a material 363 for the recapture of P for eutrophication control, the stability of the La-FA adsorbent 364 should be considered when applied into natural waters. Here, La-FA showed great 365

ability to combine with P, exhibiting a desorption rate of 0.81% without taking into 366 consideration possible interference by submerged macrophytes in shallow waters 367 368 (Zhang et al., 2018). To the best of our knowledge, there exist many ionic species in natural waters such as chloride, sulfate, calcium, magnesium, arsenic and nitrite (Shahat 369 370 et al., 2018; Awual, et al., 2019), which might act as potential antagonists for efficient P adsorption. It has been reported that some hydrophobic materials, such as anion 371 exchange fibres prefer lowly hydrated anions (H₂PO₄⁻) compared with highly hydrated 372 ones (H₂AsO₄⁻) with the same electronic charge (Awual et al., 2008). In this study, as 373 374 an effective P adsorption material, La-FA showed better selectivity and sensitivity to different P species for both synthetic and natural water systems (Fig. 4). However, the 375 effects of multiple different ions on efficiency of P removal by La-modified materials 376 377 should be further considered when applying these to natural waters. Based on the current results of this study, longer-term experiments in large-scale systems should be 378 further conducted in order to better investigate the selectivity to different ions and to 379 380 evaluate the full cost-benefit of feasibility of waste utilization.

This study suggested that the proposed La-based material could provide a suitable approach for the reuse of this type of industrial wastes. In addition to removal of P, La-FA could provide a sediment covering function, possibly improving the anaerobic environment of sediment and effectively slowing down the release of nutrients in sediment. Practically, it would be necessary to determine the optimum dosage and proportion of La-modified materials used for a project, according to the different sediment environments present. As a natural lake system is very complex, investigation into the specific effects of different dosages of La-modified materials on natural aquatic organisms such as *Daphnia magna* and fish should be carried out. According to the different water quality conditions and the types of aquatic organisms, the ecological security of the aquatic organisms should be evaluated.

392 **4. Conclusions**

In this study, we have developed a La-modified adsorbent using solid waste coal fly ash 393 (La-FA) as raw material and investigated its performance for removal of phosphorus 394 from both synthetic and natural waters. The adsorption equilibrium data followed well 395 the Langmuir model with maximum adsorption capacity 10.8 mg P g⁻¹ of La-FA, some 396 6 times higher than that obtained from the original FA material. The pseudo-second-397 order kinetic model was identified as the best model to describe the adsorption process. 398 Both the measurement of ζ potentials and P K-edge XANES spectra indicated that P 399 was probably bonded onto the La-FA by surface adsorption. The La-FA showed the 400 highest PO₄³⁻-P removal ability at a La/P molar ratio of 1:1. The application of La-FA 401 had negligible effects on the concentrations of TDN, NH4⁺-N and NO3⁻-N in water. With 402 these results, La-FA may be a potential material for the removal of P from polluted 403 natural waters for the mitigation of eutrophication. 404

405 **Declaration of competing interest**

406 The authors declare no conflicts of interest in this research.

407 Acknowledgements

408 This work was supported by National Key R&D Program of China (2017YFA0207204,

409	2018YFD0800305), National Natural Science Foundation of China (21377003), the
410	Major Science and Technology Program for Water Pollution Control and Treatment
411	(2018ZX07110004) and Joint Research Project for the Yangtze River Conservation
412	(Phase I, 2019-LHYJ-01).
413	Reference
414	Al-Mallahi, J., Sürmeli, R., Alli, B. 2020. Recovery of phosphorus from liquid digestate
415	using waste magnesite dust. J. Clean. Prod., 272, 122616.
416	Asaoka, S., Kawakami, K., Saito, H., Ichinari, T., Oikawa, T. 2020. Adsorption of
417	phosphate onto lanthanum-doped coal fly ash-Blast furnace cement composite.
418	J. Hazard. Mater., 406(2), 124780.
419	Awual, M. R., Asiri, A. M., Rahman, M. M., Alharthi, N. H. 2019. Assessment of
420	enhanced nitrite removal and monitoring using ligand modified stable conjugate
421	materials. Chem. Eng. J., 363, 64-72.
422	Awual, M.R., El-Safty, S.A., Jyo, A. 2011a. Removal of trace arsenic (V) and phosphate
423	from water by a highly selective ligand exchange adsorbent. J. Environ. Sci., 23,
424	1947-1954.
425	Awual, M.R., Jyo, A. 2011b. Assessing of phosphorus removal by polymeric anion
426	exchangers. Desalination, 281(1), 111-117.
427	Awual, M.R., Jyo, A., Ihara, T., Seko, N., Tamada, M., Him, K.T. 2011c. Enhanced trace
428	phosphate removal from water by zirconium (IV) loaded fibrous adsorbent. Water
429	<i>Res.</i> , 45 (15), 4592-4600.
430	Awual, M. R., Urata, S., Jyo, A., Tamada, M., & Katakai, A. 2008. Arsenate removal

24

from water by a weak-base anion exchange fibrous adsorbent. *Water Res.*, 42(3),
689-696.

- Barca, C., Gérente, C., Meyer, D., Chazarenc, F., Andres, Y. 2012. Phosphate removal
 from synthetic and real wastewater using steel slags produced in Europe. *Water Res.*, 46(7), 2376-2384.
- Biswas, B.K., Inoue, K., Ghimire, K.N., Harada, H., Ohto, K., H., K. 2008. Removal
 and recovery of phosphorus from water by means of adsorption onto orange
 waste gel loaded with zirconium. *Bioresource Technol.*, **99**, 8685-8690.
- Blissett, R.S., Rowson, N.A. 2012. A review of the multi-component utilisation of coal
 fly ash. *Fuel*, **97**, 1-23.
- Bowden, L.I., Jarvis, A.P., Younger, P.L., Johnson, K.L. 2009. Phosphorus removal
 from waste waters using basic oxygen steel slag. *Environ. Sci. Technol.*, 43(7),
 2476-2481.
- 444 Conley, D.J., Paerl, H.W., Howarth, R.W., Boesch, D.F., Seitzinger, S.P., Havens, K.E.,
- Lancelot, C., Likens, G.E. 2009. Controlling eutrophication: nitrogen and
 phosphorus. *Science*, **323**, 1014-1015.
- Cy, A., Lpv, B. 2019. Wasted salted duck eggshells as an alternative adsorbent for
 phosphorus removal. *J. Environ. Chem. Eng.*, 7(6), 103443.
- Dithmer, L., Nielsen, U.G., Lundberg, D., Reitzel, K. 2016. Influence of dissolved
 organic carbon on the efficiency of P sequestration by a lanthanum modified
 clay. *Water Res.*, 97(Jun.15), 39-46.
- 452 Emmanuelawati, I., Yang, J., Zhang, J., Zhang, H.W., Zhou, L., Yu, C.Z. 2013. Low-

453	cost and large-scale synthesis of functional porous materials for phosphate
454	removal with high performance. Nanoscale, 5(13), 6173-6180.
455	Fernandez, F.J., Villase, J., Rodriguez, L. 2007. Effect of the internal recycles on the
456	phosphorus removal efficiency of a WWTP. Eng. Chem. Res., 46, 7300-7307.
457	Filatova, L.N., Shelyakina, M.A., Plachinda, A.S., Makarov, E.F. 1976. Dimerisation
458	of iron (III) in aqueous solution in the presence of phosphate ions. Russ. J. Inorg.
459	<i>Chem.</i> 21 , 1494-1497.
460	Gibbs, M., M., Hickey, C., W., Özkundakci, D. 2011. Sustainability assessment and
461	comparison of efficacy of four P-inactivation agents for managing internal
462	phosphorus loads in lakes: sediment incubations. Hydrobiologia, 658, 253-275.
463	Goscianska, J., Ptaszkowska-Koniarz, M., Frankowski, M., Franus, M., Panek, R.,
464	Franus, W. 2017. Removal of phosphate from water by lanthanum-modified
465	zeolites obtained from fly ash. J. Colloid Interf. Sci., 513, 72-81.
466	Haghseresht, F., Wang, S., Do, D.D. 2009. A novel lanthanum-modified bentonite,
467	Phoslock, for phosphate removal from wastewaters Appl. Clay Sci., 46(4), 369-
468	375.
469	Hermassi, M., Valderrama, C., Font, O., Moreno, N., Cortina, J.L. 2020. Phosphate
470	recovery from aqueous solution by K-zeolite synthesized from fly ash for
471	subsequent valorisation as slow release fertilizer. Sci. Total Environ., 731,
472	139002.
473	Hiemstra, T., Van Rimsdijk, W.H. 1996. A surface structural approach to ion adsorption:
474	The charge distribution (CD) model. J. Colloid Interface Sci., 179, 488-508.

26

475	Huang, X.L., Zhang, J.Z. 2010. Spatial variation in sediment-water exchange of
476	phosphorus in Florida Bay: AMP as a model organic compound. Environ. Sci.
477	Technol., 44 , 7790-7795.
478	Jano, P., Kopecká, A., Hejda, S. 2011. Utilization of waste humate product (iron humate)
479	for the phosphorus removal from waters. <i>Desalination</i> , 265 (1-3), 88-92.
480	Kang, S.K., Choo, K.H., Lim, K.H. 2003. Use of iron oxide particles as adsorbents to
481	enhance phosphorus removal from secondary wastewater effluent. Sep. Sci.
482	Technol., 38 , 3853-3874.
483	Kasprzyk, M., Czerwionka, K., Gajewska, M. 2021. Waste materials assessment for
484	phosphorus adsorption toward sustainable application in circular economy.
485	Resour: Conserv. Recy., 168, 105335.
486	Khare, N., Hesterberg, D., Martin, J. D. 2005. XANES investigation of phosphate
487	sorption in single and binary systems of iron and aluminum oxide minerals.
488	Environ. Sci. Technol. 39 (7), 2152-2160.

- Khare, N., Martin, J.D., Hesterberg, D. 2007. Phosphate bonding configuration on
 ferrihydrite based on molecular orbital calculations and XANES fingerprinting. *Geochim. Cosmochim. Ac.*, 71(18), 4405-4415.
- Kumar, P.S., Korving, L., Loosdrecht, M., Witkamp, G.J. 2019. Adsorption as a
 technology to achieve ultra-low concentrations of phosphate: Research gaps and
 economic analysis. *Water Research X*, 4, 100029.
- Lee, C.W., Kwon, H.B., Jeon, H.P., Koopman, B. 2009. A new recycling material for
 removing phosphorus from water. *J. Clean. Prod.*, 17, 683-687.

497	Li, Y.Z., Liu, C.J., Luan, Z.K., Peng, X.J., Zhu, C.L., Chen, Z.Y., Zhang, Z.G., Fan, J.H.,
498	Jia, Z.P. 2006. Phosphate removal from aqueous solutions using raw and activated
499	red mud and fly ash. J. Hazard. Mater., 137(1), 374-383.
500	Liu, D., Zhu, H., Wu, K., Wang, F., Liao, Q. 2020. Understanding the effect of particle
501	size of waste concrete powder on phosphorus removal efficiency. Constr. Build.
502	Mater., 236, 117526.
503	Nakarmi, A., Viswanathan, T., Bourdo, S.E., Watanabe, F., Moreira, R. 2020. Removal
504	and recovery of phosphorus from contaminated water using novel, reusable,
505	renewable resource-based Aluminum/Cerium oxide nanocomposite. Water Air
506	<i>Soil Poll.</i> , 231 , 559.

- Pan, G., Lyu, T., Mortimer, R. 2018. Comment: closing phosphorus cycle from natural 507 waters: re-capturing phosphorus through an integrated water-energy-food 508 strategy. J. Environ. Sci., 65, 375-376. 509
- Pan, G., Miao, X.J., Bi, L., Zhang, H.G., Wang, L., Wang, L.J., Wang, Z.B., Chen, J., 510
- Ali, J., Pan., M.M., Zhang, J., Yue, B., Lyu, T. 2019. Modified local soil (MLS) 511
- technology for harmful algal bloom control, sediment remediation, and ecological 512 restoration. *Water*, **11**(6):1123. 513
- Pan, M., Tao, L., Zhang, M., Zhang, H., Pan, G. 2020. Synergistic Recapturing of 514 External and Internal Phosphorus for In Situ Eutrophication Mitigation. Water, 515 **12**(1), 2. 516
- Ravel, B., Newville, M. 2005. ATHENA, ARTEMIS, HEPHAESTUS: data analysis for 517 X-ray absorption spectroscopy using IFEFFIT. J. Synchrotron Radiat., 12, 537-518

519

541.

- 520 Reitzel, K., Lotter, S., Dubke, M., Egemose, S., Jensen, H.S., Andersen, F.Ø. 2013.
- 521 Effects of Phoslock treatment and chironomids on the exchange of nutrients 522 between sediment and water. *Hydrobiologia*, **703**(1), 189-202.
- 523 Shahat, A., Hassan, M.A., El-Shahat, M.F., Shahawy, O.E., Awual, M. R. 2018. Visual
- nickel (II) ions treatment in petroleum samples using a mesoporous composite
 adsorbent. *Chem. Eng. J.*, **334**, 957-967.
- Shin, E.W., Karthikeyan, K.G., Tshabalala, M.A. 2005. Orthophosphate sorption onto
 lanthanum-treated lignocellulosic sorbents. *Environ. Sci. Technol.*, **39**(16),
- 5286273-6279.
- Shuai Gu, Bitian Fu, Ji-Whan Ahn, Fang, B.Z. 2021. Mechanism for phosphorus
 removal from wastewater with fly ash of municipal solid waste incineration,
 Seoul, Korea. J. Clean. Prod., 280, 124430.
- Smith, V.H., Tilman, G.D., Nekola, J.C. 1999. Eutrophication: impacts of excess
 nutrient inputs on freshwater, marine, and terrestrial ecosystems. *Environ*. *Pollut.*, 100, 179-196.
- Torit, J., Phihusut, D. 2019. Phosphorus removal from wastewater using eggshell ash. *Environ. Sci. Pollut. Res.*, 26, 34101-34109.
- Van, Oosterhout, F., Lürling, M. 2013. The effect of phosphorus binding clay
 (Phoslock[®]) in mitigating cyanobacterial nuisance: a laboratory study on the effects
 on water quality variables and plankton. *Hydrobiologia*, **710**, 265-277.
- 540 Vassilev, S.V., Vassileva, C.G. 2005. Methods for characterization of composition of fly

- ashes from coal-fired power stations: a critical overview. *Energy Fuels*, 19(3),
 1084-1098.
- Wan, B., Yan, Y., Fan, L., Tan, W., He, J., Feng, X. 2016. Surface speciation of myoinositol hexakisphosphate adsorbed on TiO₂ nanoparticles and its impact on
 their colloidal stability in aqueous suspension: A comparative study with
 orthophosphate. *Sci. Total Environ.*, **544**(feb.15), 134-142.
- Wang, L.J., Pan, G., Shi, W.Q., Wang, Z.B., Zhang, H.G. 2016a. Manipulating nutrient
 limitation using modified local soils: a case study at Lake Taihu (China). *Water Res.*, 101, 25-35.
- Wang, Z., Dong, J., Liu, L., Zhu, G., Liu, C. 2013. Screening of phosphate-removing
 substrates for use in constructed wetlands treating swine wastewater. *Ecol. Eng.*,
 552 54, 57-65.
- Wang, Z., Fan, Y., Li, Y.W., Qu, F.R., Wu, D.Y., Nan, K.H. 2016b. Synthesis of
 zeolite/hydrous lanthanum oxide composite from coal fly ash for efficient
 phosphate removal from lake water. *Micropor. Mesopor. Mat.*, 222 226-234.
- White, S.A., Strosnider, W., Chase, M., Schlautman, M.A. 2021. Removal and reuse of
 phosphorus from plant nursery irrigation return water with reclaimed iron
 oxides. *Ecol. Eng.*, 160(1), 106153.
- Xiong, J., Qin, Y., Islam, E., Yue, M., Wang, W. 2011. Phosphate removal from solution
 using powdered freshwater mussel shells. *Desalination*, 276, 317-321.
- Xiong, W.H., Peng, J. 2008. Development and characterization of ferrihydrite-modified
 diatomite as a phosphorus adsorbent. *Water Res.*, 42, 4869-4877.

30

563	Xu, R., Tao, L., Zhang, M., Cooper, M., Pan, G. 2020. Molecular-level investigations
564	of effective biogenic phosphorus adsorption by a lanthanum/aluminum-
565	hydroxide composite. Sci. Total Environ., 725, 138424.

- Xu, R., Zhang, M.Y., Mortimer, R., Pan, G. 2017. Enhanced phosphorus locking by
- novel lanthanum/aluminum-hydroxide composite: implications for
 eutrophication control. *Environ. Sci. Technol.*, **51**, 3418-3425.
- Yang, J., Yuan, P., Chen, H.Y., Zou, J., Yuan, Z.G., Yu, C.Z. 2012. Rationally designed
 functional macroporous materials as new adsorbents for efficient phosphorus
 removal. *J. Mater. Chem.*, 22(19), 9983-9990.
- 572 Yang, J., Zhou, L., Zhao, L.Z., Zhang, H.W., Yin, J., Wei, G.F., Qian, K., Wang, Y.H.,
- 573 Yu, C.Z. 2011. A designed nanoporous material for phosphate removal with high 574 efficiency. *J. Mater. Chem.*, **21**(8), 2489-2494.
- 575 Yasseri, S., Epe, T.S. 2015. Analysis of the La:P ratio in lake sediments-Vertical and
- 576 spatial distribution assessed by a multiple-core survey. *Water Res.*, **97**, 96-100.
- 577 Zamparas, M., Kyriakopoulos, G.L., Drosos, M., Kapsalis, V.C., Kalavrouziotis, I.K.
- 578 2020. Novel composite materials for lake restoration: A new approach 579 impacting on ecology and circular economy. *Sustainability*, **12**(8), 3397.
- Zhang, H.G., Shang, Y.Y., Lyu, T., Chen, J., Pan, G. 2018. Switching harmful algal
 blooms to submerged macrophytes in shallow waters using geo-engineering
 methods: evidence from a ¹⁵N tracing study. *Environ. Sci. Technol.*, **52**, 1177811785.
- Zhang, Y., Pan, B., Chao, S., Xiang, G. 2016. Enhanced phosphate removal by

585 nanosized hydrated La(III) oxide confined in cross-linked polystyrene networks.

Environ. Sci. Technol., **50**(3), 1447.